Borderland Communications, LLC

Regulations, Rates and Charges Applying to Interstate Access Services Furnished by Borderland Communications, LLC In and Around the State of Wisconsin.

All material contained herein is new.

Access Services are provided by means of wire, fiber optics, radio or any other suitable technology or a combination thereof.

CHECK SHEET

Title Pages of this tariff are effective as of the date shown. Original and revised pages as named below contain all changes from the original tariff that are in effect on the date hereof.

Page	Number of Revision Except as Indicated
Title 1 1.1 1.2 1.3 1.4 1.5 1.6 2 3 4 5 6 6.1 7 8 9 10 11 12 13 14 15 16 17 18 19 20 21 22 23 24 25	Original lst Original
	0

Page	Number of Revision Except as Indicated	Page	Number of Revision Except as Indicated
1-1	Original	2-34	Original
2-1	Original	2-35	Original
2-2	Original	2-36	Original
2-3	Original	2-36.1	Original
2-4	Original	2-37	Original
2-5	Original	2-38	Original
2-6	Original	2-39	Original
2-7	Original	2-40	Original
2-8	Original	2-41	Original
2-9	Original	2-42	Original
2-10	Original	2-43	Original
2-11	Original	2-44	Original
2-12	Original	2-45	Original
2-13	Original	2-46	Original
2-14	Original	2-47	Original
2-15	Original	2-48	Original
2-16	Original	2-49	Original
2-17	Original	2-50	Original
2-18	Original	2-51	Original
2-18.1	Original	2-52	Original
2-19	Original	2-52.1	Original
2-20	Original	2-53	Original
2-21	Original	2-54	Original
2-22	Original	2-55	Original
2-23	Original	2-56	Original
2-24	Original	2-57	Original
2-25	Original	2-58	Original
2-26	Original	2-59	Original
2-27	Original	2-60	Original
2-28	Original	2-61	Original
2-29	Original	2-62	Original
2-30	Original	2-62.1	Original
2-31	Original	2-63	Original
2-32	Original	2-64	Original
2-33	Original	2-65	Original
2-33.1	Original	2-65.1	Original

	Number of		Number of		Number of
	Revision		Revision		Revision
	Except as		Except as		Except as
Page	Indicated	Page	Indicated	Page	Indicated
2-66	Original	3-23	Original	5-24	Original
2-67	Original	3-24	Original	6-1	Original
2-68	Original	3-25	Original	6-2	Original
2-69	Original	4-1	Original	6-3	Original
2-69.1	Original	4-2	Original	6-4	Original
2-70	Original	4-3	Original	6-5	Original
2-70.1	Original	4-4	Original	6-6	Original
2-70.2	Original	4-5	Original	6-7	Original
2-71	Original	4-6	Original	6-7.1	Original
2-72	Original	4-7	Original	6-7.2	Original
2-73	Original	4-8	Original	6-8	Original
2-74	Original	5-1	Original	6-8.1	Original
2-75	Original	5-2	Original	6-8.2	Original
2-75.1	Original	5-3	Original	6-8.3	Original
2-76	Original	5-4	Original	6-8.4	Original
2-77	Original	5-5	Original	6-8.5	Original
2-77.1	Original	5-5.1	Original	6-9	Original
2-78	Original	5-6	Original	6-9.1	Original
2-78.1	Original	5-7	Original	6-10	Original
2-79	Original	5-8	Original	6-11	Original
2-80	Original	5-9	Original	6-11.1	Original
3-1	Original	5-9.1	Original	6-12	Original
3-2	Original	5-10	Original	6-13	Original
3-3	Original	5-10.1	Original	6-14	Original
3-4	Original	5-10.2	Original	6-15	Original
3-5	Original	5-10.3	Original	6-15.1	Original
3-6	Original	5-11	Original	6-16	Original
3-7	Original	5-12	Original	6-17	Original
3-8	Original	5-12.1	Original	6-18	Original
3-9	Original	5-12.2	Original	6-18.1	Original
3-10	Original	5-13	Original	6-18.2	Original
3-11	Original	5-14	Original	6-19	Original
3-12	Original	5-15	Original	6-20	Original
3-13	Original	5-16	Original	6-21	Original
3-14	Original	5-17	Original	6-22	Original
3-15	Original	5-17.1	Original	6-23	Original
3-16	Original	5-17.1.1	Original	6-24	Original
3-17	Original	5-17.2	Original	6-25	Original
3-18	Original	5-18	Original	6-26	Original
3-19	Original	5-19	Original	6-27	Original
3-20	Original	5-20	Original		
3-21	Original	5-21 5-22	Original		
3-22	Original	5-22 5-23	Original		
		5-25	Original		

Page	Number of Revision Except as Indicated	Page	Number of Revision Except as Indicated	Page	Number of Revision Except as Indicated
6-28	Original	6-62.1	Original	6-99	Original
6-28.1	Original	6-63	Original	6-100	Original
6-29	Original	6-64	Original	6-101	Original
6-30	Original	6-65	Original	6-101.1	Original
6-30.1	Original	6-66	Original	6-102	Original
6-30.1.1	Original	6-67	Original	6-103	Original
6-31	Original	6-68	Original	6-103.1	Original
6-32	Original	6-69	Original	6-104	Original
6-32.1	Original	6-70	Original	6-105	Original
6-32.2	Original	6-71	Original	6-106	Original
6-33	Original	6-72	Original	6-107	Original
6-34	Original	6-72.1	Original	6-108	Original
6-35	Original	6-73	Original	6-109	Original
6-36	Original	6-73.1	Original	6-110	Original
6-37	Original	6-74	Original	6-111	Original
6-38	Original	6-75	Original	6-111.1	Original
6-39	Original	6-76	Original	6-112	Original
6-40	Original	6-77	Original	6-113	Original
6-41	Original	6-78	Original	6-114	Original
6-42	Original	6-79	Original	6-115	Original
6-43	Original	6-80	Original	6-116	Original
6-44	Original	6-80.1	Original	6-117	Original
6-45	Original	6-81	Original	6-117.1	Original
6-46	Original	6-82	Original	6-117.2	Original
6-47	Original	6-83	Original	6-117.3	Original
6-48	Original	6-84	Original	6-117.4	Original
6-49	Original	6-85	Original	6-117.5	Original
6-50	Original	6-86	Original	6-118	Original
6-51	Original	6-87	Original	6-119	Original
6-51.1	Original	6-88	Original	6-120	Original
6-51.2	Original	6-89	Original	6-121	Original
6-52	Original	6-90	Original	6-122	Original
6-53	Original	6-91	Original	6-123	Original
6-54	Original	6-92	Original	6-124	Original
6-55	Original	6-92.1	Original	6-124.1	Original
6-56	Original	6-93	Original	6-125	Original
6-57	Original	6-94	Original	7-1	Original
6-58	Original	6-95	Original	7-2	Original
6-59	Original	6-96	Original	7-3	Original
6-60	Original	6-96.1	Original	7-4	Original
6-61	Original	6-97	Original	7-5	Original
6-62	Original	6-98	Original	7-6	Original
				7-6.1	Original
				7-7	Original

CHECK SHEET (Cont'd)

	Number of Revision		Number of Revision		Number of Revision
Page	Except as Indicated	Page	Except as Indicated	Page	Except as Indicated
7-8	Original	7-44	Original	9-8	Original
7-9	Original	7-45	Original	9-9	Original
7-10	Original	7-46	Original	9-10	Original
7-10.1	Original	7-46.1	Original	9-11	Original
7-10.2	Original	7-47	Original	9-12	Original
7-11	Original	7-48	Original	9-13	Original
7-12	Original	7-49	Original	9-14	Original
7-13	Original	7-50	Original	9-15	Original
7-13.1	Original	7-51	Original	9-16	Original
7-14	Original	7-51.1	Original	9-17	Original
7-14.1	Original	7-51.2	Original	10-1	Original
7-15	Original	7-52	Original	10-2	Original
7-16	Original	7-52.1	Original	10-3	Original
7-17	Original	7-53	Original	10-4	Original
7-18	Original	7-54	Original	10-5	Original
7-19	Original	7-54.1	Original	10-6	Original
7-20 7-21	Original	7-54.2	Original	10-7	Original
7-22	Original	7-54.3 7-55	Original	10-8 11-1	Original
7-23	Original Original	8-1	Original Original	11-1	Original Original
7-24	Original	8-2	Original	12-1	Original
7-25	Original	8-2.1	Original	12-2	Original
7-26	Original	8-3	Original	13-1	Original
7-26.1	Original	8-3.1	Original	13-2	Original
7-26.2	Original	8-4	Original	13-3	Original
7-27	Original	8-5	Original	13-4	Original
7-27.1	Original	8-6	Original	13-5	Original
7-27.1.1	Original	8-6.1	Original	13-6	Original
7-27.2	Original	8-6.1.1	Original	13-7	Original
7-27.3	Original	8-6.1.2	Original	13-8	Original
7-27.4	Original	8-6.1.3	Original	13-9	Original
7-27.5	Original	8-7	Original	13-10	Original
7-27.6	Original	8-7.1	Original	13-10.1	Original
7-27.7	Original	8-8	Original	13-11	Original
7-27.8	Original	8-8.1	Original	13-12	Original
7-27.9	Original	8-9	Original	13-13	Original
7-27.10	Original	8-10	Original	13-14	Original
7-27.11	Original	8-11	Original	13-15	Original
7-27.12	Original	8-12	Original	13-16	Original
7-28	Original	8-12.1	Original	13-17	Original
7-29	Original	8-12.2	Original	13-18	Original
7-30	Original	8-12.3	Original	13-19	Original
7-31	Original	8-13	Original	13-20	Original
7-32 7-32.1	Original	8-13.1 8-14	Original	13-21 13-22	Original Original
7-33	Original Original	8-15	Original Original	13-23	Original
7-34	Original	8-16	Original	13-24	Original
7-35	Original	8-17	Original	13-25	Original
7-36	Original	9-1	Original	14-1	Original
7-37	Original	9-2	Original	15-1	Original
7-38	Original	9-3	Original	15-2	Original
7-39	Original	9-4	Original	15-3	Original
7-40	Original	9-5	Original	15-4	Original
7-41	Original	9-6	Original	-	
7-42	Original	9-6.1	Original		
7-43	Original	9-7	Original		
Tesued · Ma			-	Effective. M	av 24 2002

Issued: May 23, 2002

Effective: May 24, 2002

Page	Number of Revision Except as Indicated	Page	Number of Revision Except as Indicated
15-5 15-6 15-7 15-8 15-9 15-10 15-11 15-12 15-13 15-14 15-15 15-16 15-17 15-18 15-19 15-20 15-21 15-22 15-23 15-24 15-25 15-26 15-27 15-28 15-29 15-30 15-31 15-32 15-35 15-35 15-36 15-37 15-38 15-39 15-39 15-39 15-40 15-41 15-42	Original Original	15-43 15-44 15-45 15-46 15-47 15-48 15-50 15-51 15-52 15-52 15-53 15-54 15-55 15-56 15-57 16-1 16-2 16-2.1 16-3.1 16-3.1 16-4 16-5.2 16-5.1 16-5.2 16-6 16-7.1 16-8 16-9 16-10 16-12 16-13 16-14 16-15	Original Original

Page	Number of Revision Except as Indicated	Page	Number of Revision Except as Indicated
17-1 17-2 17-3 17-4 17-5 17-6 17-7 17-8 17-9 17-10.1 17-10.2 17-10.2.1 17-10.3 17-11.1 17-12 17-13 17-14 17-15 17-16 17-17 17-18 17-19 17-20 17-21 17-22 17-23 17-24 17-25 17-26 17-27 17-28 17-29	Original Original Ist Original Original Original Original Original Original Original Ist Ist Ist Ist Original	17-29.1 17-29.3 17-29.3.1 17-29.4 17-29.4.1 17-29.5.1 17-29.5.1 17-29.5.2 17-29.6 17-29.7 17-29.8 17-29.9 17-30 17-31 17-32 17-33 17-34 17-35 17-37.1 17-37.1 17-37.2 17-38 17-39 17-42.1 17-42.1.1 17-42.1.3 17-42.2	Original Original

TABLE OF CONTENTS

		TABLE OF CONTENTS	Page No.
PAGE			Title
SHEE	<u>r</u>		1
OF C	ONTENTS		2
RRING	CARRIERS		22
CTING	CARRIERS		22
PART	ICIPATING	CARRIERS	22
NATIO	N OF SYMBO	DLS	23
NATIO	N OF ABBRI	EVIATIONS	24
APPLI	CATION OF	TARIFF	1-1
GENER	AL REGULA	TIONS	2-1
2.1	Undertak	ing of the Telephone Company	2-1
	2.1.3 2.1.4 2.1.5 2.1.6 2.1.7 2.1.8 2.1.9 2.1.10	Liability Provision of Services Facility Terminations Service Maintenance Changes and Substitutions Refusal and Discontinuance of Service Notification of Service-Affecting Activities Coordination with Respect to Network Contingencies	2-1 2-1 2-3 2-7 2-7 2-7 2-8 2-9 2-12 2-12 2-12
	SHEE OF CO RRING CTING PART NATIO NATIO APPLI GENER	<u>SHEET</u> OF CONTENTS RRING CARRIERS CTING CARRIERS PARTICIPATING NATION OF SYMBO NATION OF ABBRH APPLICATION OF GENERAL REGULA 2.1 Undertak 2.1.1 2.1.2 2.1.3 2.1.4 2.1.5 2.1.6 2.1.7 2.1.8 2.1.9 2.1.10	PAGE SHEET OF CONTENTS RRING CARRIERS CTING CARRIERS CTING CARRIERS PARTICIPATING CARRIERS NATION OF SYMBOLS NATION OF ABBREVIATIONS APPLICATION OF TARIFF GENERAL REGULATIONS 2.1 Undertaking of the Telephone Company 2.1.1 Scope 2.1.2 Limitations 2.1.3 Liability 2.1.4 Provision of Services 2.1.5 Facility Terminations 2.1.6 Service Maintenance 2.1.7 Changes and Substitutions 2.1.8 Refusal and Discontinuance of Service 2.1.9 Notification of Service-Affecting Activities 2.1.10 Coordination with Respect to Network Contingencies

2. GENERAL REGULATIONS (Cont'd)

Originar

ACCESS SERVICE

TABLE OF CONTENTS (Cont'd)

Page No.

2.2	Use		2-13
	2.2.1	Interference or Impairment	2-13
	2.2.2	Unlawful and Abusive Use	2-13
2.3	<u>Obligati</u>	lons of the Customer	2-14
	2.3.1	Damages	2-14
	2.3.2	Ownership of Facilities and Theft	2-14
	2.3.3	Equipment Space and Power	2-15
	2.3.4	Availability for Testing	2-15
	2.3.5	Limitation of Use of Metallic Facilities	2-15
	2.3.6	Balance	2-16
	2.3.7	Design of Customer Services	2-16
	2.3.8	References to the Telephone Company	2-16
	2.3.9	Claims and Demands for Damages	2-17
	2.3.10	Coordination with Respect to Network	
		Contingencies	2-18
	2.3.11	Jurisdictional Report and Certification	
		Requirements	2-18
	2.3.12	Determination of Interstate Charges for	
		Mixed Interstate and Intrastate Access	
		Service	2-25
2.4	Payment	Arrangements and Credit Allowances	2-26
	2.4.1	Payment of Rates, Charges and Deposits	2-26
	2.4.2	Minimum Periods	2-33
	2.4.3	Cancellation of an Order for Service	2-34
	2.4.4	Credit Allowance for Service Interruptions	2-34
	2.4.5	Re-establishment of Service Following Fire,	2 0 1
	2.1.0	Flood or Other Occurrence	2-41
	2.4.6	Title or Ownership Rights	2-42
	2.4.7	Access Services Provided By More Than One	2 12
	- • · • <i>'</i>	Telephone Company	2-42
2.5	Connecti	lons	2-60

TABLE OF CONTENTS (Cont'd)

Page No.

2. GENERAL REGULATIONS (Cont'd)

TABLE OF CONTENTS (Cont'd)

Page No.

2. GENERAL REGULATIONS (Cont'd)

2.6 Definitions (Cont'd)

Echo Control 2-67 2-67 Echo Path Loss 2-67 Echo Return Loss Effective 2-wire 2-68 Effective 4-wire 2-68 End Office 2-68 End User 2-68 Enhanced Service 2-69 Entrance Facility 2-69 Entry Switch 2-69 Envelope Delay Distortion 2-69 Equal Level Echo Path Loss 2-69 Exchange 2-69.1 Exit Message 2-69.1 Expected Measured Loss 2-70 Extended Area Service 2-70 Extended PVC 2-70 First Point of Switching 2-70 Frame 2-70 2-70 Frame Relay Access Connection Frame Relay Access Service 2-70.1 Frame Relay End User Port 2-70.1 2-70.1 Frame Relay Inter-network Connection 2-70.1 Frame Relay Inter-network Customer Port Frequency Shift 2-70.1 2-70.2 Grandfathered 2-70.2 Host Central Office 2-70.2 Hub Immediately Available Funds 2-71 Impedance Balance 2-71 Impulse Noise 2-71 2-71 Individual Case Basis Initial Address Message 2-71 Inserted Connection Loss 2-71 Installation and Repair Technician 2-72 Interexchange Carrier (IC) or Interexchange Common 2-72 Carrier 2-72 Intermediate Hub 2-72 Intermodulation Distortion Interstate Communications 2-72 Intrastate Communications 2-72 Legal Holiday 2-73 Line Side Connection 2-73 Local Access and Transport Area (LATA) 2-73 2-73 Local Area Network Loss Deviation 2-73

TABLE OF CONTENTS (Cont'd)

Page No.

2. GENERAL REGULATIONS (Cont'd)

2.6 Definitions (Cont'd)

2-73 Major Fraction Thereof 2-73 Message Milliwatt (102 Type) Test Line 2-74 Network Control Signaling 2-74 Nonsynchronous Test Line 2-74 North American Numbering Plan 2-74 Off-hook 2-74 On-hook 2-75 Open Circuit Test Line 2-75 Optical Carrier Channel 2-75 2-75 Optical Carrier Rate 2-75 Optical Line Termination (OLT) 2-75 Originating Direction 2-75 Pay Telephone Payphone Service Provider 2-76 Permanent Virtual Connection 2-76 Phase Jitter 2-76 Point of Termination 2-76 Premises 2-76 Release Message 2-76 Remote Switching Modules/Systems 2-76 Return Loss 2-76 Registered Equipment 2-77 2-77 Service Access Code 2-77 Service Switching Point Serving Wire Center 2-77 2-77 Seven Digit Manual Test Line Shortage of Facilities or Equipment 2-77 Short Circuit Test Line 2-77.1 Signal-To-C-Notched Noise Ratio 2-77.1 Signaling Point 2-77.1 Signaling Point of Interface 2-77.1 Signaling Return Loss 2-77.1 Signaling System 7 2-77.1 Signaling Transfer Point 2-77.1 2-77.1 Signaling Transfer Point Port Special Order 2-78 Standard PVC 2-78 2-78 Study Area Subtending End Office of an Access Tandem 2-78 Super Intermediate Hub 2-78 Synchronous Test Line 2-78 Synchronous Optical Network (SONET) 2-78 Synchronous Transport Signal (STS) 2-79

TABLE OF CONTENTS (Cont'd)

Page No.

2. GENERAL REGULATIONS (Cont'd)

2.6 Definitions (Cont'd)

Tandem Switched Transport	2-78
Terminating Direction	2-78.1
Terminus Hub	2-78.1
Throughput	2-78.1
Transmission Measuring (105 Type) Test Line/Responder	2-78.1
Transmission Path	2-79
Trunk	2-79
Trunk Group	2-79
Trunk Side Connection	2-79
Two-Wire to Four-Wire Conversion	2-79
V and H Coordinates Method	2-80
WATS Serving Office	2-80
Wire Center	2-80
Wireless Switching Center	2-80

			Page No.
CARR	IER COMMO	N LINE ACCESS SERVICE	3-1
3.1	General	Description 3-1	
3.2	<u>Limitat</u>	ions	3-2
	3.2.1 3.2.2 3.2.3	-	3-2 3-2 3-2
3.3	Underta	king of the Telephone Company	3-3
	3.3.1 3.3.2	Provision of Service Interstate and Intrastate Use	3-3 3-3
3.4	<u>Obligat</u>	ions of the Customer	3-3
	3.4.1 3.4.2		3-3 3-3
3.5		nation of Usage Subject to Carrier n Line Access Charges	3-4
	3.5.1 3.5.2		3-4
	3.5.3	By the Customer	3-4
	3.3.3	Local Exchange Access and the Enhanced Services Exemption	3-5

TABLE OF CONTENTS (Cont'd)

Page No.

3. CARRIER COMMON LINE ACCESS SERVICE (Cont'd)

3.6	Resold	Resold Services		
	3.6.1	Scope	3-5	
	3.6.2	Customer Obligations Concerning the		
		Resale of MTS and MTS-type Services	3-6	
	3.6.3	Resale Documentation Provided by		
		the Customer	3-7	
	3.6.4	Rate Regulations Concerning the Resale		
		of MTS and MTS-type Services	3-8	

3.8	Rate Regulations		
	3.8.1 3.8.2	Billing of Charges Measuring and Recording of Call Detail	3-20 3-20
	3.8.3	Unmeasured Feature Group A and B Usage	3-21
	3.8.4	Percent Interstate Use (PIU)	3-21
	3.8.5	Determination of Premium and Non-Premium	
		Charges	3-22

4.

ACCESS SERVICE

		Page No.
END	USER ACCESS SERVICE	4-1
4.1	General Description	4-1
4.2	Limitations	4-1
4.3	Undertaking of the Telephone Company	4-1
4.4	Obligations of Radio Common Carriers	4-2
4.5	Payment Arrangements and Credit Allowances	4-2
	 4.5.1 Minimum Period 4.5.2 Cancellation of Orders 4.5.3 Changes to Orders 4.5.4 Allowance for Interruptions 4.5.5 Temporary Suspension of Service 	4-2 4-2 4-2 4-2 4-2 4-2
4.6	Rate Regulations	4-3
	 4.6.1 Who Is Billed 4.6.2 Multiparty Service 4.6.3 Semi-Public Service 4.6.4 Business Services 4.6.5 Radio Common Carriers 4.6.6 Remote Call Forwarding 4.6.7 Residence Services 	4-3 4-3 4-3 4-3 4-6 4-6 4-7

				Page No.
5.	ACCES	S ORDERIN	G	5-1
	5.1	General		5-1
		5.1.1 5.1.2 5.1.3	Service Installation Expedited Orders Selection of Facilities for Access Orders	5-2 5-3 5-4
	5.2	Ordering	Requirements	5-5
		5.2.1 5.2.2 5.2.3 5.2.4	WATS or WATS-type Service Mixed Use Facilities - Switched and	5-5 5-10 5-11
		5.2.5 5.2.6	Special Access Miscellaneous Services Frame Relay Access Service	5-11 5-12 5-12.1
	5.3		rders for Services Provided by More Than One e Company	5-13
		5.3.1 5.3.2	Non Meet Point Billing Ordering Meet Point Billing Ordering	5-13 5-15
	5.4	Charges 2	Associated with Access Ordering	5-17
		5.4.1 5.4.2 5.4.3	Access Order Charge Miscellaneous Service Order Charge Access Order Change Charges	5-17 5-17.2 5-18
	5.5	Minimum	Periods and Cancellations	5-21
		5.5.1 5.5.2 5.5.3 5.5.4	1 5	5-21 5-21 5-22 5-24

TABLE OF CONTENTS (Cont'd)

			Page No.
SWIT	CHED ACCES	SS SERVICE	6-1
6.1	General		6-1
	6.1.1	Description and Provision of Switched Access Service Arrangements	6-2
	6.1.2		6-5
			6-5
			6-18.2
			6-18.2
6.2	Undertak	ing of the Telephone Company	6-19
	6.2.1	Network Management	6-19
	6.2.2	Transmission Specifications	6-20
	6.2.3	Provision of Service Performance Data	6-21
	6.2.4	Testing	6-21
	6.2.5	Determination of Number of Transmission	
		Paths	6-23
	6.2.6	Trunk Group Measurement Reports	6-24
6.3	Obligati	ons of the Customer	6-25
	6.3.1 6.3.2 6.3.3 6.3.4	Report Requirements Trunk Group Measurement Reports Supervisory Signaling Short Duration Mass Calling Requirements	6-25 6-26 6-26 6-26
	6.1	6.1 <u>General</u> 6.1.1 6.1.2 6.1.3 6.1.4 6.1.5 6.2 <u>Undertak</u> 6.2.1 6.2.2 6.2.3 6.2.4 6.2.5 6.2.6 6.3 <u>Obligati</u> 6.3.1 6.3.2 6.3.3	 6.1.1 Description and Provision of Switched Access Service Arrangements 6.1.2 Ordering Options and Conditions 6.1.3 Rate Categories 6.1.4 Special Facilities Routing 6.1.5 Design Layout Report 6.2 Undertaking of the Telephone Company 6.2.1 Network Management 6.2.2 Transmission Specifications 6.2.3 Provision of Service Performance Data 6.2.4 Testing 6.2.5 Determination of Number of Transmission Paths 6.2.6 Trunk Group Measurement Reports 6.3 Obligations of the Customer 6.3.1 Report Requirements 6.3.2 Trunk Group Measurement Reports

Issued: May 23, 2002

TABLE OF CONTENTS (Cont'd)

Page No.

6. <u>SWITCHED ACCESS SERVICE</u> (Cont'd)

Rate Regulations		
6.4.1	Description and Application of Rates	
	and Charges	6-27
6.4.2	Minimum Monthly Charge	6-45
6.4.3	Change of Switched Access Service	
	Arrangements	6-46
6.4.4	Moves	6-47
6.4.5	Local Information Delivery Services	6-47
6.4.6	Mileage Measurement	6-48
6.4.7	Mixed Use	6-52
6.4.8	Message Unit Credit for Feature Group A	6-52
6.4.9	Application of Rates for Feature Group A	
	Extension Service	6-53
Descrip	tion and Provision of Feature Group A (FGA)	6-54
6.5.1	Description	6-54
6.5.2		6-58
6.5.3	-	6-60
6.5.4		6-60
6.5.5	Testing Capabilities	6-63
Descrip	tion and Provision of Feature Group B (FGB)	6-64
6.6.1	Description	6-64
	-	6-68
		6-70
		6-70
6.6.5		6-73.1
	6.4.1 6.4.2 6.4.3 6.4.4 6.4.5 6.4.6 6.4.7 6.4.8 6.4.9 <u>Descrip</u> 6.5.1 6.5.2 6.5.3 6.5.4 6.5.5 <u>Descrip</u> 6.6.1 6.6.2 6.6.3 6.6.4	 6.4.1 Description and Application of Rates and Charges 6.4.2 Minimum Monthly Charge 6.4.3 Change of Switched Access Service Arrangements 6.4.4 Moves 6.4.5 Local Information Delivery Services 6.4.6 Mileage Measurement 6.4.7 Mixed Use 6.4.8 Message Unit Credit for Feature Group A 6.4.9 Application of Rates for Feature Group A Extension Service Description and Provision of Feature Group A (FGA) 6.5.1 Description 6.5.2 Optional Features Provided in Local Tariffs 6.5.5 Testing Capabilities Description and Provision of Feature Group B (FGB) 6.6.1 Description 6.6.2 Optional Features 6.6.3 Design and Traffic Routing 6.6.4 Measuring Access Minutes

TABLE OF CONTENTS (Cont'd)

Page No.

6. SWITCHED ACCESS SERVICE (Cont'd)

6.7	Descrip	tion and Provision of Feature Group C (FGC)	6-74
	6.7.2 6.7.3 6.7.4	Description Optional Features Design and Traffic Routing Measuring Access Minutes Design Blocking Probability Testing Capabilities	6-74 6-79 6-81 6-82 6-86 6-88
6.8	Descrip	tion and Provision of Feature Group D (FGD)	6-89
	6.8.3 6.8.4 6.8.5 6.8.6	Design and Traffic Routing Measuring Access Minutes Design Blocking Probability Network Blocking Charge	6-89 6-93 6-95 6-95 6-97 6-99 6-100
6.9	Interim	Access	6-101
	6.9.2	Abbreviated Dialing Arrangement	6-103.1
6.10	Chargea	ble and Nonchargeable Optional Features	6-104
		Common Switching Transport Termination Chargeable Optional Features	6-105 6-118 6-120

				Page No.
7.	SPEC	IAL ACCE	SS SERVICE	7-1
	7.1	Genera	1	7-1
		7.1.1 7.1.2 7.1.3 7.1.4 7.1.5 7.1.6 7.1.7 7.1.8	Service Descriptions Service Configurations Alternate Use Special Facilities Routing Design Layout Report Acceptance Testing	7-1 7-4 7-6 7-11 7-11 7-11 7-12 7-12
	7.2	Rate R	egulations	7-13
		7.2.2 7.2.3 7.2.4 7.2.5 7.2.6		7-13 7-16 7-20 7-21 7-22 7-23 7-26
		7.2.8	Optional Rate Plans	7-27
	7.3	Surcha	rge For Special Access Service	7-28
			General Application Exemption of Special Access Service Rate Regulations	7-28 7-28 7-29 7-30

Page N

7.	SPECIAL	ACCESS	SERVICE	(Cont'd)

7.4	Metallic Service				
	7.4.1 7.4.2	Basic Channel Description Technical Specifications Packages	and	7-32	
	7.4.3	Network Channel Interfaces Optional Features and Functions		7-32 7-32	
7.5	Telegra	ph Grade Service		7-33	
		Basic Channel Description Technical Specifications Packages	and	7-33	
	7.5.3	Network Channel Interfaces Optional Features and Functions		7-33 7-33	
7.6	Voice G	rade Service		7-34	
		Basic Channel Description Technical Specifications Packages	and	7-34	
	7.6.3	Network Channel Interfaces Optional Features and Functions		7-34 7-34	
7.7	Program	Audio Service		7-42	
		Basic Channel Description Technical Specifications Packages	and	7-42	
	7.7.3	Network Channel Interfaces Optional Features and Functions		7-42 7-42	
7.8	Video S	ervice		7-44	
	7.8.1 7.8.2	Basic Channel Description Technical Specifications Packages		7-44	
		Network Channel Interfaces		7-44	

7.	SPECI	AL ACCESS	S SERVICE (Cont'd)	Page No.
	7.9	Digital	Data Service	7-45
		7.9.1 7.9.2		7-45
		,	Network Channel Interfaces	7-45
		7.9.3	Optional Features and Functions	7-46
	7.10	<u>High Cap</u>	pacity Service	7-47
		7.10.1 7.10.2	Technical Specifications Packages and	7-47
		7.10.3	Network Channel Interfaces Optional Features and Functions	7-48 7-49
7.11		Synchror	nous Optical Channel Service	
		7.11.1 7.11.2 7.11.3	Network Channel Interfaces	7-52 7-53 7-53
	7.12	Individu	al Case Filings	7-55

8.1	Asymmet	ric Digital Subscriber Line Access Service
	8.1.1	General
	8.1.2	Limitations
	8.1.3	Undertaking of the Telephone Company
	8.1.4	Obligations of the Customer
	8.1.5	Rate Regulations

Page No.

ACCESS SERVICE

9.	DIRE	CTORY ASS	ISTANCE SERVICE	9-1
	9.1	General Description 9-1		
		9.1.1	Description and Provision of Directory Assistance Service	9-2
		9.1.2	Ordering Options and Conditions	9-3
		9.1.3	Rate Categories	9-5
		9.1.4	Special Facilities Routing	9-7
		9.1.5	Design Layout Report	9-8
	9.2	Underta	king of the Telephone Company	9-8
		9.2.1	Number of Telephone Number Requests	9-8
		9.2.2	Telephone Number Availability	9-8
		9.2.3	Selection of DA Locations	9-9
		9.2.4		9-9
		9.2.5	Testing	9-10
		9.2.6	Determination of Number of Transmission	
			Paths	9-10
		9.2.7	Supervisory Signaling	9-10
	9.3	<u>Obligat</u>	ions of the Customer	9-11
		9.3.1	Jurisdictional Reports	9-11
		9.3.2	Supervisory Signaling	9-11
		9.3.3	Ordering of Separate Trunk Groups	9-12
		9.3.4	Notice of Discontinuance of Service	9-12
	9.4	Rate Regulations		9-13
		9.4.1	Nonrecurring Charges	9-13
		9.4.2	Directory Assistance Service Call Charge	9-14
		9.4.3	Directory Transport Service	9-14
		9.4.4	Minimum Periods	9-15
		9.4.5	Minimum Monthly Charge	9-15
		9.4.6	DA Service Rearrangements	9-16
		9.4.7	Moves	9-16
		9.4.8	Credit Allowance for Service Outages	
			and Incorrect Numbers	9-16

			Page No.
SPECIA	AL FEDERAI	L GOVERNMENT ACCESS SERVICES	10-1
10.1	General		10-1
10.2	Emergency	y Conditions	10-2
10.3	Facility	Availability	10-2
10.4	Federal (Government Regulations	10-2
10.5	Service (Offerings to the Federal Government	10-3
	10.5.1 10.5.2	Type and Description Mileage Application	10-3 10-6
10.6	Rates and	d Charges	10-7
		General Voice Grade Special Access Move Charges	10-7 10-7 10-7
SPECIA	AL FACILI	TIES ROUTING OF ACCESS SERVICES	11-1
11.1	<u>Descript</u> :	ion	11-1
	11.1.2 11.1.3	Diversity Avoidance Diversity and Avoidance Combined Cable-Only Facilities	11-1 11-1 11-1 11-1
SPECIA	ALIZED SEI	RVICE OR ARRANGEMENTS	12-1
12.1	General		12-1

		Page No.
	ONAL ENGINEERING, ADDITIONAL LABOR AND LANEOUS SERVICES	13-1
13.1	Additional Engineering	13-1
13.2	Additional Labor	13-2
	 13.2.1 Overtime Installation 13.2.2 Overtime Repair 13.2.3 Stand by 13.2.4 Testing and Maintenance with Other Telephone Companies 	13-2 13-2 13-2 13-2
	13.2.5 Other Labor	13-2
13.3 13-3	Miscellaneous Services	
13-3	13.3.1 Testing Services13.3.2 Maintenance of Service13.3.3 Telecommunications Service Priority13.3.4 Miscellaneous Equipment	13-3 13-10 13-10 13-11
13.4	Presubscription	13-12
13.5	Verification of Telemarketing Orders for PIC Change	13-15
13.6	Unauthorized PIC Change	13-17
13.7	Presubscription Exceptions	13-17
13.8	Blocking Service	13-18
	<pre>13.8.1 International Blocking Service 13.8.2 900 Blocking Service</pre>	13-18 13-19
13.9	Billing Name and Address Service	13-21
	13.9.1 General Description13.9.2 Undertaking of the Telephone Company13.9.3 Obligations of the Customer13.9.4 Rate Regulations	13-21 13-21 13-22 13-23
13.10	Originating Line Screening (OLS) Service	13-23

			Page No.	
	13.11	Nonchargeable Confirmation Services	13-24	
		13.11.1 Billed Number Screening (BNS) 13.11.2 Originating Line Screening (OLS)	13-24 13-24	
	13.12	Coin Supervision Additive Service	13-24	
	13.13	Payphone-Specific Coding Digits Service	13-25	
14.	EXCEPTIO	ONS TO ACCESS SERVICE OFFERINGS	14-1	
15.	ACCESS SERVICE INTERFACES AND TRANSMISSION SPECIFICATIONS			
	15.1	Switched Access Service	15-1	
		15.1.1 Local Transport Interface Groups15.1.2 Standard Transmission Specifications15.1.3 Data Transmission Parameters	15-1 15-11 15-20	
	15.2	Special Access Service	15-24	
		15.2.1 Network Channel (NC) Codes 15.2.2 Network Channel Interface (NCI) Codes	15-27 15-36	
	15.3	Directory Access Service	15-56	
		 15.3.1 Interface Group and Premises Interface Codes 15.3.2 Standard Transmission Specifications 	15-56 15-57	
16.	PUBLIC PACKET DATA NETWORK			
	16.1	16-1		
		16.1.1 General 16.1.2 Rate Regulations 16.1.3 Optional Rate Plans	16-1 16-5 16-12	

			Page No.
RATES	AND CHAR	GES	17-1
17.1	Common L:	ine Access Service	17-1
	17.1.1	Carrier Common Line Access Service	17-1
	17.1.2	End User Access Service	17-1
17.2	Switched	Access Service	17-10
	17.2.1	Nonrecurring Charges	17-10
	17.2.2	Local Transport	17-10.1
	17.2.3		17-11
	17.2.4	FGB with ADA Rate Factor	17-11.1
	17.2.5	Directory Assistance Service	17-12
	17.2.6	Assumed Minutes of Use	17-13
	17.2.7	Operator Transfer Services	17-13
17.3	Special Access Service		17-14
	17.3.1	Surcharge for Special Access Service	17-14
	17.3.2	Metallic Service	17-15
	17.3.3	Telegraph Grade Service	17-16
	17.3.4	Voice Grade Service	17-17
	17.3.5	Program Audio Service	17-21
	17.3.6	Video Service	17-23
	17.3.7	Digital Data Service	17-24
	17.3.8	High Capacity Service	17-26
	17.3.9	Individual Case Filings	17-29
	17.3.10	Optional Rate Plan Availability	17-29.3
	17.3.11	Synchronous Optical Channel Service	17-29.8
17.4	Other Services		17-30
	17.4.1	Access Ordering	17-30
	17.4.2	Additional Engineering	17-31
	17.4.3	Additional Labor	17-32
	17.4.4	Miscellaneous Services	17-34
	17.4.5	Special Federal Government Access Services	17-38
	17.4.6	Special Facilities Routing of Access	
		Services	17-39
	17.4.7	Specialized Service or Arrangements	17-40
	17.4.8	Public Packet Data Network	17-41
	17.4.9	Digital Subscriber Line Access Services	17-42.1

CONCURRING CARRIERS

None

CONNECTING CARRIERS

None

PARTICPATING CARRIERS

None

RESISTERED SERVICE MARKS

None

REGISTERED TRADEMARKS

None

EXPLANATION OF SYMBOLS

The following symbols shall be used in this tariff for the purpose indicated below:

C - to signify changed regulation.
D - to signify discontinued rate or regulation.
I - to signify increase to a rate or charge.
M - to signify matter relocated without change.
N - to signify new rate or regulation.
R - to signify reduction to a rate or charge.
S - to signify matter reissued without change.

- T to signify a change in text but no change in rate or regulation.
- Z to signify a correction.

EXPLANATION OF ABBREVIATIONS

ADA	_	Abbreviated Dialing Arrangement
ADM	_	Add/Drop Multiplexing
ADSL	_	Asymmetric Digital Subscriber Line
AML	_	Actual Measured Loss
ANI	-	Automatic Number Identification
AP	-	Program Audio
AT&T	-	AT&T Corp.
BHMC	-	Busy Hour Minutes of Capacity
CCS	-	Common Channel Signaling
CDP	-	Customer Designated Premises
CI	-	Channel Interface
CIR	-	Committed Information Rate
CNP	-	Charge Number Parameter
CO	-	Central Office
Cont'd	-	Continued
CPE	-	Customer Provided Equipment
CPN	-	Calling Party Number
CSP	-	Carrier Selection Parameter
DA	-	Directory Assistance
dB	-	decibel
dBrnC	-	Decibel Reference Noise C-Message Weighting
dBrnCO	-	Decibel Reference Noise C-Message Weighted O
	-	
	-	Direct Distance Dialing
DSL	-	Digital Subscriber Line
EAS	-	Extended Area Service
EDD		Envelope Delay Distortion
EML	-	Expected Measured Loss
EPL	-	Echo Path Loss
ERL	-	Echo Return Loss
ESS		
ESSX	-	
	-	frequency
F.C.C.		
FRAS	-	Frame Relay Access Service

EXPLANATION OF ABBREVIATIONS (Cont'd)

		Ulark Conservation
HC	-	High Capacity
Hz IC	-	Hertz
-	_	Interexchange Carrier
ICB		Individual Case Basis
ICL	-	Inserted Connection Loss
kbps	-	kilobits per second
kHz	-	kilohertz
LAN	-	Local Area Network
LATA	-	Local Access and Transport Area
ma	-	milliamperes
Mbps	-	Megabits per second
mcs	-	Microsecond
MHz	-	Megahertz
MRC	-	Monthly Recurring Charge
MT	-	Metallic
MTS	-	Message Telecommunications Service
NPA	-	Numbering Plan Area
NRC	-	Nonrecurring Charge
NXX	-	Three-Digit Central Office Prefix
OC	-	Optical Carrier
OLT	-	Optical Line Termination
PBX	_	Private Branch Exchange
PIC	_	Presubscribed Interexchange Carrier
POT	_	Point of Termination
PVC	_	Permanent Virtual Connection
SAC	_	Service Access Code
SNAL	_	Signaling Network Access Line
SONET	_	Synchronous Optical Network
SP	_	Signaling Point
SPOI	_	Signaling Point of Interface
SRL	_	Singing Return Loss
SSP	_	Service Switching Point
SS7	_	Signaling System 7
STP	_	Signal Transfer Point
STS	_	Synchronous Transport Signal
SWC	_	Serving Wire Center
SWC TG	_	Telegraph Grade
-		Transmission Level Point
TLP TV	_	Television
VG	-	Voice Grade
V & H	-	Vertical & Horizontal
WATS	-	Wide Area Telecommunications Service
WSC	-	Wireless Switching Center
WSO	-	WATS Serving Office

1. Application of Tariff

- 1.1 This tariff contains regulations, rates and charges applicable to the provision of nondominant, competitive interstate access service (including Carrier Common Line, End User Access, Switched Access, Special Access, Digital Subscriber Line Access Service, Public Packet Data Network and other miscellaneous services hereinafter referred to collectively as service(s)). These services are provided to customers by Borderland Communications, LLC, hereinafter the Telephone Company. This tariff also contains Access Ordering regulations and charges that are applicable when these services are ordered or modified by the customer.)
- 1.2 The provision of such services by the Telephone Company as set forth in this tariff does not constitute a joint undertaking with the customer for the furnishing of any service.

2. General Regulations

- 2.1 Undertaking of the Telephone Company
 - 2.1.1 Scope
 - (A) The Telephone Company does not undertake to transmit messages under this tariff.
 - (B) The Telephone Company shall be responsible only for the installation, operation and maintenance of the services it provides.
 - (C) The Telephone Company will, for maintenance purposes, test its service only to the extent necessary to detect and/or clear troubles.
 - (D) Services are provided 24 hours daily, seven days per week, except as set forth in other applicable sections of this tariff.
 - (E) The Telephone Company does not warrant that its facilities and services meet standards other than those set forth in this tariff.

2.1.2 Limitations

(A) Assignment or Transfer of Services

The customer may assign or transfer the use of services provided under this tariff only where there is no interruption of use or relocation of the services. Such assignment or transfer may be made to:

(1) another customer, whether an individual, partnership, association or corporation, provided the assignee or transferee assumes all outstanding indebtedness for such services, and the unexpired portion of the minimum period and the termination liability applicable to such services, if any; or

- 2. General Regulations (Cont'd)
 - 2.1 Undertaking of the Telephone Company (Cont'd)
 - 2.1.2 Limitations (Cont'd)
 - (A) Assignment or Transfer of Services (Cont'd)
 - (2) a court-appointed receiver, trustee or other person acting pursuant to law in bankruptcy, receivership, reorganization, insolvency, liquidation or other similar proceedings, provided the assignee or transferee assumes the unexpired portion of the minimum period and the termination liability applicable to such services, if any.

In all cases of assignment or transfer, the written acknowledgement of the Telephone Company is required prior to such assignment or transfer. This acknowledgement shall be made within 15 days from the receipt of notification. All regulations and conditions contained in this tariff shall apply to such assignee or transferee.

The assignment or transfer of services does not relieve or discharge the assignor or transferor from remaining jointly or severally liable with the assignee or transferee for any obligations existing at the time of the assignment or transfer.

(B) Use and Restoration of Services

The use and restoration of services shall be in accordance with Part 64, Subpart D, Appendix A, of the Federal Communications Commission's Rules and Regulations, which specifies the priority system for such activities.

- 2. General Regulations (Cont'd)
 - 2.1 Undertaking of the Telephone Company (Cont'd)
 - 2.1.2 Limitations (Cont'd)
 - (C) Sequence of Provisioning

Subject to compliance with the rules mentioned in (B) preceding, the services offered herein will be provided to customers on a first-come, first-served basis.

The first-come, first-served sequence shall be based upon the received time and date recorded, by stamp or other notation, by the Telephone Company on customer access orders. These orders must contain all the information as required for each respective service as delineated in other sections of this tariff. Customer orders shall not be deemed to have been received until such information is provided. Should questions arise which preclude order issuance due to missing information or the need for clarification, the Telephone Company will attempt to seek such missing information or clarification on a verbal basis.

2.1.3 Liability

(A) Limits of Liability

The Telephone Company's liability, if any, for its willful misconduct is not limited by this tariff. With respect to any other claim or suit, by a customer or by any others, for damages associated with the installation, provision, termination, maintenance, repair or restoration of service, and subject to the provisions of (B) through (G) following, the Telephone Company's liability if any, shall not exceed an amount equal to the proportionate charge for the service for the period during which the service was affected. This liability for damages shall be in addition to any amounts that may otherwise be due the customer under this tariff as a Credit Allowance for a Service Interruption.

- 2. General Regulations (Cont'd)
 - 2.1 Undertaking of the Telephone Company (Cont'd)
 - 2.1.3 Liability (Cont'd)
 - (B) Acts or Omissions

The Telephone Company shall not be liable for any act or omission of any other carrier or customer providing a portion of a service, nor shall the Telephone Company for its own act or omission hold liable any other carrier or customer providing a portion of a service.

(C) Damages to Customer Premises

The Telephone Company is not liable for damages to the customer premises resulting from the furnishing of a service, including the installation and removal of equipment and associated wiring, unless the damage is caused by the Telephone Company's negligence.

- (D) Indemnification of Telephone Company
 - (1) By the End User

The Telephone Company shall be indemnified, defended and held harmless by the end user against any claim, loss or damage arising from the end user's use of services offered under this tariff, involving:

(A) Claims for libel, slander, invasion of privacy, or infringement of copyright arising from the end user's own communications;

- 2. General Regulations (Cont'd)
 - 2.1 Undertaking of the Telephone Company (Cont'd)
 - 2.1.3 Liability (Cont'd)
 - (D) Indemnification of Telephone Company (Cont'd)
 - (1) By the End User (Cont'd)
 - (B) Claims for patent infringement arising from the end user's acts combining or using the service furnished by the Telephone Company in connection with facilities or equipment furnished by the end users or customer or;
 - (C) All other claims arising out of any act or omission of the end user in the course of using services provided pursuant to this tariff.
 - (2) By the Customer

The Telephone Company shall be indemnified, defended and held harmless by the customer against any claim, loss or damage arising from the customer's use of services offered under this tariff, involving:

- (A) Claims for libel, slander, invasion of privacy, or infringement of copyright arising from the customer's own communications;
- (B) Claims for patent infringement arising from the customer's acts combining or using the service furnished by the Telephone Company in connection with facilities or equipment furnished by the end user or customer or;
- (C) All other claims arising out of any act or omission of the customer in the course of using services provided pursuant to this tariff.

- 2. General Regulations (Cont'd)
 - 2.1 Undertaking of the Telephone Company (Cont'd)
 - 2.1.3 Liability (Cont'd)
 - (E) Explosive Atmospheres

The Telephone Company does not guarantee or make any warranty with respect to its services when used in an explosive atmosphere. The Telephone Company shall be indemnified, defended and held harmless by the customer from any and all claims by any person relating to such customer's use of services so provided.

(F) No License Granted

No license under patents (other than the limited license to use) is granted by the Telephone Company or shall be implied or arise by estoppel, with respect to any service offered under this tariff. The Telephone Company will defend the customer against claims of patent infringement arising solely from the use by the customer of services offered under this tariff and will indemnify such customer for any damages awarded based solely on such claims.

(G) Circumstances Beyond the Telephone Company's Control

The Telephone Company's failure to provide or maintain services under this tariff shall be excused by labor difficulties, governmental orders, civil commotions, criminal actions taken against the Telephone Company, acts of God and other circumstances beyond the Telephone Company's reasonable control, subject to the Credit Allowance for a Service Interruption as set forth in 2.4.4 following.

2. General Regulations (Cont'd)

- 2.1 Undertaking of the Telephone Company (Cont'd)
 - 2.1.4 Provision of Services

The Telephone Company will provide to the customer, upon reasonable notice, services offered in other applicable sections of this tariff at rates and charges specified therein. Services will be made available to the extent that such services are or can be made available with reasonable effort, and after provision has been made for the Telephone Company's telephone exchange services.

2.1.5 Facility Terminations

The services provided under this tariff will include any entrance cable or drop wiring and wire or intrabuilding cable to that point where provision is made for termination of the Telephone Company's outside distribution network facilities at a suitable location inside a customer-designated premises. Such wiring or cable will be installed by the Telephone Company to the Point of Termination. Moves of the Point of Termination at the customer designated premises will be as set forth in 6.4.4 and 7.2.3 following.

2.1.6 Service Maintenance

The services provided under this tariff shall be maintained by the Telephone Company. The customer or others may not rearrange, move, disconnect, remove or attempt to repair any facilities provided by the Telephone Company, other than by connection or disconnection to any interface means used, except with the written consent of the Telephone Company.

2. General Regulations (Cont'd)

- 2.1 Undertaking of the Telephone Company (Cont'd)
 - 2.1.7 Changes and Substitutions

Except as provided for equipment and systems subject to FCC Part 68 Regulations at 47 C.F.R. Section 68.110(b), the Telephone Company may, where such action is reasonably required in the operation of its business, substitute, change or rearrange any facilities used in providing service under this tariff. Such actions may include, without limitation:

- substitution of different metallic facilities,
- substitution of carrier or derived facilities for metallic facilities used to provide other than metallic facilities,
- substitution of metallic facilities for carrier or derived facilities used to provide other than metallic facilities,
- substitution of fiber or optical facilities,
- change of minimum protection criteria,
- change of operating or maintenance characteristics of facilities, or
- change of operations or procedures of the Telephone Company.

In case of any such substitution, change or rearrangement, the transmission parameters will be within the range as set forth in Section 15. following. The Telephone Company shall not be responsible if any such substitution, change or rearrangement renders any customer furnished services obsolete or requires modification or alteration thereof or otherwise affects their use or performance. If such substitution, change or rearrangement materially affects the operating characteristics of the facility, the Telephone Company will provide reasonable notification to the customer in writing. Reasonable time will be allowed for any redesign and implementation required by the change in operating characteristics. The Telephone Company will work cooperatively with the customer to determine reasonable notification procedures.

2. General Regulations (Cont'd)

- 2.1 Undertaking of the Telephone Company (Cont'd)
 - 2.1.8 Refusal and Discontinuance of Service
 - (A) If a customer fails to comply with 2.1.6 preceding (Service Maintenance) or 2.3.1, 2.3.4, 2.3.6, 2.4.1 or 2.5 following (respectively, Damages, Availability for Testing, Balance, Payment Arrangements, Connections) including any customers failure to make payments on the date and times therein specified, the Telephone Company may, on thirty (30) days written notice to the customer by Certified U.S. Mail, take the following actions:
 - refuse additional applications for service and/or refuse to complete any pending orders for service, and/or
 - discontinue the provision of service to the customer.

In the case of discontinuance all applicable charges, including termination charges, shall become due.

(B) If a customer fails to comply with 2.2.2 following (Unlawful and Abusive Use), the Telephone Company may, upon written request from a customer, or another exchange carrier, terminate service to any subscriber or customer identified as having utilized service provided under this tariff in the completion of abusive or unlawful telephone calls. Service shall be terminated by the Telephone Company as provided for in its general and/or local exchange service tariffs.

> In such instances when termination occurs the Telephone Company shall be indemnified, defended and held harmless by any customer or Exchange Carrier requesting termination of service against any claim, loss or damage arising from the Telephone Company's actions in terminating such service, unless caused by the Telephone Company's negligence.

2. General Regulations (Cont'd)

- 2.1 Undertaking of the Telephone Company (Cont'd)
 - 2.1.8 Refusal and Discontinuance of Service (Cont'd)
 - (C) Except as provided for equipment or systems subject to the FCC Part 68 Rules in 47 C.F.R. Section 68.108, if the customer fails to comply with 2.2.1 following (Interference or Impairment), the Telephone Company will, where practicable, notify the customer that temporary discontinuance of the use of a service may be required; however, where prior notice is not practicable, the Telephone Company may temporarily discontinue service forthwith if such action is reasonable in the circumstances. In case of such temporary discontinuance, the customer will be notified promptly and afforded the opportunity to correct the condition which gave rise to the temporary discontinuance. During such period of temporary discontinuance, credit allowance for service interruptions as set forth in 2.4.4 following is not applicable.
 - (D) When access service is provided by more than one Telephone Company, the companies involved in providing the joint service may individually or collectively deny service to a customer for nonpayment. Where the Telephone Company(s) affected by the nonpayment is incapable of effecting discontinuance of service without cooperation from the other joint providers of Switched Access Service, such other Telephone Company(s) will, if technically feasible, assist in denying the joint service to the customer. Service denial for such joint service will only include calls originating or terminating within, or transiting, the operating territory of the Telephone Companies initiating the service denial for nonpayment. When more than one of the joint providers must deny service to effectuate termination for nonpayment, in cases where a conflict exists in the applicable tariff provisions, the tariff regulations of the end office Telephone Company shall apply for joint service discontinuance.

- 2. General Regulations (Cont'd)
 - 2.1 Undertaking of the Telephone Company (Cont'd)
 - 2.1.8 Refusal and Discontinuance of Service (Cont'd)
 - (E) If the Telephone Company does not refuse additional applications for service and/or does not discontinue the provision of the services as specified for herein, and the customer's noncompliance continues, nothing contained herein shall preclude the Telephone Company's right to refuse additional applications for service and/or to discontinue the provision of the services to the non-complying customer without further notice.

2. General Regulations (Cont'd)

2.1 Undertaking of the Telephone Company (Cont'd)

2.1.9 Notification of Service-Affecting Activities

The Telephone Company will provide the customer reasonable notification of service-affecting activities that may occur in the normal operation of its business. Such activities may include, but are not limited to the following:

- equipment or facilities additions,
- removals or rearrangements,
- routine preventative maintenance, and
- major switching machine change-out.

Generally, such activities are not individual customer service specific, but may affect many customer services. No specific advance notification period is applicable to all service activities. The Telephone Company will work cooperatively with the customer to determine reasonable notification requirements.

2.1.10 Coordination with Respect to Network Contingencies

The Telephone Company intends to work cooperatively with the customer to develop network contingency plans in order to maintain maximum network capability following natural or man-made disasters which affect telecommunications services.

2.1.11 Provision and Ownership of Telephone Numbers

The Telephone Company reserves the reasonable right to assign, designate or change telephone numbers, any other call number designations associated with Access Services, or the Telephone Company serving central office prefixes associated with such numbers, when necessary in the conduct of its business. Should it become necessary to make a change in such number(s), the Telephone Company will furnish to the customer six (6) months notice, by Certified U.S. Mail, of the effective date and an explanation of the reason(s) for such change(s).

2. General Regulations (Cont'd)

2.2 Use

2.2.1 Interference or Impairment

The characteristics and methods of operation of any circuits, facilities or equipment provided by other than the Telephone Company and associated with the facilities utilized to provide services under this tariff shall not:

- interfere with or impair service over any facilities of the Telephone Company, its affiliated companies, or its connecting and concurring carriers involved in its services,
- cause damage to their plant,
- impair the privacy of any communications carried over their facilities, or
- create hazards to the employees of any of them or the public.

2.2.2 Unlawful and Abusive Use

(A) The service provided under this tariff shall not be used for an unlawful purpose or used in an abusive manner.

Abusive use includes:

- The use of the service of the Telephone Company for a call or calls, anonymous or otherwise, in a manner reasonably expected to frighten, abuse, torment, or harass another;
- (2) The use of the service in such a manner as to interfere unreasonably with the use of the service by one or more other customers.

2. General Regulations (Cont'd)

- 2.3 Obligations of the Customer
 - 2.3.1 Damages

The customer shall reimburse the Telephone Company for damages to Telephone Company facilities utilized to provide services under this tariff caused by the negligence or willful act of the customer or resulting from the customer's improper use of the Telephone Company facilities, or due to malfunction of any facilities or equipment provided by other than the Telephone Company. Nothing in the foregoing provision shall be interpreted to hold one customer liable for another customer's actions. The Telephone Company will, upon reimbursement for damages, cooperate with the customer in prosecuting a claim against the person causing such damage and the customer shall be subrogated to the right of recovery by the Telephone Company for the damages to the extent of such payment.

2.3.2 Ownership of Facilities and Theft

Facilities utilized by the Telephone Company to provide service under the provisions of this tariff shall remain the property of the Telephone Company. Such facilities shall be returned to the Telephone Company by the customer, whenever requested, within a reasonable period. The equipment shall be returned in as good condition as reasonable wear will permit.

2. General Regulations (Cont'd)

- 2.3 Obligations of the Customer (Cont'd)
 - 2.3.3 Equipment Space and Power

The customer shall furnish or arrange to have furnished to the Telephone Company, at no charge, equipment space and electrical power required by the Telephone Company to provide services under this tariff at the points of termination of such services. The selection of ac or dc power shall be mutually agreed to by the customer and the Telephone Company. The customer shall also make necessary arrangements in order that the Telephone Company will have access to such spaces at reasonable times for installing, testing, repairing or removing Telephone Company facilities used to provide services.

2.3.4 Availability for Testing

Access to facilities used to provide services under this tariff shall be available to the Telephone Company at times mutually agreed upon in order to permit the Telephone Company to make tests and adjustments appropriate for maintaining the services in satisfactory operating condition. Such tests and adjustments shall be completed within a reasonable time. As set forth in 2.4.4(C)(4) following, no credit will be allowed for any interruptions involved during such tests and adjustments.

2.3.5 Limitation of Use of Metallic Facilities

Signals applied to a metallic facility shall conform to standard telephone industry limitations. In the case of application of dc telegraph signaling systems, the customer shall be responsible, at its expense, for the provision of current limiting devices to protect the Telephone Company facilities from excessive current due to abnormal conditions and for the provision of noise mitigation networks when required to reduce excessive noise.

2. General Regulations (Cont'd)

- 2.3 Obligations of the Customer (Cont'd)
 - 2.3.6 Balance

All signals for transmission over the facilities used to provide services under this tariff shall be delivered by the customer balanced to ground except for ground start, duplex (DX) and McCulloch-Loop (Alarm System) type signaling and dc telegraph transmission at speeds of 75 baud or less.

2.3.7 Design of Customer Services

Subject to the provisions of 2.1.7 preceding (Changes and Substitutions), the customer shall be solely responsible, at its own expense, for the overall design of its services and for any redesigning or rearrangement of its services which may be required because of changes in facilities, operations or procedures of the Telephone Company, minimum protection criteria or operating or maintenance characteristics of the facilities.

2.3.8 References to the Telephone Company

The customer may advise end users that certain services are provided by the Telephone Company in connection with the service the customer furnishes to end users; however, the customer shall not represent that the Telephone Company jointly participates in the customer's services.

- 2. General Regulations (Cont'd)
 - 2.3 Obligations of the Customer (Cont'd)
 - 2.3.9 Claims and Demands for Damages
 - (A) With respect to claims of patent infringement made by third persons, the customer shall defend, indemnify, protect and save harmless the Telephone Company from and against all claims arising out of the combining with, or use in connection with, the services provided under this tariff, any circuit, apparatus, system or method provided by the customer.
 - (B) The customer shall defend, indemnify and save harmless the Telephone Company from and against any suits, claims, losses and damages, including punitive damages, attorney fees and court costs by third persons arising out of the construction, installation, operation, maintenance, or removal of the customer's circuits, facilities, or equipment connected to the Telephone Company's services provided under this tariff including, without limitation, Worker's Compensation claims, actions for infringement of copyright and/or unauthorized use of program material, libel and slander actions based on the content of communications transmitted over the customer's circuits, facilities or equipment, and proceedings to recover taxes, fines, or penalties for failure of the customer to obtain or maintain in effect any necessary certificates, permits, licenses, or other authority to acquire or operate the services provided under this tariff; provided, however, the foregoing indemnification shall not apply to suits, claims, and demands to recover damages for damage to property, death, or personal injury unless such suits, claims or demands are based on the tortious conduct of the customer, its officers, agents or employees.
 - (C) The customer shall defend, indemnify and save harmless the Telephone Company from and against any suits, claims, losses or damages, including punitive damages, attorney fees and court costs by the customer or third parties arising out of any act of omission of the customer in the course of using services provided under this tariff.

2. General Regulations (Cont'd)

- 2.3 Obligations of the Customer (Cont'd)
 - 2.3.10 <u>Coordination with Respect to Network Contingencies</u> The customer shall, in cooperation with the Telephone Company, coordinate in planning the actions to be taken to maintain maximum network capability following natural or man-made disasters which affect telecommunications services.
 - 2.3.11Jurisdictional Report and Certification Requirements
 - (A) <u>Certification Requirements Special Access</u>, Digital Subscriber Line Access and Public Packet

Data Network Services

When the customer orders Special Access Service, Digital Subscriber Line Access Service * or Public Packet Data Network, and the customer certifies to the Telephone Company in writing that more than ten percent of the traffic is interstate, the service is considered to be interstate and is provided under this Tariff.

Following initial certification, should the jurisdictional nature of the customer's Special Access, Digital Subscriber Line Access or Public Packet Data Network Services change, the customer should inform the Telephone Company in writing of the change. The effective date of the change will be the date the Telephone Company receives the customer's notice of change. No charge applies for the jurisdictional change.

* Digital Subscriber Line Access Service used for connections to the Internet is classified as interstate service provided under this tariff in compliance with the Federal Communications Commission's Memorandum Opinion and Order released in 1999 (FCC 98-292).

Issued: May 23, 2002

- 2. General Regulations (Cont'd)
 - 2.3 Obligations of the Customer (Cont'd)
 - 2.3.11 Jurisdictional Report and Certification Requirements (Cont'd)
 - (B) <u>Disputes Involving Jurisdictional Certification</u> -Special Access and Public Packet Data Network

If a dispute arises concerning the certification of projected interstate traffic as described in (A) above, the Telephone Company will ask the customer to provide the data the customer used to determine that more than 10% of the traffic is interstate. The customer shall supply the data within thirty (30) days of the Telephone Company request. If the reply results in a jurisdictional change of a Special Access Service or Public Packet Data Network, the effective date of the change will be the date the Telephone Company receives the customer's reply. There is no charge when the customer's reply results in a jurisdictional change in the Special Access or Public Packet Data Network Service.

(C) Jurisdictional Reports - Switched Access

For Switched Access Service, the Telephone Company cannot in all cases determine the jurisdictional nature of customer traffic and its related access minutes. In such cases the customer may be called upon to provide a projected estimate of its traffic, split between the interstate and intrastate jurisdictions. The following regulations govern such estimates, their reporting by the customer and cases where the Telephone Company will develop jurisdictional percentages.

(1) General

Except where Telephone Company measured access minutes are used as set forth following, the customer shall report the percentage of interstate use as set forth in (2) or (3) following and such report will be used for

2. General Regulations (Cont'd)

- 2.3 Obligations of the Customer (Cont'd)
 - 2.3.11 Jurisdictional Report Requirements (Cont'd)
 - (C) Jurisdictional Reports Switched Access (Cont'd)
 - (1) <u>General</u> (Cont'd)

billing purposes until the customer reports a different projected interstate percentage for an in-service end office group. When the customer adds BHMC, lines or trunks to an existing end office group, the customer shall furnish a revised projected interstate percentage that applies to the total BHMC, lines or trunks.

When the customer discontinues BHMC, lines or trunks from an existing group, the customer shall furnish a revised projected interstate percentage for the remaining BHMC, lines or trunks in the end office group. The revised report will serve as the basis for future billing and will be effective on the next bill date. No prorating or back billing will be done based on the report.

Effective on the first of January, April, July and October of each year the customer shall update the interstate and intrastate jurisdictional report. The customer shall forward to the Telephone Company, to be received no later than fifteen (15) days after the first of each such month, a revised report showing the interstate and intrastate percentage of use for the past three months ending the last day of March, June, September and October, respectively, for each service arranged for interstate use.

2. General Regulations (Cont'd)

- 2.3 Obligations of the Customer (Cont'd)
 - 2.3.11 Jurisdictional Report Requirements (Cont'd)
 - (C) Jurisdictional Reports Switched Access (Cont'd)
 - (1) <u>General</u> (Cont'd)

Except where the Telephone Company is billing according to actuals by jurisdiction, the revised report will serve as the basis for the next three months billing and will be effective on the bill date for that service. No prorating or back billing will be done based on the report.

If the customer does not supply the reports, the Telephone Company will assume the percentages to be the same as those provided in the last quarterly report. For those cases in which a quarterly report has never been received from the customer, the Telephone Company will assume the percentages to be the same as those provided in the order for service as set forth in (2) through (4) following.

Pursuant to Federal Communications Commission Order FCC 85-145 released in 1985, interstate usage is to be developed as though every call that enters a customer network at a point within the same state as that in which the called station (as designated by the called station telephone number) is situated is an intrastate communication and every call for which the point of entry is a state other than that where the called station (as designated by the called station telephone number) is situated is an interstate communication.

The PIUs described in (2) through (4) following are applied to usage rated Carrier Common Line, Information Surcharge, Local Switching, Tandem Switched Transport and Transport Interconnection charges. Separate PIUs are required for flat rated Entrance Facilities, Direct Trunked Transport and Multiplexers.

2. General Regulations (Cont'd)

- 2.3 Obligations of the Customer (Cont'd)
 - 2.3.11 Jurisdictional Report Requirements Switched Access (Cont'd)
 - (C) Jurisdictional Reports Switched Access (Cont'd)
 - (2) Feature Groups A and B
 - (a) When a customer orders Feature Group A or Feature Group B Switched Access Service the customer shall, in its order, state the projected interstate percentage for interstate usage for each Feature Group A or Feature Group B Switched Access Service group ordered. The term group shall be construed to mean single lines or trunks as well. If the customer discontinues some but not all of the Feature Group A or Feature Group B Switched Access Services in a group, it shall provide the projected interstate percentage for such services which are remaining.
 - (b) For multiline hunt group or trunk group arrangements where either the interstate or the intrastate charges are based on measured usage, the interstate Feature Group A or Feature Group B Switched Access Service(s) information will be used to determine the charges.

For all groups the number of access minutes (either measured or assumed) for a group will be multiplied by the projected interstate percentage to develop the interstate access minutes. The number of access minutes for the group minus the developed interstate access minutes for the group will be the developed intrastate access minutes.

- 2. General Regulations (Cont'd)
 - 2.3 Obligations of the Customer (Cont'd)
 - 2.3.11 Jurisdictional Report Requirements (Cont'd)
 - (C) Jurisdictional Reports Switched Access (Cont'd)
 - (3) Feature Groups C and D

When a customer orders Feature Group C or Feature Group D Switched Access Service(s) the customer may provide the projected interstate usage for each end office in its order. Alternatively the Telephone Company, where the jurisdiction can be determined from the call detail, will determine the projected interstate percentage as follows:

2. General Regulations (Cont'd)

- 2.3 Obligations of the Customer (Cont'd)
 - 2.3.11 Jurisdictional Report Requirements (Cont'd)
 - (C) Jurisdictional Reports Switched Access (Cont'd)
 - (3) Feature Groups C and D (Cont'd)
 - For originating access minutes, the projected interstate percentage will be developed on a monthly basis by end office where the Feature Group C or Feature Group D Switched Access Service access minutes are measured by dividing the measured interstate originating access minutes (the access minutes where the calling number is in one state and the called number is in another state) by the total originating access minutes, when the call detail is adequate to determine the appropriate jurisdiction.
 - For terminating access minutes, the data used by the Telephone Company to develop the projected interstate percentage for originating access minutes will be used to develop the projected interstate percentage for such terminating access minutes.

When originating call details are insufficient to determine the jurisdiction for the call, the customer shall supply the projected interstate percentage or authorize the Telephone Company to use the Telephone Company developed percentage. This percentage shall be used by the Telephone Company as the projected interstate percentage for originating and terminating access minutes. The projected intrastate percentage of use will be obtained by subtracting the projected interstate percentage for originating and terminating minutes from 100 (intrastate percentage = 100 - interstate percentage).

When the customer has both interstate and intrastate Operator Services traffic, the percentage interstate usage determined for the customer's FGC or FGD service will be applied to the customer's Operator Services charges.

2. General Regulations (Cont'd)

- 2.3 Obligations of the Customer (Cont'd)
 - 2.3.11 Jurisdictional Report Requirements (Cont'd)
 - (C) Jurisdictional Reports Switched Access (Cont'd)
 - (4) Directory Assistance Service

When a customer orders Directory Assistance Service, the customer shall in its order, provide the projected interstate percentage for terminating use in a whole number (a number of 0 through 100) for each Directory Access Service group ordered. (A method the customer may wish to adopt could be to use its terminating traffic from its premises to the involved Directory Assistance Location and calculate the projected interstate percentage as set forth in (3) preceding.) The projected intrastate percentage of use will be obtained by subtracting the projected interstate percentage furnished by the customer from 100 (intrastate percentage = 100 - customer percentage).

(D) <u>Billing Disputes Involving Jurisdictional Reports</u> -Switched Access

For Switched Access, if a billing dispute arises concerning the projected interstate percentage, the Telephone Company will ask the customer to provide the data the customer uses to determine the projected interstate percentage. The Telephone Company will not request such data more than once a year. The customer shall supply the data within thirty (30) days of the Telephone Company request.

2. General Regulations (Cont'd)

2.3 Obligations of the Customer (Cont'd)

2.3.12 Determination of Interstate Charges for Mixed Interstate and Intrastate Switched Access Service

When mixed interstate and intrastate Switched Access Service is provided, all charges (i.e., nonrecurring, monthly and/or usage) including optional features charges, will be prorated between interstate and intrastate. The percentage determined as set forth in 2.3.11 preceding will serve as the basis for prorating the charges unless the Telephone Company is billing according to actuals by jurisdiction. The percentage of an Access Service to be charged as interstate is applied in the following manner:

(A) Monthly and Nonrecurring Charges

For monthly and nonrecurring chargeable rate elements, multiply the percent interstate use times the quantity of chargeable elements times the stated tariff rate.

(B) Usage Sensitive Charges

For usage sensitive (i.e., access minutes and calls) chargeable rate elements, multiply the percent interstate use times actual use (i.e., measured or Telephone Company assumed average use) times the stated tariff rate.

The interstate percentage may change as revised usage reports are submitted as set forth in 2.3.11 preceding.

2. General Regulations (Cont'd)

- 2.4 Payment Arrangements and Credit Allowances
 - 2.4.1 Payment of Rates, Charges and Deposits
 - (A) Deposits

The Telephone Company will only require a customer which has a proven history of late payments to the Telephone Company or does not have established credit, to make a deposit prior to or at any time after the provision of a service to the customer. No such deposit will be required of a customer which is a successor of a company which has established credit and has no history of late payments to the Telephone Company. Such deposit will not exceed the actual or estimated rates and charges for the service for a two month period. The fact that a deposit has been made in no way relieves the customer from complying with the Telephone Company's regulations as to the prompt payment of bills. At such time as the provision of the service to the customer is terminated, the amount of the deposit will be credited to the customer's account and any credit balance which may remain will be refunded.

Such a deposit will be refunded or credited to the account when the customer has established credit or, in any event, after the customer has established a oneyear prompt payment record at any time prior to the termination of the provision of the service to the customer. In case of a cash deposit, for the period the deposit is held by the Telephone Company, the customer will receive interest at the same percentage rate as that set forth in (C) (2) (a) or in (C) (2) (b) following, whichever is lower.

The rate will be compounded daily for the number of days from the date the customer deposit is received by the Telephone Company to and including the date such deposit is credited to the customer's account or the date the deposit is refunded by the Telephone Company. Should a deposit be credited to the customer's account, as indicated above, no interest will accrue on the deposit from the date such deposit is credited to the customer's account.

2. General Regulations (Cont'd)

- 2.4 Payment Arrangements and Credit Allowances (Cont'd)
 - 2.4.1 Payment of Rates, Charges and Deposits (Cont'd)
 - (B) Bill Dates

The Telephone Company shall bill on a current basis all charges incurred by and credits due to the customer under this tariff attributable to services established or discontinued during the preceding billing period. In addition, the Telephone Company shall bill in advance charges for all services to be provided during the ensuing billing period except for charges associated with service usage and for the Federal Government which will be billed in arrears. The bill day (i.e., the billing date of a bill for a customer for Access Service under this tariff), the period of service each bill covers and the payment date will be as follows:

(1) End User Access Service, Federal Universal Service Charge, Digital Subscriber Line Access Service and Presubscription

> For End User Access Service, Federal Universal Service Charge, Digital Subscriber Line Access Service and Presubscription Service, the Telephone Company will establish a bill day each month for each end user account or advise the customer in writing of an alternate billing schedule. Alternate billing schedules shall not be established on less than 60 days notice or initiated by the Telephone Company more than twice in any consecutive 12 month period. The bill will cover End User Access Service, Federal Universal Service Charge and Digital Subscriber Line Access Service charges for the ensuing billing period except for End User Access Service, Federal Universal Service Charge and Digital Subscriber Line Access Service for the Federal Government which will be billed in arrears. Any applicable Presubscription Charges, any known unbilled charges for prior periods and any known unbilled adjustments for prior periods for End User Access Service, Digital Subscriber Line Access Service and Presubscription Service will be applied to this bill. Such bills are due when rendered.

- 2. General Regulations (Cont'd)
 - 2.4 Payment Arrangements and Credit Allowances (Cont'd)
 - 2.4.1 Payment of Rates, Charges and Deposits (Cont'd)
 - (B) Bill Dates (Cont'd)
 - (2) <u>Services Other Than End User, Federal Universal</u> <u>Service Charge, Digital Subscriber Line and</u> <u>Presubscription</u>

For Service other than End User Access Service, Federal Universal Service Charge, Digital Subscriber Line Access Service and Presubscription Service, the Telephone Company will establish a bill day each month for each customer account or advise the customer in writing of an alternate billing schedule. Alternate billing schedules shall not be established on less than 60 days notice or initiated by the Telephone Company more than twice in any consecutive 12 month period.

The bill will cover nonusage sensitive service charges for the ensuing billing period for which the bill is rendered, any known unbilled nonusage sensitive charges for prior periods and unbilled usage charges for the period after the last bill day through the current bill day. Any known unbilled usage charges for prior periods and any known unbilled adjustments will be applied to this bill. Payment for such bills is due in immediately available funds by the payment date, as set forth in (C) following. If payment is not received by the payment date, a late payment penalty will apply as set forth in (C) following.

2. General Regulations(Cont'd)

- 2.4 Payment Arrangements and Credit Allowances (Cont'd)
 - 2.4.1 Payment of Rates, Charges and Deposits (Cont'd)
 - (C) Payment Dates and Late Payment Penalties
 - (1) All bills dated as set forth in (B)(2) preceding for service, other than End User Service, Federal Universal Service Charge, Digital Subscriber Line Access Service and Presubscription Service, provided to the customer by the Telephone Company are due 31 days (payment date) after the bill day or by the next bill date (i.e., same date in the following month as the bill date), whichever is the shortest interval, except as provided herein, and are payable in immediately available funds. If the customer does not receive a bill at least 20 days prior to the 31 day payment due date, then the bill shall be considered delayed. When the bill has been delayed, upon request of the customer the due date will be extended by the number of days the bill was delayed. Such request of the customer must be accompanied with proof of late bill receipt.

2. General Regulations (Cont'd)

- 2.4 <u>Payment Arrangements and Credit Allowances</u> (Cont'd)
 - 2.4.1 Payment of Rates, Charges and Deposits (Cont'd)
 - (C) Payment Dates and Late Payment Penalties (Cont'd)
 - (1) (Cont'd)

If such payment date would cause payment to be due on a Saturday, Sunday or Legal Holiday, payment for such bills will be due from the customer as follows:

- If the payment date falls on a Sunday or on a Legal Holiday which is observed on a Monday, the payment date shall be the first non-Holiday day following such Sunday or Legal Holiday.
- If the payment date falls on a Saturday or on a Legal Holiday which is observed on Tuesday, Wednesday, Thursday or Friday, the payment date shall be the last non-Holiday day preceding such Saturday or Legal Holiday.

2. General Regulations (Cont'd)

- 2.4 Payment Arrangements and Credit Allowances (Cont'd)
 - 2.4.1 Payment of Rates, Charges and Deposits (Cont'd)
 - (C) Payment Dates and Late Payment Penalties (Cont'd)
 - (2) Further, if no payment is received by the payment date or if a payment or any portion of a payment is received by the Telephone Company after the payment date as set forth in (1) preceding, or if a payment or any portion of a payment is received by the Telephone Company in funds which are not immediately available to the Telephone Company, then a late payment penalty shall be due to the Telephone Company. The late payment penalty shall be the payment or the portion of the payment not received by the payment date times a late factor. The late factor shall be the lesser of:
 - (a) the highest interest rate (in decimal value) which may be levied by law for commercial transactions, compounded daily for the number of days from the payment date to and including the date that the customer actually makes the payment to the Telephone Company, or
 - (b) 0.000292 per day, compounded daily for the number of days from the payment date to and including the date that the customer actually makes the payment to the Telephone Company.
 - (D) $\frac{\text{Billing Disputes Resolved in Favor of the Telephone}}{\text{Company}}$

Late payment charges will apply to amounts withheld pending settlement of the dispute. Late payment charges are calculated as set forth in (C)(2) preceding except that when the customer disputes the bill on or before the payment date and pays the undisputed amount on or before the payment date, the penalty interest period shall not begin until 10 days following the payment date.

2. General Regulations (Cont'd)

- 2.4 Payment Arrangements and Credit Allowances (Cont'd)
 - 2.4.1 Payment of Rates, Charges and Deposits (Cont'd)
 - (E) Billing Disputes Resolved in Favor of the Customer

If the customer pays the total billed amount and disputes all or part of the amount, the Telephone Company will refund any overpayment. In addition, the Telephone Company will pay to the customer penalty interest on the overpayment. When a claim is filed within 90 days of the due date, the penalty interest period shall begin on the payment date. When a claim is filed more than 90 days after the due date, the penalty interest period shall begin from the date of the claim or the date of overpayment, whichever is later.

The penalty interest period shall end on the date that the Telephone Company actually refunds the overpayment to the customer. The penalty interest rate shall be the lesser of:

- (1) the highest interest rate (in decimal value) which may be levied by law for commercial transactions, compounded daily for the number of days from the first date to and including the last date of the period involved, or
- (2) 0.000292 per day, compounded daily for the number of days from the first date to and including the last date of the period involved.
- (F) Proration of Charges

Adjustments for the quantities of services established or discontinued in any billing period beyond the minimum period set forth for services in other sections of this tariff will be prorated to the number of days based on a 30 day month. The Telephone Company will, upon request, furnish within 30 days of a request and at no charge to the customer such detailed information as may reasonably be required for verification of any bill.

2. General Regulations (Cont'd)

- 2.4 Payment Arrangements and Credit Allowances (Cont'd)
 - 2.4.1 Payment of Rates, Charges and Deposits (Cont'd)
 - (G) Rounding of Charges

When a rate as set forth in this tariff is shown to more than two decimal places, the charges will be determined using the rate shown. The resulting amount will then be rounded to the nearest penny (i.e., rounded to two decimal places).

2.4.2 Minimum Periods

The minimum period for which services are provided and for which rates and charges are applicable is one month except for the following, or as otherwise specified:

- Switched Access usage rated services
- Directory Assistance usage rated services
- Switched Access High Capacity DS3 Entrance Facility and Direct Trunked Transport
- Switched Access Synchronous Optical Channel OC3 and OC12 Entrance Facility and Direct Trunked Transport
- Special Access Part-time Video
- Special Access Program Audio
- Special Access High Capacity Service
- Special Access Synchronous Optical Channel Service
- Frame Relay Access Service

The minimum period for which service is provided and for which rates and charges are applicable for a Specialized Service or Arrangement provided on an individual case basis as set forth in Section 12. following, is one month unless a different minimum period is established with the individual case filing.

2. General Regulations (Cont'd)

- 2.4 Payment Arrangements and Credit Allowances (Cont'd)
 - 2.4.2 Minimum Periods (Cont'd)

When a service is discontinued prior to the expiration of the minimum period, charges are applicable, whether the service is used or not, as follows:

- (A) When a service with a one month minimum period is discontinued prior to the expiration of the minimum period, a one month charge will apply at the rate level in effect at the time service is discontinued.
- (B) When a service with a minimum period greater than one month is discontinued prior to the expiration of the minimum period, except for Special Access High Capacity Service, Special Access Synchronous Optical Channel Service, and Frame Relay Access Service Optional Rate Plans as set forth in 7.2.8 and 16.1.3 following, the applicable charge will be the lesser of (1) the Telephone Company's total nonrecoverable costs less the net salvage value for the discontinued service or (2) the total monthly charges, at the rate level in effect at the time service is discontinued, for the remainder of the minimum period.

2. General Regulations (Cont'd)

- 2.4 Payment Arrangements and Credit Allowances (Cont'd)
 - 2.4.3 Cancellation of an Order for Service

Provisions for the cancellation of an order for service are set forth in other applicable sections of this tariff.

- 2.4.4 Credit Allowance for Service Interruptions
 - (A) General

A service is interrupted when it becomes unusable to the customer because of a failure of a facility component used to furnish service under this tariff or in the event that the protective controls applied by the Telephone Company result in the complete loss of service by the customer as set forth in 6.2.1 following. An interruption period starts when an inoperative service is reported to the Telephone Company, and ends when the service is operative.

(B) When a Credit Allowance Applies

In case of an interruption to any service, allowance for the period of interruption, if not due to the negligence of the customer, shall be provided.

For the following services, any period during which the error performance is below that specified for the service will be considered as an interruption.

- Digital Data (DA1 through DA6)
- High Capacity (HC1)
- Synchronous Optical Channel Service (OB, OD)

Service interruptions for Specialized Service or Arrangements provided under Section 12. following shall be administered in the same manner as those set forth in this section (2.4.4) unless other regulations are specified with the individual case filing.

2. General Regulations (Cont'd)

- 2.4 Payment Arrangements and Credit Allowances (Cont'd)
 - 2.4.4 Credit Allowance for Service Interruptions (Cont'd)
 - (B) When a Credit Allowance Applies (Cont'd)

Credit allowances are computed as follows:

(1) <u>Special Access Service other than Program</u> <u>Audio and Video, flat rated Switched Access</u> <u>Service and Digital Subscriber Line Access</u> <u>Service rate elements</u>

> For Special Access Services other than Program Audio and Video Services, for flat rated Switched Access Service rate elements (i.e., Entrance Facility, Direct Trunked Transport, Multiplexing, Add/Drop Multiplexing, Customer Node, and Customer Premises Port), and for Digital Subscriber Line Access Service, no credit shall be allowed for an interruption of less than 30 minutes. The customer shall be credited for an interruption of 30 minutes or more at the rate of 1/1440 of the monthly charges for the facility or service for each period of 30 minutes or Major Fraction Thereof that the interruption continues.

The monthly charges used to determine the credit shall be as follows:

(a) Two-point Services

For two-point services, the monthly charge shall be the total of all the monthly rate element charges associated with the service (i.e., two channel terminations, channel mileage and optional features and functions).

(b) Multipoint Services

For multipoint services, the monthly charge shall be only the total of all the monthly rate element charges associated with that portion of the service that is inoperative (i.e., a channel termination per customer designated premises, channel mileage and optional features and functions).

2. General Regulations (Cont'd)

- 2.4 Payment Arrangements and Credit Allowances (Cont'd)
 - 2.4.4 Credit Allowance for Service Interruptions (Cont'd)
 - (B) When a Credit Allowance Applies (Cont'd)
 - (1) Special Access Service other than Program Audio and Video, flat rated Switched Access Service and Digital Subscriber Line Access Service rate elements (Cont'd)
 - (c) Multiplexed Services

For multiplexed services, the monthly charge shall be the total of all the monthly rate element charges associated with that portion of the service that is inoperative. When the facility which is multiplexed or the multiplexer itself is inoperative, the monthly charge shall be the total of all the monthly rate element charges associated with the service to the hub and any individual services from the hub. For Special Access, those charges include Channel Termination, Channel Mileage, and optional features and functions. For Switched Access, those charges include Entrance Facility, Direct Trunked Transport, Multiplexing and optional features and functions such as Add/Drop Multiplexing, Customer Node and Customer Premises Port.

When the service which rides a channel of the multiplexed facility is inoperative, the monthly charge shall be the total of all the monthly rate element charges associated with that portion of the service from the hub or wire center equipped for Add/Drop Multiplexing to a customer premises, Telephone Company central office, WATS office, or Public Packet Data Network Service.

(d) Flat rated Switched Access Service and Digital Subscriber Line Access Service rate elements

> For flat rated Switched Access Service rate elements, the monthly charge shall be the total of all the monthly rate element charges associated with the service (i.e., Entrance Facility, Direct Trunked Transport and Multiplexing).

2. General Regulations (Cont'd)

- 2.4 Payment Arrangements and Credit Allowances (Cont'd)
 - 2.4.4 Credit Allowance for Service Interruptions (Cont'd)
 - (B) When a Credit Allowance Applies (Cont'd)
 - (1) Special Access Service other than Program Audio and Video, flat rated Switched Access Service and Digital Subscriber Line Access Service rate elements (Cont'd)
 - (d) Flat rated Switched Access Service and Digital Subscriber Line Access Service rate elements (Cont'd)

For flat rated Digital Subscriber Line Access Service, the monthly charge shall be the total of the monthly rate element charge for the Digital Subscriber Line Access Service.

(e) Public Packet Data Network Services

For Public Packet Data Network Service rate elements, the monthly charge shall be the total of all monthly rate element charges associated with the service (i.e., Frame Relay Access Connection, Frame Relay Inter-network Connection, End User Port, Inter-network Customer Port, and Permanent Virtual Connections).

2. General Regulations (Cont'd)

- 2.4 Payment Arrangements and Credit Allowances (Cont'd)
 - 2.4.4 Credit Allowance for Service Interruptions (Cont'd)
 - (B) When a Credit Allowance Applies (Cont'd)
 - (2) Program Audio and Video Special Access Services

For Program Audio and Video Special Access Services, no credit shall be allowed for an interruption of less than 30 seconds. The customer shall be credited for an interruption of 30 seconds or more as follows:

- (a) For two-point services, when monthly rates are applicable, the credit shall be at the rate of 1/8640 of the monthly charges for the service for each period of 5 minutes or fraction thereof that the interruption continues.
- (b) For two-point services, when daily rates are applicable, the credit shall be at the rate of 1/288 of the daily charges for the service for each period of 5 minutes or fraction thereof that the interruption continues.
- (c) For multipoint services, when monthly rates are applicable, the credit shall be at the rate of 1/8640 of the monthly charges for each channel termination, channel mileage and optional features and functions that are inoperative for each period of 5 minutes or fraction thereof that the interruption continues.

2. General Regulations (Cont'd)

- 2.4 Payment Arrangements and Credit Allowances (Cont'd)
 - 2.4.4 Credit Allowance for Service Interruptions (Cont'd)
 - (B) When a Credit Allowance Applies (Cont'd)
 - (2) <u>Program Audio and Video Special Access Services</u> (Cont'd)
 - (d) For multipoint services, when daily rates are applicable, the credit shall be at the daily rate of 1/288 of the daily charges for channel termination, channel mileage and optional features and functions that are inoperative for each period of 5 minutes or fraction thereof that the interruption continues.
 - (e) For multipoint services, the credit for the monthly or daily charges includes the charges for the distribution amplifier only when the distribution amplifier is inoperative.
 - (f) When two or more interruptions occur during a period of 5 consecutive minutes, such multiple interruptions shall be considered as one interruption.
 - (3) <u>Switched Access and Directory Assistance</u> Service Usage Rated Elements

For Switched Access Service and Directory Assistance Service, usage rated elements, no credit shall be allowed for an interruption of less than 24 hours. The customer shall be credited for an interruption of 24 hours or more at the rate of 1/30 of any applicable monthly rate or assumed minutes of use charge for each period of 24 hours or major fraction thereof that the interruption continues.

2. General Regulations (Cont'd)

- 2.4 Payment Arrangements and Credit Allowances (Cont'd)
 - 2.4.4 Credit Allowance for Service Interruptions (Cont'd)
 - (B) When a Credit Allowance Applies (Cont'd)
 - (4) Credit Allowances Cannot Exceed Monthly Rate

The credit allowance(s) for an interruption or for a series of interruptions shall not exceed any monthly rate for the service interrupted in any one monthly billing period.

(C) When a Credit Allowance Does Not Apply

No credit allowance will be made for:

- (1) Interruptions caused by the negligence of the customer.
- (2) Interruptions of a service due to the failure of equipment or systems provided by the customer or others.
- (3) Interruptions of a service during any period in which the Telephone Company is not afforded access to the premises where the service is terminated.
- (4) Interruptions of a service when the customer has released that service to the Telephone Company for maintenance purposes, to make rearrangements, or for the implementation of an order for a change in the service during the time that was negotiated with the customer prior to the release of that service. Thereafter, a credit allowance as set forth in (B) preceding applies.

2. General Regulations (Cont'd)

- 2.4 Payment Arrangements and Credit Allowances (Cont'd)
 - 2.4.4 Credit Allowance for Service Interruptions (Cont'd)
 - (C) When a Credit Allowance Does Not Apply (Cont'd)
 - (5) Interruptions of a service which continue because of the failure of the customer to authorize replacement of any element of special construction. The period for which no credit allowance is made begins on the seventh day after the customer receives the Telephone Company's written notification of the need for such replacement and ends on the day after receipt by the Telephone Company of the customer's written authorization for such replacement.
 - (6) Periods when the customer elects not to release the service for testing and/or repair and continues to use it on an impaired basis.
 - (7) An interruption or a group of interruptions, resulting from a common cause, that would result in credit in an amount less than one dollar.
 - (D) <u>Use of an Alternative Service Provided by the</u> <u>Telephone Company</u>

Should the customer elect to use an alternative service provided by the Telephone Company during the period that a service is interrupted, the customer must pay the tariffed rates and charges for the alternative service used.

2. General Regulations (Cont'd)

- 2.4 Payment Arrangements and Credit Allowances (Cont'd)
 - 2.4.4 Credit Allowance for Service Interruptions (Cont'd)
 - (E) Temporary Surrender of a Service (Cont'd)

In certain instances, the customer may be requested by the Telephone Company to surrender a service for purposes other than maintenance, testing or activity relating to a service order. If the customer consents, a credit allowance will be granted. The credit allowance will be 1/1440 of the monthly rate for each period of 30 minutes or fraction thereof that the service is surrendered. In no case will the credit allowance exceed the monthly rate for the service surrendered in any one monthly billing period.

2.4.5 Re-establishment of Service Following Fire, Flood or Other Occurrence

(A) Nonrecurring Charges Do Not Apply

Charges do not apply for the re-establishment of service following a fire, flood or other occurrence attributed to an Act of God provided that:

- The service is of the same type as was provided prior to the fire, flood or other occurrence.
- (2) The service is for the same customer.
- (3) The service is at the same location on the same premises.
- (4) The re-establishment of service begins within 60 days after Telephone Company service is available. (The 60 day period may be extended a reasonable period if the renovation of the original location on the premises affected is not practical within the allotted time period).

2. General Regulations (Cont'd)

- 2.4 Payment Arrangements and Credit Allowances (Cont'd)
 - 2.4.5 <u>Re-establishment of Service Following Fire, Flood or</u> Other Occurrence (Cont'd)
 - (B) Nonrecurring Charges Apply

Nonrecurring Charges apply for establishing service at a different location on the same premises or at a different premises pending re-establishment of service at the original location.

2.4.6 Title or Ownership Rights

The payment of rates and charges by customers for the services offered under the provisions of this tariff does not assign, confer or transfer title or ownership rights to proposals or facilities developed or utilized, respectively, by the Telephone Company in the provision of such services.

2.4.7 Access Services Provided By More Than One Telephone Company

When an Access Service is provided by more than one Telephone Company, the Telephone Companies involved will mutually agree upon one of the billing methods as set forth in (B) (1) and (2) following based on the service being provided. The Telephone Companies will notify the customer in writing of the billing method being used. The customer will place the order for the service as set forth in 5.3 following dependent upon the billing method.

(A) Non Meet Point Billing/Feature Group A

Non Meet Point Billing under a Revenue Sharing Agreement is the generally accepted billing method for Feature Group A Switched Access Service. At the agreement of the participating Telephone Companies, Meet Point Billing may apply to jointly provided Feature Group A services as set forth in (B) following.

2. General Regulations (Cont'd)

- 2.4 Payment Arrangements and Credit Allowances (Cont'd)
 - 2.4.7 Access Services Provided by More Than One Telephone Company
 - (A) Non Meet Point Billing/Feature Group A (Cont'd)
 - (1) Single Company Billing/Revenue Sharing

All Telephone Companies jointly providing Feature Group A service will receive an order or a copy of the order, from the customer, as specified in 5.3.1(A) following. The telephone company that provides the dial tone will arrange to provide the service, determine the applicable charges and bill the customer for the entire service in accordance with its Access Services tariff as provided for under a Feature Group A Revenue Sharing Agreement.

(B) Meet Point Billing

Meet Point Billing is required when an access service is provided by multiple Telephone Companies for Feature Groups B, C, and D Switched Access Services, Directory Assistance and Special Access. It is optional for Feature Group A Switched Access Service.

Each Telephone Company jointly providing the access service will receive an order or a copy of the order from the customer as specified in 5.3.2 following and arrange to provide the service.

For usage rated access services the access minutes of use will generally be determined by the recording company. Where the recording company is not the Bill Rendering Company, the recording company will provide detailed usage records to the Bill Rendering Company to develop the access minutes.

2. General Regulations (Cont'd)

- 2.4 Payment Arrangements and Credit Allowances (Cont'd)
 - 2.4.7 Access Services Provided by More Than One Telephone Company (Cont'd)
 - (B) Meet Point Billing (Cont'd)

The Bill Rendering Company in a single bill arrangement for Feature Groups B, C, and D Switched Access Services, is normally the end user's end office, for WATS usage the Bill Rendering Company is normally the WATS Serving Office, for Directory Assistance, the Bill Rendering Company is normally the Directory Assistance location. The name of the Bill Rendering Company will be included in the meet point billing notification provided to the customer by all the telephone companies on all meet point billed services.

The non Bill Rendering Company(s) is any Telephone Company(s) in whose territory a segment of the Local Transport or Channel Mileage is provided and/or where the customer's Point of Termination is located.

There are two Meet Point Billing Options, Single Bill and Multiple Bill. These billing options are explained in (1) and (2) following. The Single Bill option is the preferred method. However, when a single bill option can not be agreed to by all telephone companies providing service, the multiple bill option is the default.

Each telephone company must provide meet point billing notification to the customer, in writing, when new service is ordered or thirty days prior to changing an existing meet point arrangement. The notification should include the following:

2. General Regulations (Cont'd)

- 2.4 Payment Arrangements and Credit Allowances (Cont'd)
 - 2.4.7 Access Services Provided by More Than One Telephone Company (Cont'd)
 - (B) Meet Point Billing (Cont'd)
 - The Meet Point Billing Option that will be used,
 - The Telephone Company(s) that will render the bill(s),
 - The Telephone Company(s) to whom payment(s) should be remitted, and
 - The Telephone Company(s) that will provide the bill inquiry function.

A Telephone Company that renders a meet point bill, the Bill Rendering Company, will render the bill in accordance with the industry standards as described in the Multiple Exchange Carrier Access Billing (MECAB) Guidelines and the Multiple Exchange Carrier Ordering and Design (MECOD) Guidelines. The bill will include cross reference(s) to the other telephone Company(s) providing service and common circuit identifiers. Should a billing dispute arise, the terms and conditions of the Bill Rendering company will apply.

(1) Single Bill Option

The single bill option allows the customer to receive one bill for access services that are provided by more than one company. The single bill option provides the following three billing alternatives:

- Single Bill/Multiple Tariff
- Single Bill/Pass Through Billing, and
- Single Bill/Single Tariff

These options are described following in (a), (b) and (c) respectively.

2. General Regulations (Cont'd)

- 2.4 Payment Arrangements and Credit Allowances (Cont'd)
 - 2.4.7 Access Services Provided by More Than One Telephone Company (Cont'd)
 - (B) Meet Point Billing (Cont'd)
 - (1) Single Bill Option (Cont'd)
 - (a) Single Bill/Multiple Tariff

The single bill/multiple tariff bill is prepared by the Bill Rendering Company but reflects all rates and charges for each connecting company's part of the service based on each company's access tariff.

The Bill Rendering Company will:

- determine and include all recurring and nonrecurring rates and charges for each involved Telephone Company;
- identify each involved Telephone Company's rates and charges separately on the bill;
- forward the bill to the customer and provide a copy of the bill or other substantiation of the charges to the connecting Telephone Companies; and
- advise the customer how to remit the payment, either directly to each Telephone Company involved in the provision of this meet point billed service, or, as a single payment made to the Bill Rendering Company. If payments are to be sent directly to the Bill Rendering Company, the non Bill Rendering Company(s) will provide the customer with written authorization for the payment arrangement.

2. General Regulations (Cont'd)

- 2.4 Payment Arrangements and Credit Allowances (Cont'd)
 - 2.4.7 Access Services Provided by More Than One Telephone <u>Company</u> (Cont'd)
 - (B) Meet Point Billing (Cont'd)
 - (1) Single Bill Option (Cont'd)
 - (b) Single Bill/Pass-Through Billing

The single bill/pass-through bill is compiled by the Bill Rendering Company. Each Telephone Company will prepare a bill for its portion of the access service and forward it to the Bill Rendering Company. Normally, these connecting telephone company bills are forwarded to the Bill Rendering Company without usage to eliminate possible delays.

Each non Bill Rendering Company will:

- prepare its own bill;
- determine its rates and charges for Local Transport, Directory Transport and/or Channel Mileage as set forth in (3) following;
- determine and include all applicable recurring and nonrecurring rates and charges of its access tariff; and
- forward the bill to the Bill Rendering Company for the meet point access service.

2. General Regulations (Cont'd)

- 2.4 Payment Arrangements and Credit Allowances (Cont'd)
 - 2.4.7 Access Services Provided by More Than One Telephone Company (Cont'd)
 - (B) Meet Point Billing (Cont'd)
 - (1) Single Bill Option (Cont'd)
 - (b) Single Bill/Pass-Through Billing (Cont'd)

The Bill Rendering Company will:

- apply usage data, when needed, to the bills and calculate the charges;
- combine all the bills of the involved Telephone Companies providing the meet point access service;
- forward the bill to the customer; and
- advise the customer how to remit the payment, either directly to each Telephone Company involved in the provision of this meet point billed service; or, as a single payment made to the Bill Rendering Company. If payments are to be sent directly to the Bill Rendering Company, the non Bill Rendering Company(s) will provide the customer with written authorization for the payment arrangement.

2. General Regulations (Cont'd)

- 2.4 Payment Arrangements and Credit Allowances (Cont'd)
 - 2.4.7 Access Services Provided by More Than One Telephone Company (Cont'd)
 - (B) Meet Point Billing (Cont'd)
 - (1) Single Bill Option (Cont'd)
 - (c) Single Bill/Single Tariff

The single bill/single tariff bill provides a meet point bill that is billed completely at the Billing Rendering Company's tariff rates and regulations.

The Bill Rendering Company will:

- determine and include on the access bill all usage data and all other recurring and nonrecurring rates and charges per its access tariff; and
- forward the bill to the customer.

The customer will remit the payment to the Bill Rendering Company.

(2) Multiple Bill Option

Under the Multiple Bill Option each company providing the access service will render an access bill to the customer for its portion of the service based on its access tariff rates and regulations. For switched access Multiple bills, the end office company is generally the Initial Billing Company (IBC). The IBC is the company that calculates the access minutes to be billed to the customer and provides this data to each connecting company providing service, i.e., the Subsequent Billing Company(s). Each company, IBC and SBC, will:

2. General Regulations (Cont'd)

- 2.4 Payment Arrangements and Credit Allowances (Cont'd)
 - 2.4.7 Access Services Provided by More Than One Telephone Company (Cont'd)
 - (B) Meet Point Billing (Cont'd)
 - (2) Multiple Bill Option (Cont'd)
 - prepare its own bill;
 - determine its charge(s) for Local Transport, Directory Transport, and/or Channel Mileage as set forth in (3) following;
 - determine and include all recurring and nonrecurring rates and charges of its access tariff;
 - reflect its Billing Account Reference (BAR) and all connecting company Billing Account Cross Reference (BACR) code(s);
 - forward its bill to the customer.

The customer will remit payment directly to each Bill Rendering Company.

(3) Determination of Meet Point Billed Local Transport, Directory Transport and Channel Mileage Charges

> Each Telephone Company's portion of the Local Transport, Directory Transport and Channel Mileage will be developed as follows:

(a) Determine the appropriate Local Transport or Channel Mileage by computing the number of airline miles between the Telephone Company premises (end office, access tandem or serving wire centers for

2. General Regulations (Cont'd)

- 2.4 Payment Arrangements and Credit Allowances (Cont'd)
 - 2.4.7 Access Services Provided by More Than One Telephone Company (Cont'd)
 - (B) Meet Point Billing (Cont'd)
 - (3) Determination of Meet Point Billed Local Transport, Directory Transport and Channel Mileage Charges (Cont'd)
 - (a) (Cont'd) Switched Access or serving wire centers for Special Access) using the V&H method set forth respectively in 6.4.6 and 7.2.5 following.
 - (b) Determine the billing percentage (BP), as determined by the Telephone Company, which represents the portion of the service provided by each Telephone Company.
 - (c) For Feature Groups A, B, C and D Tandem
 Switched Transport
 - multiply the number of originating and terminating access minutes of use routed over the facility times the number of airline miles, as set forth in (a) preceding, times the BP for each Telephone Company, as set forth in (b) preceding, times the Tandem Switched Facility rate;
 - multiply the Tandem Switched Termination rate times the number of originating and terminating access minutes routed over the facility.
 - When a tandem office is located within the operating territory of the Telephone Company, multiply the Tandem Switching rate times the number of originating and terminating access minutes that are switched at the tandem.

2. General Regulations (Cont'd)

- 2.4 Payment Arrangements and Credit Allowances (Cont'd)
 - 2.4.7 Access Services Provided by More Than One Telephone Company (Cont'd)
 - (B) Meet Point Billing (Cont'd)
 - (3) Determination of Meet Point Billed Local Transport, Directory Transport and Channel Mileage Charges (Cont'd)
 - (c) (Cont'd)
 The Tandem Switched Termination rate is
 applied as set forth in 6.1.3(A) following.
 The Switched Access Nonrecurring Charges
 are applied as set forth in 6.4.1(B)
 following. (Note: The BP is not applied
 to the Switched Access Tandem Switched
 Termination rate or any Nonrecurring
 Charge.)
 - (d) For Feature Groups A, B, C, and D Direct Trunked Transport:
 - multiply the number of airline miles, as set forth in (a) preceding, times the BP for each Telephone Company, as set forth in (b) preceding, times the Direct Trunked Facility rate.
 - The Direct Trunked Termination rate is applied as set forth in 6.1.3(A) following. The Switched Access Nonrecurring Charges are applied as set forth in 6.4.1(B) following. (Note: The BP is not applied to either the Switched Access Direct Trunked Termination rate or any Nonrecurring Charge.)

2. General Regulations (Cont'd)

- 2.4 Payment Arrangements and Credit Allowances (Cont'd)
 - 2.4.7 Access Services Provided by More Than One Telephone Company (Cont'd)
 - (B) Meet Point Billing (Cont'd)
 - (3) Determination of Meet Point Billed Local Transport, Directory Transport and Channel Mileage Charges (Cont'd)
 - (e) For Feature Groups A, B, C, and D.
 - When the end office (which may be a Remote Switching Module or WATS Serving Office) is located within the operating territory of the Telephone Company, if applicable, multiply the Transport Interconnection Charge rate times the number of originating and terminating access minutes that are switched at the end office.
 - When the Entrance Facility and/or Multiplexing equipment is located within the Telephone Company's operating territory the Entrance Facility and/or Multiplexing charge will apply.
 - The Billing Percentage (BP) is not applicable to the Transport Interconnection charge, Entrance Facility or Multiplexer.
 - (f) For Special Access, multiply the number of airline miles, as set forth in (a) preceding, times the BP for each Telephone Company, as set forth in (b) preceding, times the Channel Mileage Facility rate and add the Channel Mileage Termination rate.

2. General Regulations (Cont'd)

- 2.4 Payment Arrangements and Credit Allowances (Cont'd)
 - 2.4.7 Access Services Provided by More Than One Telephone Company (Cont'd)
 - (B) Meet Point Billing (Cont'd)
 - (3) Determination of Meet Point Billed Local Transport, Directory Transport and Channel Mileage Charges (Cont'd)
 - (f) (Cont'd)
 The Special Access Channel Mileage
 Termination rate and nonrecurring charges
 are applied as set forth in 7.2.1(B)(2) and
 7.2.2(C) following. (Note: The BP is not
 applied to either the Channel Mileage
 Termination Recurring Rate or any
 Nonrecurring Charge.)
 - (g) For Directory Assistance Service, multiply the Directory Transport rate times the number of directory assistance calls times the BP for each Telephone Company, as set forth in (b) preceding.

The Directory Assistance Nonrecurring charge is applied as set forth in 9.4.1(B) following. (Note: The BP is not applied to any Nonrecurring Charge.)

(h) When three or more Telephone Companies are involved in providing an Access Service, the intermediate Telephone Company(s) will determine the charges as set forth in (c) through (g) preceding. Additionally, when a segment of the Tandem Switched Facility, Direct Trunked Facility or Channel Mileage Facility is measured to the intermediate office(s), the Tandem Switched Termination, Direct Trunked Termination or Channel Mileage Termination rates are also applied at the intermediate Telephone Company(s) office(s).

- 2. <u>General Regulations</u> (Cont'd)
 - 2.4 RESERVED FOR FUTURE USE

- 2. <u>General Regulations</u> (Cont'd)
 - 2.4 RESERVED FOR FUTURE USE

- 2. <u>General Regulations</u> (Cont'd)
 - 2.4 RESERVED FOR FUTURE USE

- 2. <u>General Regulations</u> (Cont'd)
 - 2.4 RESERVED FOR FUTURE USE

- 2. <u>General Regulations</u> (Cont'd)
 - 2.4 RESERVED FOR FUTURE USE

- 2. <u>General Regulations</u> (Cont'd)
 - 2.4 RESERVED FOR FUTURE USE

2. General Regulations (Cont'd)

2.5 <u>Connections</u>

Equipment and systems (i.e., terminal equipment, multiline terminating systems and communications systems) may be connected with Switched, Digital Subscriber Line, Special, and Public Packet Data Network Access Services furnished by the Telephone Company.

2. General Regulations (Cont'd)

2.6 Definitions

Certain terms used herein are defined as follows:

800 Data Base Access Service

The term "800 Data Base Access Service" denotes a service which uses a data base system to identify 800 access customers on a 10digit basis. For purposes of administering the rules and regulations set forth in this tariff regarding the provision of 800 Database Access, except where otherwise specified, 800 Database Access Service shall include the following service access codes 800, 888, 877, 866, 855, 844, 833, and 822.

800 Series

The term 800 series denotes the service access codes of 800, 888, 877, 866, 855, 844, 833, and 822.

Access Code

The term "Access Code", with the exception of Feature Group B (FGB) with an Abbreviated Dial Arrangement (ADA), denotes a uniform access code assigned by the Telephone Company to an individual customer in the form 101XXXX and 950-XXXX. Access codes for FGB with an ADA are explained in 6.9.2 following.

Access Minutes

For the purpose of calculating chargeable usage, the term "Access Minutes" denotes customer usage of exchange facilities in the provision of interstate or foreign service. On the originating end of an interstate or foreign call, usage is measured from the time the originating end user's call is delivered by the Telephone Company to and acknowledged as received by the customer's facilities connected with the originating exchange. On the terminating end of an interstate or foreign call, usage is measured from the time the call is received by the end user in the terminating exchange. Timing of usage at both originating and terminating ends of an interstate or foreign call shall terminate when the calling or called party disconnects, whichever event is recognized first in the originating and terminating exchanges, as applicable.

Access Tandem

The term "Access Tandem" denotes a Telephone Company or centralized equal access provider switching system that provides a concentration and distribution function for originating or terminating traffic between end offices and a customer designated premises.

2. General Regulations (Cont'd)

2.6 Definitions (Cont'd)

Add/Drop Multiplexing

The term "Add/Drop Multiplexing" denotes a multiplexing function offered in connection with SONET that allows lower level signals to be added or dropped from a high speed optical carrier channel in a wire center. The connection to the add/drop multiplexer is via a channel to a Central Office Port at a specific digital speed (i.e., DS3, DS1, etc.).

Aggregator

The term "Aggregator" denotes any entity that, in the ordinary course of its operations, makes telephones available to the public or to transient users of its premises, for interstate telephone calls using a provider of operator services.

Answer/Disconnect Supervision

The term "Answer/Disconnect Supervision" denotes the transmission of the switch trunk equipment supervisory signal (off-hook or onhook) to the customer's point of termination as an indication that the called party has answered or disconnected.

Asymmetric Digital Subscriber Line (ADSL)

The term "Asymmetric Digital Subscriber Line (ADSL)" denotes an access technology that allows voice and high speed data to be sent simultaneously over local exchange service copper facilities. ADSL supports data rates of up to 1.544 Mbps when receiving data (downstream rate) and up to 256 kbps when sending data (upstream rate).

2. General Regulations (Cont'd)

2.6 Definitions (Cont'd)

Attenuation Distortion

The term "Attenuation Distortion" denotes the difference in loss at specified frequencies relative to the loss at 1004 Hz, unless otherwise specified.

Balance (100 Type) Test Line

The term "Balance (100 Type) Test Line" denotes an arrangement in an end office which provides for balance and noise testing.

Bit

The term "Bit" denotes the smallest unit of information in the binary system of notation.

2. General Regulations (Cont'd)

2.6 Definitions (Cont'd)

Business Day

The term "Business Day" denotes the times of day that a company is open for business. Generally, in the business community, these are 8:00 or 9:00 a.m. to 5:00 or 6:00 p.m., respectively, with an hour for lunch, Monday through Friday, resulting in a standard forty (40) hour work week.

Busy Hour Minutes of Capacity (BHMC)

The term "Busy Hour Minutes of Capacity (BHMC)" denotes the customer specified maximum amount of Switched Access Service and/or Directory Assistance Service access minutes the customer expects to be handled in an end office switch during any hour in an 8:00 a.m. to 11:00 p.m. period for the Feature Group and/or Directory Assistance Service ordered. This customer specified BHMC quantity is the input data the Telephone Company uses to determine the number of transmission paths for the Feature Group and/or Directory Assistance Service ordered.

Call

The term "Call" denotes a customer attempt for which complete address information (e.g., 0-, 911, or 10 digits) is provided to the serving dial tone office.

Carrier Identification Code (CIC)

The term "Carrier Identification Code (CIC)" denotes a numeric code assigned by the North American Numbering Plan (NANP) Administrator for the provisioning of Feature Group B or Feature Group D Switched Access Services. The numeric code is unique to each carrier and is used by the Telephone Company to route switched access traffic to the Customer Designated Premises.

Carrier or Common Carrier

See Interexchange Carrier.

2. General Regulations (Cont'd)

2.6 Definitions (Cont'd)

CCS

The term "CCS" denotes a hundred call seconds, which is a standard unit of traffic load that is equal to 100 seconds of usage or capacity of a group of servers (e.g., trunks).

Central Office

See End Office.

Central Office Maintenance Technician

The term "Central Office Maintenance Technician" denotes a Telephone Company employee who performs installation and/or repair work, including testing and trouble isolation, within the Telephone Company Central Office.

Central Office Prefix

The term "Central Office Prefix" denotes the first three digits (NXX) of the seven digit telephone number assigned to a customer's Telephone Exchange Service when dialed on a local basis.

Channel(s)

The term "Channel(s)" denotes an electrical or photonic, in the case of fiber optic-based transmission systems, communications path between two or more points of termination.

Channel Service Unit

The term "Channel Service Unit" denotes equipment which performs one or more of the following functions: termination of a digital facility, regeneration of digital signals, detection and/or correction of signal format error, and remote loop back.

Channelize

The term "Channelize" denotes the process of multiplexingdemultiplexing wider bandwidth or higher speed channels into narrower bandwidth or lower speed channels.

2. General Regulations (Cont'd)

2.6 Definitions (Cont'd)

Clear Channel Capability

The term "Clear Channel Capability" denotes the ability to transport twenty-four 64 Kbps over a DS1 Mbps High Capacity service via a B8ZS line code format.

C-Message Noise

The term "C-Message Noise" denotes the frequency weighted average noise within an idle voice channel. The frequency weighting, called C-message, is used to simulate the frequency characteristic of the 500-type telephone set and the hearing of the average subscriber.

C-Notched Noise

The term "C-Notched Noise" denotes the C-message frequency weighted noise on a voice channel with a holding tone, which is removed at the measuring end through a notch (very narrow band) filter.

Committed Information Rate

The term "Committed Information Rate" denotes the transmission speed specified by the customer at which the Frame Relay Access Service network commits to transfer data between two ports.

Common Channel Signaling

The term "Common Channel Signaling" (CCS) denotes a high speed packet switched communications network which is separate (out of band) from the public packet switched and message networks. Its purpose is to carry addressed signaling messages for individual trunk circuits and/or database related services between Signaling Points in the CCS network.

Common Line

The term "Common Line" denotes a line, trunk, pay telephone line or other facility provided under the general and/or local exchange service tariffs of the Telephone Company, terminated on a central office switch. A common line-residence is a line or trunk provided under the residence regulations of the general and/or local exchange service tariffs. A common line-business is a line provided under the business regulations of the general and/or local exchange service tariffs.

2. General Regulations (Cont'd)

2.6 Definitions (Cont'd)

Communications System

The term "Communications System" denotes channels and other facilities which are capable of communications between terminal equipment provided by other than the Telephone Company.

Customer(s)

The term "Customer(s)" denotes any individual, partnership, association, joint-stock company, trust, corporation, or governmental entity or other entity which subscribes to the services offered under this tariff, including both Interexchange Carriers (ICs) and End Users.

Customer Node

The term "Customer Node" denotes Telephone Company provided equipment located at a customer designated premises that terminates a high speed optical channel.

2. General Regulations (Cont'd)

2.6 Definitions (Cont'd)

Customer Designated Premises

The term "Customer Designated Premises" denotes the premises specified by the customer for the provision of Access Service.

Data Transmission (107 Type) Test Line

The term "Data Transmission (107 Type) Test Line" denotes an arrangement which provides for a connection to a signal source which provides test signals for one-way testing of data and voice transmission parameters.

Decibel

The term "Decibel" denotes a unit used to express relative difference in power, usually between acoustic or electric signals, equal to ten (10) times the common logarithm of the ratio of two signal powers.

Decibel Reference Noise C-Message Weighting

The term "Decibel Reference Noise C-Message Weighting" denotes noise power measurements with C-Message Weighting in decibels relative to a reference 1000 Hz tone of 90 dB below 1 milliwatt.

Decibel Reference Noise C-Message Referenced to 0

The term "Decibel Reference Noise C-Message Referenced to 0" denotes noise power in "Decibel Reference Noise C-Message Weighting" referred to or measured at a zero transmission level point.

Detail Billing

The term "Detail Billing" denotes the listing of each message and/or rate element for which charges to a customer are due on a bill prepared by the Telephone Company.

Digital Subscriber Line (DSL)

The term "Digital Subscriber Line (DSL)" denotes an access technology that allows simultaneous voice and high speed data to be sent over local exchange service copper facilities.

Digital Switched 56 Service

A switched access optional feature available with Feature Group C and Feature Group D Access, which provides for data transmission at up to 56 Kilobits per second.

2. General Regulations (Cont'd)

2.6 Definitions (Cont'd)

Direct-Trunked Transport

The term "Direct-Trunked Transport" denotes transport from the serving wire center to the end office or from the serving wire center to the access tandem on circuits dedicated to the use of a single customer.

Directory Assistance (Interstate)

The term "Directory Assistance" denotes the provision of telephone numbers by a Telephone Company operator when the operator location is accessed by a customer by dialing NPA + 555-1212 or 555-1212.

Directory Assistance Location (Interstate)

The term "Directory Assistance Location" denotes a Telephone Company office where telephone company equipment first receives the Directory Assistance call from the customer's end user and selects the first operator position to respond to the Directory Assistance call.

Dual Tone Multifrequency Address Signaling

The term "Dual Tone Multifrequency Address Signaling" denotes a type of signaling that is an optional feature of Switched Access Feature Group A. It may be utilized when Feature Group A is being used in the terminating direction (from the point of termination with the customer to the local exchange end office). An office arranged for Dual Tone Multifrequency Signaling would expect to receive address signals from the customer in the form of Dual Tone Multifrequency signals.

Echo Control

The term "Echo Control" denotes the control of reflected signals in a telephone transmission path.

Echo Path Loss

The term "Echo Path Loss" denotes the measure of reflected signal at a 4-wire point of interface without regard to the send and receive Transmission Level Point.

Echo Return Loss

The term "Echo Return Loss" denotes a frequency weighted measure of return loss over the middle of the voiceband (approximately 500 to 2500 Hz), where talker echo is most annoying.

2. General Regulations (Cont'd)

2.6 Definitions (Cont'd)

Effective 2-Wire

The term "Effective 2-Wire" denotes a condition which permits the simultaneous transmission in both directions over a channel, but it is not possible to insure independent information transmission in both directions. Effective 2-wire channels may be terminated with 2-wire or 4-wire interfaces.

Effective 4-Wire

The term "Effective 4-Wire" denotes a condition which permits the simultaneous independent transmission of information in both directions over a channel. The method of implementing effective 4-wire transmission is at the discretion of the Telephone Company (physical, time domain, frequency-domain separation or echo cancellation techniques). Effective 4-wire channels may be terminated with a 2-wire interface at the customer's premises. However, when terminated 2-wire, simultaneous independent transmission cannot be supported because the two wire interface combines the transmission paths into a single path.

End Office

The term "End Office" denotes a local Telephone Company switching system where Telephone Exchange Service customer station loops are terminated for purposes of interconnection to each other and to trunks. This term includes Remote Switching Modules/Systems served by a Host Central Office in a different wire center.

End User

The term "End User" means any customer of an interstate or foreign telecommunications service that is not a carrier, except that a carrier other than a telephone company shall be deemed to be an "end user" when such carrier uses a telecommunications service for administrative purposes, and a person or entity that offers telecommunications service exclusively as a reseller shall be deemed to be an "end user" if all resale transmissions offered by such reseller originate on the premises of such reseller.

2. General Regulations (Cont'd)

2.6 Definitions (Cont'd)

Enhanced Service

The term "Enhanced Service", as defined in Part 64 of the F.C.C.'s Rules and Regulations, are services "...offered over common carrier transmission facilities used in interstate communications, which employ computer processing applications that act on the format, content, code, protocol or similar aspects of the subscriber's transmitted information; provide the subscriber additional, different, or restructured information; or involve subscriber interaction with stored information."

Entrance Facility

The term "Entrance Facility" denotes a Switched Access Service dedicated Local Transport facility between the customer's serving wire center and the customer designated premises.

Entry Switch

See First Point of Switching.

Envelope Delay Distortion

The term "Envelope Delay Distortion" denotes a measure of the linearity of the phase versus frequency of a channel.

Equal Level Echo Path Loss

The term "Equal Level Echo Path Loss" (ELEPL) denotes the measure of Echo Path Loss (EPL) at a 4-wire interface which is corrected by the difference between the send and receive Transmission Level Point (TLP). [ELEPL = EPL - TLP (send) + TLP (receive)].

2. General Regulations (Cont'd)

2.6 Definitions (Cont'd)

Exchange

The term "Exchange" denotes a unit generally smaller than a local access and transport area, established by the Telephone Company for the administration of communications service in a specified area which usually embraces a city, town or village and its environs. It consists of one or more central offices together with the associated facilities used in furnishing communications service within that area. The exchange includes any Extended Area Service area that is an enlargement of a Telephone Company's exchange area to include nearby exchanges. One or more designated exchanges comprise a given local access and transport area.

Exit Message

The term "Exit Message" denotes an SS7 message sent to an end office by the Telephone Company's tandem switch to mark the Carrier Connect Time when the Telephone Company's tandem switch sends an Initial Address Message to an interexchange customer.

2. General Regulations (Cont'd)

2.6 Definitions (Cont'd)

Expected Measured Loss

The term "Expected Measured Loss" denotes a calculated loss which specifies the end-to- 1004-Hz loss on a terminated test connection between two readily accessible manual or remote test points. It is the sum of the inserted connection loss and test access loss including any test pads.

Extended Area Service

See Exchange.

Extended PVC

The term "Extended PVC" denotes the interconnection of a port on a Telephone Company's frame relay network with a port on another interconnected Telephone Company's frame relay network.

First Point of Switching

The term "First Point of Switching" denotes the first Telephone Company or centralized equal access provider location at which switching occurs on the terminating path of a call proceeding from the customer designated premises to the terminating end office and, at the same time, the last Telephone Company or centralized equal access provider location at which switching occurs on the originating path of a call proceeding from the originating end office to the customer designated premises.

Frame

The term "Frame" denotes a group of data bits in a specific format, which enables network equipment to recognize the meaning and purpose of the specific bits.

Frame Relay Access Connection

The Term "Frame Relay Access Connection" denotes the physical facility, including the associated port, between the end user's data terminal equipment and the Telephone Company's frame relay switch.

2. General Regulations (Cont'd)

2.6 Definitions (Cont'd)

Frame Relay Access Service

The term "Frame Relay Access Service" denotes a medium-speed, connection-oriented packet-switched data service that allows for the interconnection of Local Area Networks or other compatible customer premises equipment for the purpose of connecting to an interstate frame relay network.

Frame Relay End User Port

The term "Frame Relay End User Port" denotes the physical location in the Telephone Company switching office where the Special Access facility of the customer connects to the Frame Relay Access Service network. It specifies how a frame relay switch sends and receives data from a frame relay end user customer's LAN or other compatible CPE devices.

Frame Relay Inter-network Connection

The term "Frame Relay Inter-network Connection" denotes the physical facility, including the associated port, between the access customer's frame relay network and the Telephone Company's frame relay switch.

Frame Relay Inter-network Customer Port

The term "Frame Relay Inter-network Customer Port" denotes the physical location in the Telephone Company switching office where the access customer's Special Access facility connects to the Telephone Company's Frame Relay Access Service network. It specifies how a frame relay switch sends and receives data from a frame relay access customer's network.

Frequency Shift

The term "Frequency Shift" denotes the change in the frequency of a tone as it is transmitted over a channel.

2. General Regulations (Cont'd)

2.6 Definitions (Cont'd)

Grandfathered

The term "Grandfathered" denotes Terminal Equipment, Multiline Terminating Systems and Protective Circuitry directly connected to the facilities utilized to provide services under the provisions of this tariff, and which are considered grandfathered under Part 68 of the F.C.C.'s Rules and Regulations.

Host Central Office

The term "Host Central Office" denotes an electronic local Telephone Company End Office where Telephone Exchange Service customer station loops are terminated for purposes of interconnection to each other and to trunks. Additionally, this type of End Office contains the central call processing functions which service itself and its Remote Switching Modules/Systems.

Hub

The term "Hub" denotes a wire center at which bridging or multiplexing functions are performed for customers served out of any wire center.

2. General Regulations (Cont'd)

2.6 Definitions (Cont'd)

Immediately Available Funds

The term "Immediately Available Funds" denotes a corporate or personal check drawn on a bank account and funds which are available for use by the receiving party on the same day on which they are received and include U.S. Federal Reserve bank wire transfers, U.S. Federal Reserve notes (paper cash), U.S. coins, U.S. Postal Money Orders and New York Certificates of Deposit.

Impedance Balance

The term "Impedance Balance" denotes the method of expressing Echo Return Loss and Singing Return Loss at a 4-wire interface whereby the gains and/or loss of the 4-wire portion of the transmission path, including the hybrid, are not included in the specification.

Impulse Noise

The term "Impulse Noise" denotes any momentary occurrence of the noise on a channel over a specified level threshold. It is evaluated by counting the number of occurrences which exceed the threshold.

Individual Case Basis

The term "Individual Case Basis" denotes a condition in which the regulations, if applicable, rates and charges for an offering under the provisions of this tariff are developed based on the circumstances in each case.

Initial Address Message

The term "Initial Address Message" denotes an SS7 message sent in the forward direction to initiate trunk set up, reserve an outgoing trunk and process the information about that trunk along with other data relating to the routing and handling of the call to the next switch.

Inserted Connection Loss

The term "Inserted Connection Loss" denotes the 1004 Hz power difference (in dB) between the maximum power available at the originating end and the actual power reaching the terminating end through the inserted connection.

2. General Regulations (Cont'd)

2.6 Definitions (Cont'd)

Installation and Repair Technician

The term "Installation and Repair Technician" denotes a Telephone Company employee who performs installation and/or repair work, including testing and trouble isolation, outside of the Telephone Company Central Office and generally at the customer designated premises.

Interexchange Carrier (IC) or Interexchange Common Carrier

The terms "Interexchange Carrier" (IC) or "Interexchange Common Carrier" denotes any individual, partnership, association, joint- stock company, trust, governmental entity or corporation engaged for hire in interstate or foreign communication by wire or radio, between two or more exchanges.

Intermediate Hub

The term "Intermediate Hub" denotes a wire center at which bridging or multiplexing functions are performed only for customers served by that wire center and wire centers that subtend the hub, as specified by the Telephone Company.

Intermodulation Distortion

The term "Intermodulation Distortion" denotes a measure of the nonlinearity of a channel. It is measured using four tones, and evaluating the ratios (in dB) of the transmitted composite four-tone signal power to the second-order products of the tones (R2), and the third-order products of the tones (R3).

Interstate Communications

The term "Interstate Communications" denotes both interstate and foreign communications.

Intrastate Communications

The term "Intrastate Communications" denotes any communications within a state subject to oversight by a state regulatory commission as provided by the laws of the state involved.

2. General Regulations (Cont'd)

2.6 Definitions (Cont'd)

Legal Holiday

The term "Legal Holiday" denotes days other than Saturday or Sunday for which the Telephone Company is normally closed. These include New Year's Day, Independence Day, Thanksgiving Day, Christmas Day and a day when Washington's Birthday, Memorial Day or Columbus Day is legally observed and other locally observed holidays when the Telephone Company is closed.

Line Side Connection

The term "Line Side Connection" denotes a connection of a transmission path to the line side of a local exchange switching system.

Local Access and Transport Area (LATA)

The term "Local Access and Transport Area" denotes a geographic area established for the provision and administration of communications service. It encompasses one or more designated exchanges, which are grouped to serve common social, economic and other purposes.

Local Area Network

The term "Local Area Network" denotes a network permitting the interconnection and intercommunication of a group of computers.

Loss Deviation

The term "Loss Deviation" denotes the variation of the actual loss from the designed value.

Major Fraction Thereof

The term "Major Fraction Thereof" denotes any period of time in excess of 1/2 of the stated amount of time. As an example, in considering a period of 24 hours, a major fraction thereof would be any period of time in excess of 12 hours exactly. Therefore, if a given service is interrupted for a period of thirty-six hours and fifteen minutes, the customer would be given a credit allowance for two twenty-four hour periods for a total of forty-eight hours.

Message

The term "Message" denotes a "call" as defined preceding.

2. General Regulations (Cont'd)

2.6 Definitions (Cont'd)

Milliwatt (102 Type) Test Line

The term "Milliwatt (102 Type) Test Line" denotes an arrangement in an end office which provides a 1004 Hz tone at 0 dBm0 for one-way transmission measurements towards the customer's premises from the Telephone Company end office.

Network Control Signaling

The term "Network Control Signaling" denotes the transmission of signals used in the telecommunications system which perform functions such as supervision (control, status, and charge signals), address signaling (e.g., dialing), calling and called number identifications, rate of flow, service selection error control and audible tone signals (call progress signals indicating re-order or busy conditions, alerting, coin denominations, coin collect and coin return tones) to control the operation of the telecommunications system.

Nonsynchronous Test Line

The term "Nonsynchronous Test Line" denotes an arrangement in step-bystep end offices which provides operational tests which are not as complete as those provided by the synchronous test lines, but can be made more rapidly.

North American Numbering Plan

The term "North American Numbering Plan" denotes a three-digit area code (Numbering Plan Area - NPA) and a seven-digit telephone number made up of a three-digit Central Office prefix plus a four-digit station number.

Off-hook

The term "Off-hook" denotes the active condition of Switched Access or a Telephone Exchange Service line.

2. General Regulations (Cont'd)

2.6 Definitions (Cont'd)

On-hook

The term "On-hook" denotes the idle condition of Switched Access or a Telephone Exchange Service line.

Open Circuit Test Line

The term "Open Circuit Test Line" denotes an arrangement in an end office which provides an ac open circuit termination of a trunk or line by means of an inductor of several Henries.

Optical Carrier Channel

The term "Optical Carrier Channel" denotes the high speed optical communications path for transporting information utilizing a Synchronous Optical Channel platform. The channel is provided at transmission rates of 155.52 Mbps (OC3) and 622.08 Mbps (OC12).

Optical Carrier Rate (OC-N)

The term "Optical Carrier Rate" denotes the line rate being transmitted on an optical carrier channel. A SONET transmission rate is equivalent to "N" times the OC1 line rate of 51.84 Mbps.

Optical Carrier Rate Concatenated

The term "Optical Carrier Rate Concatenated" denotes the transmission of a combined signal formed by linking together multiple individual signals.

Optical Line Termination

The term "Optical Line Termination" denotes the network interface on the customer designated premises equipment that provides for an optical handoff.

Originating Direction

The term "Originating Direction" denotes the use of access service for the origination of calls from an End User Premises to an IC Premises.

2. General Regulations (Cont'd)

2.6 Definitions (Cont'd)

Pay Telephone

The term "Pay Telephone" denotes a coin or coinless instrument provided in a public or semipublic place where Payphone Service Provider customers can originate telephonic communications and pay the applicable charges by (1) inserting coins into the equipment, or (2) using a credit card, or (3) third party billing the call or (4) calling collect.

2. General Regulations (Cont'd)

2.6 Definitions (Cont'd)

Payphone Service Provider

The term "Payphone Service Provider" denotes an entity that provides pay telephone service, which is the provision of public, semi-public or inmate pay telephone service.

Permanent Virtual Connection (PVC)

The term "PVC" denotes a software defined communications path between two port connections within the Frame Relay Access Service network.

Phase Jitter

The term "Phase Jitter" denotes the unwanted phase variations of a signal.

Point of Termination

The term "Point of Termination" denotes the point of demarcation within a customer-designated premises at which the Telephone Company's responsibility for the provision of Access Service ends.

Premises

The term "Premises" denotes a building or buildings on continuous property (except Railroad Right-of-Way, etc.) not separated by a public highway.

Release Message

The term "Release Message" denotes an SS7 message sent in either direction to indicate that a specific circuit is being released.

Remote Switching Modules/Systems

The term "Remote Switching Modules/Systems" denotes small, remotely controlled electronic end office switches which obtain their call processing capability from an electronic Host Central Office. The Remote Switching Modules/Systems cannot accommodate direct trunks to an IC.

Return Loss

The term "Return Loss" denotes a measure of the similarity between the two impedances at the junction of two transmission paths. The higher the return loss, the higher the similarity.

2. General Regulations (Cont'd)

2.6 Definitions (Cont'd)

Registered Equipment

The term "Registered Equipment" denotes the customer's premises equipment which complies with and has been approved within the Registration Provisions of Part 68 of the F.C.C.'s Rules and Regulations.

Service Access Code

The term "Service Access Code" denotes a 3 digit code in the NPA format which is used as the first three digits of a 10 digit address and which is assigned for special network uses. Whereas NPA codes are normally used for identifying specific geographical areas, certain Service Access Codes have been allocated in the North American Numbering Plan to identify generic services or to provide access capability. Examples of Service Access Codes include the 800 and 900 codes.

Service Switching Point (SSP)

The term "Service Switching Point" denotes an end office or tandem which, in addition to having SS7 and SP capabilities, is also equipped to query centralized data bases.

Serving Wire Center

The term "Serving Wire Center" denotes the wire center from which the customer designated premises would normally obtain dial tone from the Telephone Company.

Seven Digit Manual Test Line

The term "Seven Digit Manual Test Line" denotes an arrangement which allows the Customer to select balance, milliwatt and synchronous test lines by manually dialing a seven digit number over the associated access connection.

Shortage of Facilities or Equipment

The term "Shortage of Facilities or Equipment" denotes a condition which occurs when the Telephone Company does not have appropriate cable, switching capacity, bridging or, multiplexing equipment, etc., necessary to provide the Access Service requested by the customer.

2. General Regulations (Cont'd)

2.6 Definitions (Cont'd)

Short Circuit Test Line

The term "Short Circuit Test Line" denotes an arrangement in an end office which provides for an ac short circuit termination of a trunk or line by means of a capacitor of at least four microfarads.

Signal-to-C-Notched Noise Ratio

The term "Signal-to-C-Notched Noise Ratio" denotes the ratio in dB of a test signal to the corresponding C-Notched Noise.

Signaling Point (SP)

The term "Signaling Point (SP)" denotes an SS7 network interface element capable of originating and terminating SS7 trunk signaling messages.

Signaling Point of Interface (SPOI)

The term "Signaling Point of Interface (SPOI)" denotes the customer designated location where the SS7 signaling information is exchanged between the Telephone Company and the customer.

Signaling Return Loss

The term "Signaling Return Loss" denotes the frequency weighted measure of return loss at the edges of the voiceband (200 to 500 Hz and 2500 to 3200 Hz), where signing (instability) problems are most likely to occur.

Signaling System 7 (SS7)

The term "Signaling System 7 (SS7)" denotes the layered protocol used for standardized common channel signaling in the United States and Puerto Rico.

Signal Transfer Point (STP)

The term "Signal Transfer Point (STP)" denotes a packet switch which provides access to the Telephone Company's SS7 network and performs SS7 message signal routing and screening.

Signal Transfer Point (STP) Port

The term "Signal Transfer Point (STP) Port" denotes the point of termination and interconnection to the STP.

2. General Regulations (Cont'd)

2.6 Definitions (Cont'd)

Special Order

The term "Special Order" denotes an order for a Directory Assistance Service.

Standard PVC

The term "Standard PVC" denotes the connection of ports within the same Telephone Company frame relay network.

Study Area

The term "Study Area" denotes a geographic area within a state in which a Telephone Company operates. This geographic area normally does not cross state lines.

Subtending End Office of an Access Tandem

The term "Subtending End Office of an Access Tandem" denotes an end office that has final trunk group routing through that tandem.

Super Intermediate Hub

The term "Super Intermediate Hub" denotes a wire center at which bridging or multiplexing functions are performed for Customers served by all wire centers in the LATA. A Super Intermediate Hub can be restricted to one or more designated NPAs within a LATA and/or to wire centers that are owned by the same telephone company as the hub. Super Intermediate Hubs and the wire centers they serve are identified by the Telephone Company.

Synchronous Optical Network (SONET)

The term "SONET" denotes a North American Standard for high speed synchronous optical channels having minimum transmission rates of 51.84 Mbps. The standard SONET optical carrier rate of 51.84 Mbps. is called OC1; the equivalent electrical signal rate is called STS-1. SONET standardizes higher transmission bit rates, \Box OCN \Box , as exact multiples of OC1 (N X 51.84 Mbps.). For example, OC3 equals 3 X 51.84 Mbps.

Synchronous Test Line

The term "Synchronous Test Line" denotes an arrangement in an end office which performs marginal operational tests of supervisory and ring-tripping functions.

2. General Regulations (Cont'd)

2.6 Definitions (Cont'd)

Synchronous Transport Signal (STS)

The term "Synchronous Transport Signal" denotes a 51.84 Mbps. electrical signal used within the SONET optical carrier network. The signal consists of the information content and the overhead used by SONET. The overhead is used for controlling, framing and maintaining the STS signal so it can be directly connected to other SONET carrier channels. STS signals are in exact multiples of 51.84 Mbps. (STS-1 is 51.84 Mbps., STS-3 is 155.52 Mbps., etc.).

Tandem Switched Transport

The term "Tandem Switched Transport" denotes transport from the tandem to the end office that is switched at a tandem.

Terminating Direction

The term "Terminating Direction" denotes the use of Access Service for the completion of calls from an IC premises to an End User Premises.

Terminus Hub

The term "Terminus Hub" denotes a wire center at which bridging or multiplexing functions are performed only for Customers served directly by the same wire center.

Throughput

The term "Throughput" denotes the number of data bits successfully transferred in one direction per unit of time.

Transmission Measuring (105 Type) Test Line/Responder

The term "Transmission Measuring (105 Type) Test Line/ Responder" denotes an arrangement in an end office which provides far-end access to a responder and permits two-way loss and noise measurements to be made on trunks from a near end office.

2. General Regulations (Cont'd)

2.6 Definitions (Cont'd)

Transmission Path

The term "Transmission Path" denotes an electrical path capable of transmitting signals within the range of the service offering, e.g., a voice grade transmission path is capable of transmitting voice frequencies within the approximate range of 300 to 3000 Hz. A transmission path is comprised of physical or derived facilities consisting of any form or configuration of plant typically used in the telecommunications industry.

Trunk

The term "Trunk" denotes a communications path connecting two switching systems in a network, used in the establishment of an end-to-end connection.

Trunk Group

The term "Trunk Group" denotes a set of trunks which are traffic engineered as a unit for the establishment of connections between switching systems in which all of the communications paths are interchangeable.

Trunk Side Connection

The term "Trunk Side Connection" denotes the connection of a transmission path to the trunk side of a local exchange switching system.

Two-Wire to Four-Wire Conversion

The term "Two-Wire to Four-Wire Conversion" denotes an arrangement which converts a four-wire transmission path to a two-wire transmission path to allow a four-wire facility to terminate in a twowire entity (e.g., a central office switch).

2. General Regulations (Cont'd)

2.6 Definitions (Cont'd)

V and H Coordinates Method

The term "V and H Coordinates Method" denotes a method of computing airline miles between two points by utilizing an established formula which is based on the vertical and horizontal coordinates of the two points.

WAT<u>S Serving Office</u>

The term "WATS Serving Office" denotes a Telephone Company designated serving wire center where switching, screening and/or recording functions are performed in connection with the closedend of WATS or WATS-type services.

Wireless Switching Center

The term "Wireless Switching Center" (WSC) denotes a Wireless Service Provider (WSP) switching system that is used to terminate wireless stations for purposes of interconnection to each other and to trunks interfacing with the public switched network.

Wire Center

The term "Wire Center" denotes a building in which one or more central offices, used for the provision of Telephone Exchange Services, are located.

3. Carrier Common Line Access Service and Federal Universal Service Charge

The Telephone Company will provide Carrier Common Line Access Service (Carrier Common Line Access) to customers in conjunction with Switched Access Service provided in Section 6. of this tariff or the appropriate Switched Access Service section of other Access Service tariffs.

3.1 General Description

Carrier Common Line Access provides for the use of end users' Telephone Company provided common lines by customers for access to such end users to furnish Interstate Communications.

Premium Access is (1) Switched Access Service provided to customers under this tariff which furnish interstate MTS/WATS, and (2) Switched Access Service in an end office converted to equal access.

Non-Premium Access is Switched Access Service provided in an end office not yet converted to equal access to customers that do not furnish interstate MTS/WATS.

A Special Access Surcharge, as set forth in 17.3.1 following, will apply to interstate special access service provided by the Telephone Company to a customer, in accordance with regulations as set forth in 7.3 following.

- 3. <u>Carrier Common Line Access Service and Federal Universal Service Charge</u> (Cont'd)
 - 3.2 Limitations
 - 3.2.1 Exclusions

Neither a telephone number nor detail billing are provided with Carrier Common Line Access. Additionally, directory listings and intercept arrangements are not included in the rates and charges for Carrier Common Line Access.

3.2.2 Access Groups

All line side connections provided in the same access group will be limited to the same features and operating characteristics.

All trunk side connections provided in the same access group will be limited to the same features and operating characteristics.

3.2.3 WATS Access Lines

Where Switched Access Services are connected with Special Access Services at Telephone Company Designated WATS Serving Offices for the provision of WATS or WATStype Services, Switched Access Service minutes which are carried on that end of the service (i.e., originating minutes for outward WATS and WATS-type services and terminating minutes for inward WATS and WATS-type services) shall not be assessed Carrier Common Line Access per minute charges with the following exception. Carrier Common Line Access per minute charges shall apply when Feature Group A or Feature Group B switched access is ordered from a non-equal access telephone company office that does not have measurement capabilities and the assumed average access minutes, as set forth in the exchange carrier's access tariff, are used.

- 3. <u>Carrier Common Line Access Service and Federal Universal Service Charge</u> (Cont'd)
 - 3.3 Undertaking of the Telephone Company
 - 3.3.1 Provision of Service

Where the customer is provided Switched Access Service under other sections of this or other Access Service tariffs, the Telephone Company will provide the use of Telephone Company common lines by a customer for access to end users at rates and charges as set forth in 17.1.1 following.

3.3.2 Interstate and Intrastate Use

The Switched Access Service provided by the Telephone Company includes the Switched Access Service provided for both interstate and intrastate communications. The Carrier Common Line Access rates and charges as set forth in 17.1.1 following apply to interstate Switched Access Service access minutes in accordance with the rate regulations as set forth in 3.8.4 following (Percent Interstate Use - PIU).

- 3.4 Obligations of the Customer
 - 3.4.1 Switched Access Service Requirement

The Switched Access Service associated with Carrier Common Line Access shall be ordered by the customer under other sections of this tariff.

3.4.2 Supervision

The customer facilities at the premises of the ordering customer shall provide the necessary on-hook and off-hook supervision.

3. <u>Carrier Common Line Access Service and Federal Universal Service Charge</u> (Cont'd)

3.5 Determination of Usage Subject to Carrier Common Line Access Charges

Except as set forth herein, all Switched Access Service provided to the customer will be subject to Carrier Common Line Access charges.

3.5.1 Determination of Jurisdiction

When the customer reports interstate and intrastate use of Switched Access Service, the associated Carrier Common Line Access used by the customer for interstate will be determined as set forth in 3.8.4 following (Percent Interstate Use-PIU).

3.5.2 Cases Involving Usage Recording By the Customer

Where Feature Group C end office switching is provided without Telephone Company recording and the customer records minutes of use used to determine Carrier Common Line Access charges (i.e., Feature Group C operator and calls such as pay telephone sent-paid, operator-DDD, operator-person, collect, credit-card, third number and/or other like calls), the customer shall furnish such minutes of use detail to the Telephone Company in a timely manner. If the customer does not furnish the data, the customer shall identify all Switched Access Services which could carry such calls in order for the Telephone Company to accumulate the minutes of use through the use of special Telephone Company measuring and recording equipment.

- 3. <u>Carrier Common Line Access Service and Federal Universal Service Charge</u> (Cont'd)
 - 3.5 Determination of Usage Subject to Carrier Common Line Access Charges (Cont'd)
 - 3.5.3 Local Exchange Access and Enhanced Services Exemption

When access to the local exchange is required to provide a customer service (e.g., MTS/WATS-type, telex, Data, etc.) that uses a resold Special Access service, Switched Access Service Rates and Regulations, as set forth in Section 6. following will apply, except when such access to the local exchange is required for the provision of an enhanced service. Carrier Common Line Access rates and charges as set forth in 17.1.1 following apply in accordance with the resale rate regulations as set forth in 3.6.4 following.

- 3.6 Resold Services
 - 3.6.1 Scope

Where the customer is reselling MTS and/or MTS-type service(s) on which the Carrier Common Line and Switched Access charges have been assessed, the customer may, at the option of the customer, obtain Feature Group A, Feature Group B or Feature Group D Switched Access Service under this tariff as set forth in Section 6. following for originating and/or terminating access in the local exchange. Such access group arrangements whether single lines or trunks or multiline hunt groups or trunk groups will have Carrier Common Line Access charges applied as set forth in 17.1.1 following in accordance with the resale rate regulations set forth in 3.6.4 following. For purposes of administering this provision:

Resold interstate terminating MTS and MTS-type service(s) shall include collect calls, third number calls and credit card calls where the reseller pays the underlying carrier's service charges; and shall not include intrastate minutes of use.

Resold interstate originating MTS and MTS-type service(s) shall not include collect, third number, credit card or intrastate minutes of use.

- 3. <u>Carrier Common Line Access Service and Federal Universal Service Charge</u> (Cont'd)
 - 3.6 Resold Services (Cont'd)
 - 3.6.2 <u>Customer Obligations Concerning the Resale of MTS and</u> MTS-type Services

When the customer is reselling MTS and/or MTS-type service as set forth in 3.6.1 preceding, the customer will be charged Carrier Common Line Access charges in accordance with the resale rate regulations as set forth in 3.6.4 following if the customer or the provider of the MTS service furnishes documentation of the MTS usage and/or the customer furnishes documentation of the MTS-type usage. Such documentation supplied by the customer shall be supplied each month and shall identify the involved resold MTS and/or MTS-type services.

The monthly period used to determine the minutes of use for resold MTS and/or MTS-type service(s) shall be the most recent monthly period for which the customer has received a bill for such resold service(s). This information shall be delivered to the Telephone Company, at a location specified by the Telephone Company, no later than 15 days after the bill date shown on the resold MTS and/or MTS-type service bill. If the required information is not received by the Telephone Company, the previously reported information, as described preceding, will be used for the next two months. For any subsequent month, no allocation or credit will be made until the required documentation is delivered to the Telephone Company by the customer.

- 3. <u>Carrier Common Line Access Service and Federal Universal Service Charge</u> (Cont'd)
 - 3.6 Resold Services (Cont'd)
 - 3.6.3 Resale Documentation Provided By the Customer

When the customer utilizes Switched Access Service as set forth in 3.6.2 preceding, the Telephone Company may request a certified copy of the customer's resold MTS or MTS-type usage billing from either the customer or the provider of the MTS or MTS-type service. Requests for billing will relate back no more than 12 months prior to the current billing period.

- 3. <u>Carrier Common Line Access Service and Federal Universal Service Charge</u> (Cont'd)
 - 3.6 Resold Services (Cont'd)
 - 3.6.4 Rate Regulations Concerning the Resale of MTS and MTS-type Services

When the customer is provided an access group to be used in conjunction with the resale of MTS and/or MTS-type services as set forth in 3.6.1 preceding, subject to the limitations as set forth in 3.2 preceding, and the billing entity receives the usage information required as set forth in 3.6.2 preceding, to calculate the adjustment of Carrier Common Line Access charges, the customer will be billed as set forth in (D), (E) or (F) following, depending upon, respectively, whether the usage is from non-equal access offices, equal access offices or a combination of the two.

(A) <u>Apportionment and Adjustment of Resold Minutes of</u> Use

> When the customer is provided with more than one access group in a LATA in association with the resale of MTS and/or MTS-type services, the resold minutes of use will be apportioned as follows:

(1) Originating Services

The Telephone Company will apportion the resold originating MTS and/or MTS-type services and originating minutes of use for which the resale credit adjustment applies, among the access groups. Such apportionment will be based on the relationship of the originating usage for each access group to the total originating usage for all access groups in the LATA. For purposes of administering this provision:

- 3. <u>Carrier Common Line Access Service and Federal Universal Service Charge</u> (Cont'd)
 - 3.6 Resold Services (Cont'd)
 - 3.6.4 Rate Regulations Concerning the Resale of MTS and MTStype Services (Cont'd)
 - (A) Apportionment and Adjustment of Resold Minutes of Use (Cont'd)
 - (1) Originating Services (Cont'd)

Resold originating MTS and/or MTS-type services minutes shall be only those attributable to interstate originating MTS and/or MTS-type minutes and shall not include collect, third number, credit card or intrastate minutes of use.

The resale credit adjustment shall apply for resold originating MTS and MTS-type services and minutes of use, provided Carrier Common Line and Switched Access Charges have been assessed on such services.

(2) Terminating Services

The Telephone Company will apportion the resold terminating MTS and/or MTS-type services and terminating minutes of use for which the resale credit adjustment applies, among the access groups. Such apportionment will be based on the relationship of the terminating usage for each access group to the total terminating usage for all access groups in the LATA. For purposes of administering this provision:

> Resold terminating MTS and/or MTS-type services minutes shall be only those attributable to interstate terminating MTS/MTS-type (i.e., collect calls, third number calls, and credit card calls) and shall not include intrastate minutes of use or MTS/MTS-type minutes of use paid for by another party.

The resale credit adjustment shall apply for resold terminating MTS and MTS-type services and minutes of use, provided Carrier Common Line and Switched Access Charges have been assessed on such services.

- 3. <u>Carrier Common Line Access Service and Federal Universal Service Charge</u> (Cont'd)
 - 3.6 Resold Services (Cont'd)
 - 3.6.4 <u>Rate Regulations Concerning the Resale of MTS and MTS-</u> type Services (Cont'd)
 - (B) Same State/Telephone Company/Exchange Limitation

In order for the rate regulations to apply as set forth in (D), (E) or (F) following, the access groups and the resold MTS and/or MTS-type services must be provided in the same state (except when the same extended area service arrangement is provided in two different states by the same telephone company) in the same exchange, provided by the same Telephone Company and connected directly or indirectly. For those exchanges that encompass more than one state, the customer shall report the information by state within the exchange.

- 3. <u>Carrier Common Line Access Service and Federal Universal Service Charge</u> (Cont'd)
 - 3.6 Resold Services (Cont'd)
 - 3.6.4 Rate Regulations Concerning the Resale of MTS and MTStype Services (Cont'd)
 - (C) Direct and Indirect Connections

Each of the access group arrangements used by the customer in association with the resold MTS and/or MTS-type services must be connected either directly or indirectly to the customer designated premises at which the resold MTS and/or MTS-type services are terminated. Direct connections are those arrangements where the access groups and resold MTS and/or MTS-type services are terminated at the same customer designated premises.

Indirect originating connections are those arrangements where the access groups and the resold originating MTS and/or MTS-type services are physically located at different customer designated premises in the same exchange. Such different customer designated premises are connected by facilities that permit a call to flow from access groups to resold MTS and/or MTS-type services.

Indirect terminating connections are those arrangements where the access groups and resold terminating MTS and/or MTS-type services are physically located at different customer designated premises in the same exchange. Such different customer designated premises are connected by facilities that permit a call to flow from resold terminating MTS and/or MTS-type services to access groups.

- 3. <u>Carrier Common Line Access Service and Federal Universal Service Charge</u> (Cont'd)
 - 3.6 Resold Services (Cont'd)
 - 3.6.4 Rate Regulations Concerning the Resale of MTS and MTStype Services (Cont'd)
 - (D) Access Groups Non Equal Access Offices Only

The adjustments as set forth here and in (E) and (F) following will be computed separately for each access group.

When all the usage on an access group originates from and/or terminates at end offices that have not been converted to equal access, the Non Premium Access Charge per minute as set forth in 17.1.1 following will apply. The Access Minutes which will be subject to Carrier Common Line Access charges will be the adjusted originating interstate access minutes plus the adjusted terminating interstate access minutes for such access groups.

The adjusted originating access minutes will be the originating interstate access minutes less the reported resold originating MTS and/or MTS-type service minutes of use as set forth (A) (1) preceding; but not less than zero. The adjusted terminating access minutes will be the terminating interstate access minutes less the reported resold terminating MTS and/or MTS-type service minutes of use as set forth in (A) (2) preceding; but not less than zero.

- 3. <u>Carrier Common Line Access Service and Federal Universal Service Charge</u> (Cont'd)
 - 3.6 Resold Services (Cont'd)
 - 3.6.4 Rate Regulations Concerning the Resale of MTS and MTStype Services (Cont'd)
 - (E) Access Groups Equal Access Offices Only

When all the usage on an access group originates from and/or terminates at end offices that have been converted to equal access, the Premium Access Charge per minute as set forth in 17.1.1 following will apply. The minutes billed Carrier Common Line Access Service charges will be the adjusted originating interstate access minutes and the adjusted terminating interstate access minutes for such access groups.

The adjusted originating access minutes will be the originating interstate access minutes less the reported resold originating MTS and/or MTS-type service minutes of use as set forth in (A)(1) preceding; but not less than zero. The adjusted terminating access minutes will be the terminating interstate access minutes less the reported resold terminating MTS and/or MTS-type service minutes of use as set forth in (A)(2) preceding; but not less than zero.

- 3. <u>Carrier Common Line Access Service and Federal Universal Service Charge</u> (Cont'd)
 - 3.6 Resold Services (Cont'd)
 - 3.6.4 Rate Regulations for the Resale of MTS and MTS-type Services (Cont'd)
 - (F) <u>Access Groups Non-Equal Access and Equal Access</u> Offices

When an access group has usage that originates from and/or terminates at both end offices that have been converted to equal access and end offices that have not been converted, both premium and non premium per minute charges as set forth in 17.1.1 following will apply respectively. The minutes billed Carrier Common Line Access Service charges will be the adjusted originating interstate access minutes plus the adjusted terminating interstate access minutes for such access groups.

The adjusted originating access minutes will be the originating interstate access minutes less the reported resold originating MTS and/or MTS-type service minutes of use as set forth in (A)(1) preceding; but not less than zero. The adjusted terminating access minutes will be the terminating interstate access minutes less the reported resold terminating MTS and/or MTS-type service minutes of use as set forth in (A)(2) preceding; but not less than zero.

The adjusted originating access minutes and the adjusted terminating access minutes will be apportioned between premium and non premium access minutes using end-office specific usage data when available, or when usage data are not available, the premium and non premium ratios developed as set forth in 6.4.1(C) (4) following. The Premium and Non Premium per minute charges set forth in 17.1.1 following will apply to the respective premium and non premium access minutes determined in this manner.

- 3. <u>Carrier Common Line Access Service and Federal Universal Service Charge</u> (Cont'd)
 - 3.6 Resold Services (Cont'd)
 - 3.6.4 Rate Regulations Concerning the Resale of MTS and MTS-type Services (Cont'd)
 - (G) When the Adjustment Will Be Applied to Customer Bills

The adjustment as set forth in (D), (E) and (F) preceding will be made to the involved customer account no later than either the next bill date, or the one subsequent to that, depending on when the usage report is obtained.

(H) Conversion of Billed Usage to Minutes

When the MTS and/or MTS-type usage is shown in hours, the number of hours shall be multiplied by 60 to develop the associated MTS and/or MTS-type minutes of use. If the MTS and/or MTS-type usage is shown in a unit that does not show hours or minutes, the customer shall provide a factor to convert the shown units to minutes.

(I) Percent Interstate Use (PIU)

The adjustment as set forth in (D), (E) and (F) preceding will be made to the involved customer account after making the adjustments to the customer account as set forth in 3.8.4 following (PIU).

- 3. <u>Carrier Common Line Access Service and Federal Universal Service Charge</u> (Cont'd)
 - 3.7 RESERVED FOR FUTURE USE

- 3. <u>Carrier Common Line Access Service and Federal Universal Service Charge</u> (Cont'd)
 - 3.7 RESERVED FOR FUTURE USE

- 3. <u>Carrier Common Line Access Service and Federal Universal Service Charge</u> (Cont'd)
 - 3.7 RESERVED FOR FUTURE USE

- 3. <u>Carrier Common Line Access Service and Federal Universal Service Charge</u> (Cont'd)
 - 3.7 RESERVED FOR FUTURE USE

- 3. <u>Carrier Common Line Access Service and Federal Universal Service Charge</u> (Cont'd)
 - 3.8 Rate Regulations
 - 3.8.1 Billing of Charges

Carrier Common Line charges will be billed to each Switched Access Service provided under this tariff in accordance with the regulations as set forth in 3.8.5 following (Determination of Premium and Non-Premium Charges) except as set forth in 3.6.4 preceding (Resale) and 3.8.4 following (PIU).

3.8.2 Measuring and Recording of Call Detail

When access minutes are used to determine Carrier Common Line charges, they will be accumulated using call detail recorded by Telephone Company equipment except as set forth in 3.8.3 following (Unmeasured FGA and B Usage) and Feature Group C operator and automated operator services systems call detail such as pay telephone sent-paid, operator-DDD, operator-person, collect, credit-card, third number and/or other like calls recorded by the customer. The Telephone Company measuring and recording equipment, except as set forth in 3.8.3 following (Unmeasured FGA and B Usage), will be associated with end office or local tandem switching equipment and will record each originating and terminating access minute where answer supervision is received. The accumulated access minutes will be summed on a line by line basis, by line group or by end office, whichever type of account is used by the Telephone Company, for each customer and then rounded to the nearest minute.

- 3. <u>Carrier Common Line Access Service and Federal Universal Service Charge</u> (Cont'd)
 - 3.8 Rate Regulations (Cont'd)
 - 3.8.3 Unmeasured Feature Group A and B Usage

When Carrier Common Line Access is provided in association with Feature Group A or Feature Group B Switched Access Service in Telephone Company offices that are not equipped for measurement capabilities, assumed average interstate access minutes will be used to determine Carrier Common Line Access charges. These assumed access minutes are as set forth in the exchange carriers' access tariffs.

3.8.4 Percent Interstate Use (PIU)

When the customer reports interstate and intrastate use of in-service Switched Access Service, Carrier Common Line charges will be billed only to interstate Switched Access Service access minutes based on the data reported by the customer as set forth in 2.3.11 preceding (Jurisdictional Reports), except where the Telephone Company is billing according to actuals by jurisdiction. Interstate Switched Access Service access minutes will, after adjustment as set forth in 3.6.4 preceding (Resale), when necessary, be used to determine Carrier Common Line Charges as set forth in 3.8.5 following.

- 3. <u>Carrier Common Line Access Service and Federal Universal Service Charge</u> (Cont'd)
 - 3.8 Rate Regulations (Cont'd)
 - 3.8.5 Determination of Premium and Non-Premium Charges

After the adjustments as set forth in 3.6.4 and 3.8.4 preceding have been applied, when necessary, to Switched Access Service access minutes, charges for the involved customer account will be determined as follows:

- (A) Access minutes for all premium rated Switched Access Service subject to Carrier Common Line charges will be multiplied by the Premium Access per minute rate as set forth in 17.1.1 following.
- (B) Access minutes for all non-premium rated Switched Access Service subject to Carrier Common Line charges will be multiplied by the Non-Premium Access per minute rate as set forth in 17.1.1 following.
- (C) Access minutes for all FGB Access Services with an Abbreviated Dialing Arrangement (ADA) subject to Carrier Common Line Charges will be multiplied by the Premium Access per minute rate as set forth in 17.1.1 following. In non-equal end offices, the result is then multiplied by the ADA rate factor as set forth in 17.2.4 following.
- (D) Carrier Common Line charges shall not be reduced as set forth in 3.6.1 preceding unless Switched Access Charges, as set forth in Section 6. following, are applied to the customer's Switched Access Services.
- (E) Terminating Premium Access or Non-Premium Access, per minute charge(s) apply to:
 - all terminating access minutes of use;
 - -- less those terminating access minutes of use associated with Wireless Switching Centers (WSCs).
 - all originating access minutes of use associated with FGA Access Services where the off-hook supervisory signaling is forwarded by the customer's equipment when the called party answers;

- 3. <u>Carrier Common Line Access Service and Federal Universal Service Charge</u> (Cont'd)
 - 3.8 Rate Regulations (Cont'd)
 - 3.8.5 Determination of Premium and Non-Premium Charges (Cont'd)
 - (E) (Cont'd)
 - all originating access minutes of use associated with calls placed to 700, 800 series and 900 numbers, less those originating access minutes of use associated with calls placed to 700, 800 series and 900 numbers for which the customer furnishes for each month a report of either the number of calls or minutes or a report of the percent of calls or minutes that terminate in a Switched Access Service that is assessed Carrier Common Line charges.

When the customer makes this report available to the Telephone Company in advance of billing, these minutes of use will be charged on the current bill as originating minutes of use as set forth in (F) following. If a billing dispute arises concerning the customer provided report, the Telephone Company will request the customer to provide the data the customer used to develop the report. The Telephone Company will not request such data more than once a year. The customer shall supply the data within 30 days of the Telephone Company request.

When this report is not available to the Telephone Company until after billing, it shall be used by the Telephone Company to calculate and post a credit to the customer's account. The credit shall be posted to the customer's account within 30 days of receipt of the report. The credit shall be calculated by multiplying the number of access minutes of use, for which a credit is determined to be applicable, times the difference between the terminating and originating Carrier Common Line charges in effect when the calls were completed.

- 3. <u>Carrier Common Line Access Service and Federal Universal Service Charge</u> (Cont'd)
 - 3.8 Rate Regulations (Cont'd)
 - 3.8.5 Determination of Premium and Non-Premium Charges (Cont'd)
 - (F) The originating Premium Access or Non-Premium Access, per minute charge(s) apply to:
 - all originating access minutes of use;
 - -- less those originating access minutes of use associated with FGA Access Services where the off-hook supervisory signaling is forwarded by the customer's equipment when the called party answers;
 - -- less all originating access minutes of use associated with calls placed to 700, 800 and 900 numbers;
 - -- less those originating access minutes of use associated with Wireless Switching Centers (WSCs).
 - -- plus all originating access minutes of use associated with calls placed to 700, 800 series and 900 numbers for which the customer furnishes for each month a report of either the number of calls or minutes or a report of the percent of calls or minutes that terminate in a Switched Access Service that is assessed Carrier Common Line charges, and for which a corresponding reduction in the number of terminating access minutes of use has been made as set forth in (E) preceding.

3. <u>Carrier Common Line Access Service and Federal Universal Service Charge</u> (Cont'd)

3.9 Federal Universal Service Charge

The Federal Universal Service Charge (FUSC) recovers the Telephone Company's contribution to various federal universal service funds. The Telephone Company will apply the FUSC through flat-rated, monthly line charges assessed to end users that are billed End User common Line charges and through a surcharge on monthly billed charges to end users that order interstate special access services.

The FUSC as set forth in Section 17.1.3, following, will be billed by only those Telephone Companies contributing to the universal service funds. The FUSC will not apply to end users participating in the Lifeline assistance program.

3.9.1 Rate Application

Rates for the FUSC are set forth in Section 17.1.3, following.

The monthly per line charges apply to each local exchange service line or trunk ordered from the Telephone Company's general or local tariff, as described below.

- The Business Centrex rate applies to each business Centrex CO and Centrex CO-like line.
- The Integrated Services Digital Network Primary Rate Interface (ISDN PRI) rate applies to each ISDN PRI arrangement.
- The Basic rate applies to each ISDN Basic Rate Interface (BRI) arrangement.
- The Basic rate applies per line or trunk to all other local exchange services classified as business or residential service, including Dormitory/Residence Centrex services.

The FUSC Special Access Services Revenue Surcharge will be determined by multiplying the surcharge factor shown in Section 17.1.3, following, by the end user's monthly interstate special access services charges at the billing account level.

4. End User Access Service

The Telephone Company will provide End User Access Service (End User Access) to end users who obtain local exchange service from the Telephone Company under its general and/or local exchange tariffs.

4.1 General Description

End User Access provides for the use of an End User Common Line (EUCL).

- 4.2 Limitations
 - (A) Exclusions

Telephone number detail billing, directory listings and intercept arrangements are not included with End User Access.

(B) Lifeline Service

The Federal Lifeline Service program is designed to provide a credit to monthly end user access charges for qualifying low income residential subscribers. When a carrier is designated as an eligible telecommunications carrier for Lifeline Service and when an eligible residential end user qualifies for Lifeline Service in association with local residential exchange service of that carrier, the EUCL Residence rate as set forth in 17.1.2(A) following is waived.

4.3 Undertaking of the Telephone Company

The Telephone Company will provide End User Access at rates and charges as set forth in 17.1.2 as follows:

- Use of an EUCL for interstate Access Services provided under this tariff. Such use will be provided when the end user obtains local exchange service.
- The Telephone Company will be responsible for contacts and arrangements with customers for the billing of End User Access charges.

4. End User Access Service (Cont'd)

4.4 Obligations of Radio Common Carriers

When the end user is a Radio Common Carrier (RCC) or provider of paging service, such end users shall designate whether the local exchange service they are provided by the Telephone Company is used as an access line for RCC or paging services, or used as an administrative line.

- 4.5 Payment Arrangements and Credit Allowances
 - 4.5.1 Minimum Period

The minimum period for which EUCL End User Access is provided to an end user and for which charges are applicable is the same as that in the general and/or local exchange tariffs for the associated local exchange service.

4.5.2 Cancellation of Orders

End User Access is cancelled when the order for the associated local telephone exchange service is cancelled. No cancellation charges apply.

4.5.3 Changes to Orders

When changes are made to orders for the local exchange service associated with End User Access, any necessary changes will be made for End User Access. No charges will apply.

4.5.4 Allowance for Interruptions

When there is an interruption to an EUCL, requested End User Access credit allowances for interruptions will be provided as set forth for credit allowance for interruptions in 2.4.4 preceding.

4.5.5 Temporary Suspension of Service

When an end user temporarily suspends its local exchange service which is associated with EUCL, one-half of the EUCL per month charge will be temporarily suspended for the time period the local exchange service is suspended.

- 4. End User Access Service (Cont'd)
 - 4.6 Rate Regulations
 - 4.6.1 Who Is Billed

EUCL per month charges will be billed to the end user of the associated Local Exchange Service.

4.6.2 Multiparty Service

The EUCL charge for each multiparty subscriber shall be assessed as if the subscriber had subscribed to singleparty service.

4.6.3 Pay Telephone Service

The EUCL-Multiline Business rate will be assessed when a Payphone Service Provider obtains an exchange service line for the purposes of offering pay telephone service.

- 4.6.4 Business Services
 - (A) Single Line Service

When an end user is provided a single local business exchange service in a state, multiparty and centrex services included, and when the local business exchange service is provided under the general and/or local exchange or centrex service tariffs, the EUCL Single Line Business - Individual line or trunk rate as set forth in 17.1.2(B) following, applies to each such business individual line or trunk. In the case of multiparty service, each party is deemed to be a user of an EUCL.

- 4. End User Access Service (Cont'd)
 - 4.6 Rate Regulations (Cont'd)
 - 4.6.4 Business Services (Cont'd)
 - (B) Multiline Service

When an end user is provided more than one local business exchange service in a state by the same Telephone Company, pay telephone, multiparty and centrex services included, and when the local exchange service is provided under the general and/or local exchange or centrex service tariffs, the EUCL-Multiline Business - Individual line or trunk rate as set forth in 17.1.2(C) following, applies to each such Multiline Business individual line or trunk. In the case of multiparty service, each party is deemed to be a user of an EUCL.

- 4. End User Access Service (Cont'd)
 - 4.6 Rate Regulations (Cont'd)
 - 4.6.4 Business Services (Cont'd)
 - (C) Centrex CO and Centrex CO-like Services

Business or residence single line or multiline usage for Centrex CO and Centrex CO-like services is determined as set forth in 4.6.4 (A) and (B) preceding.

Centrex CO or CO-like service provided to a college, university or school may serve both the college, university or school offices and the student or faculty dormitory (residential) quarters. When provided to residential quarters, the residential portion of the service is commonly known as dormitory service. Residential charges will apply to lines to the student or faculty dormitory (residential) quarters as set forth in 17.1.2(A) following. Business charges for lines to the university, college or school offices will apply as set forth in 17.1.2(C) following. Charges shall be based on the number of residence and business lines reported to the Telephone Company by the end user.

4. End User Access Service (Cont'd)

4.6 Rate Regulations (Cont'd)

4.6.5 Radio Common Carriers

For each local exchange service used only as a path for the transmission of Radio Common Carrier (RCC) traffic between the Telephone Company serving wire center and the RCC's radio equipment, End User Access Charges do not apply. End User Access Charges will apply to the Radio Common Carrier's local exchange service used for administrative purposes. This shall also include those Radio Common Carriers providing maritime service under Part 80 of the FCC Rules and Regulations.

A Radio Common Carrier is described as a common carrier engaged in the provision of Public Mobile Service, as defined in Part 22 of the FCC Rules and Regulations which is not also in the business of providing landline local exchange telephone service.

4.6.6 Remote Call Forwarding

For each local exchange service provided as Remote Call Forwarding (RCF) residential or business service, under the general and/or local exchange service tariffs, End User Access Charges do not apply.

- 4. End User Access Service (Cont'd)
 - 4.6 Rate Regulations (Cont'd)
 - 4.6.7 Residence Services
 - (A) Single Line and Multiline Service

When an end user is provided local residence exchange service(s) in a state, multiparty and Centrex services included, and when the local residence exchange or centrex service is provided under the general and/or local exchange or Centrex service tariffs, the EUCL Residence - Individual line or trunk rate as set forth in 17.1.2(A) following, applies to each such local residence exchange trunk. In the case of multiparty service each party is deemed to be a user of an EUCL.

- 4. <u>End User Access Service</u> (Cont'd)
 - 4.6 Rate Regulations (Cont'd)
 - 4.6.7 Residence Services
 - (B) RESERVED FOR FUTURE USE

5. Access Ordering

5.1 General

This section sets forth the regulations and order related charges for services set forth in other sections of this tariff. Order related charges are in addition to other applicable charges for the services provided.

An Access Order is an order to provide the customer with Switched Access, Special Access, and Public Packet Data Network or Access Related Service or to provide changes to existing services.

The regulations, rates and charges for special construction are set forth in an ICB and are in addition to the regulations, rates and charges specified in this section.

A customer may order any number of services of the same type and between the same premises on a single Access Order. All details for services for a particular order must be identical except for those for multipoint service.

The customer shall provide to the Telephone Company the order information required in 5.2 following, and in addition the customer must also provide:

Customer name and premises address(es).
Billing name and address (when different from customer name and address).
Customer contact name(s) and telephone number(s) for the following provisioning activities: order negotiation, order confirmation, interactive design, installation and billing.

5. Access Ordering (Cont'd)

- 5.1 General (Cont'd)
 - 5.1.1 Service Installation

The Telephone Company will provide the Access Service in accordance with the customer's requested service date, subject to the constraints established by the Telephone Company schedule of applicable service dates.

The Telephone Company shall make available to all customers, upon request, a schedule of applicable service intervals for Switched Access, Special Access and Public Packet Data Network Services. The schedule shall specify the applicable service interval for services and the quantities of services that can be provided by a requested service date. Any associated material will be provided upon request and within a reasonable period of time.

The Telephone Company will not accept orders for service dates which exceed the applicable service date by more than six months.

Access Services will be installed during Telephone Company business days. If a customer requests that installation be done outside of scheduled work hours, and the Telephone Company agrees to this request, the customer will be subject to applicable Additional Labor Charges as set forth in 17.4.3(A) following.

5. Access Ordering (Cont'd)

- 5.1 General (Cont'd)
 - 5.1.2 Expedited Orders

When placing an Access Order, a customer may request a service date that is prior to the applicable service date. Additionally, a customer may also request an earlier service date on a pending Access Order. In this case, an Access Order modification as set forth in 5.4 following would be required. If the Telephone Company determines that the service can be provided on the requested date and that additional labor cost or extraordinary costs are required to meet the requested service date, the customer will be notified and will be provided with an estimate of the additional charges involved. Charges will be billed at actual cost, not to exceed 10 percent over estimated charges. Such additional charges will be determined and billed to the customer as explained following.

To calculate the additional labor charges, the Telephone Company will, upon authorization from the customer to incur the additional labor charges, keep track of the additional labor hours used to meet the request of the customer and will bill the customer at the applicable Additional Labor charges as set forth in 17.4.3(A) following.

To develop, determine and bill the customer the extraordinary costs which may be involved, the Special Construction terms and conditions will be used by the Telephone Company. Authorization to incur the costs and to bill the customer will be in accordance with the terms and conditions of the Telephone Company ICB.

When the request for expediting occurs subsequent to the issuance of the Access Order, a Service Date Change Charge as set forth in 17.4.1(B) following also applies.

5. Access Ordering (Cont'd)

5.1 General (Cont'd)

5.1.3 Selection of Facilities for Access Orders

The option to request a specific transmission path or channel is only provided for High Capacity Facilities Special Access, or as provided for under Special Facilities Routing as set forth in Section 11. following.

When there are High Capacity facilities to a hub on order or in service for the customer's use, the customer may request a specific channel or transmission path be used to provide the Switched or Special Access Service requested in an Access Order. The Telephone Company will make a reasonable effort to accommodate the customer request.

5. Access Ordering (Cont'd)

5.2 Ordering Requirements

5.2.1 Switched Access Service

When ordering Switched Access service, the customer must specify the directionality of the service and whether the service is to be provided as (1) Direct Trunked Transport from the serving wire center to the end office or (2) Direct Trunked Transport from the serving wire center to a tandem which connects with Tandem Switched Transport from the tandem to the end office. When all or a portion of service is ordered as Direct Trunked Transport, the customer must specify the type and quantity of Direct Trunked Transport facility (e.g., Voice Grade, High Capacity DS1 or DS3, or Synchronous Optical Channel OC3 or OC12) and the hubs or ADM equipped wire centers involved.

The Customer must also specify the type of Entrance Facility to be used for Switched Access (e.g., Voice Grade, High Capacity or Synchronous Optical Channel).

For High Capacity or Synchronous Optical Channel Entrance Facilities, the customer must specify the facility assignment and the channel assignment for each trunk.

Direct Trunked Transport is available at all tandems and at all end offices except those end offices identified by Telephone Company. as not having the capability to provide Direct Trunked Transport. Direct Trunked Transport is not available: (1) from end offices that provide equal access through a Centralized Equal Access arrangement, or (2) from end offices that lack recording or measurement capability.

Normally, Direct Trunked Transport of originating 800 series calls from an end office is available only from Service Switching Point (SSP) equipped end offices. However, certain SSP equipped end offices cannot accommodate the direct trunking of the 800 series (other than the 800 service access code) service access code. These end offices are identified by Telephone Company. Additionally, certain non-SSP equipped end offices can accommodate direct trunking of originating 800 series calls. These end offices are also identified by telephone Company. When the customer has both Tandem Switched Transport and Direct Trunked Transport at the same end office, the customer will be provided Alternate Traffic Routing as set forth in 6.4.6 following.

5. Access Ordering (Cont'd)

- 5.2 Ordering Requirements (Cont'd)
 - 5.2.1 Switched Access Service (Cont'd)

A customer's Local Transport may be connected to the Entrance Facility of another customer, providing the other customer submits a Letter of Authorization for this connection and assumes full responsibility for the cost of the Entrance Facility.

(A) Feature Group A

Orders for Feature Group A Switched Access Service shall be in lines.

When placing an order for Feature Group A Switched Access Service, the customer shall provide the following information in addition to that set forth in 5.1 preceding:

- The number of lines and the first point of switching (i.e., Dial Tone Office)
 Optional Features
 - Optional Features
- Whether the Off-hook Supervisory Signaling is provided by the customer's equipment before the called party answers, or is forwarded by the customer's equipment when the called party answers
- Lines to be provided as single lines
- Lines to be arranged in multiline hunt group arrangements
- Directionality (1-way, 2-way, etc.)
- A projected Percentage of Interstate Use (PIU) as set forth in 2.3.11 preceding
- The Interexchange Carrier to which the service is connected or, in the alternative, specify the means by which the FGA access communications are transported to another state.

5. Access Ordering (Cont'd)

- 5.2 Ordering Requirements (Cont'd)
 - 5.2.1 Switched Access Service (Cont'd)
 - (B) Feature Group B

Orders for Feature Group B Switched Access Service shall be in trunks.

When placing an order for Feature Group B Service, the customer shall provide, the following information in addition to that set forth in 5.1 preceding:

- The number of trunks
- The end office, except when FGB is provided through a centralized equal access
- arrangement, when direct routing is desired
 The access tandem office when tandem routing is desired
- Optional Features
- Trunks to be provided as single trunks
- Trunks to be arranged in trunk group arrangements
- Directionality (1-way, 2-way, etc.)
- A projected percentage of interstate use (PIU) as set forth in 2.3.11 preceding
- The Interexchange Carrier to which the service is connected or, in the alternative, specify the means by which the FGB access communications are transported to another state.
- The access code dialing arrangement (i.e., a uniform access code of 950-XXXX or an Abbreviated Dialing Arrangement (ADA) access code of N or NX)
- For Feature Group B switched access service to a Wireless Switching Center (WSC) directly interconnected to a Telephone Company access tandem office, the customer shall provide information to the Telephone Company indicating the NXX code(s) to be accessed.

5. Access Ordering (Cont'd)

- 5.2 Ordering Requirements (Cont'd)
 - 5.2.1 Switched Access Service (Cont'd)
 - (C) <u>Feature Group C, Feature Group D, Interim NXX</u> <u>Translation, Operator Transfer Service and SS7</u> <u>Signaling</u>

When placing an order for Feature Group C and D Switched Access Service, the customer shall provide:

- The number of BHMC from the customer designated premises to the end office or Operator Transfer Service location by Feature Group and by type of BHMC, or
- The number of trunks desired between customer designated premises and an entry switch or Operator Transfer Service location.
- The number of BHMC or trunks required for or to be converted to an SS7 Signaling capability.
- Optional Features
- Interim NXX Translation options.
- Operator Transfer Service option
- A projected Percentage of Interstate Use (PIU) as set forth in 2.3.11 preceding.
- For Feature Group D switched access service to a Wireless Switching Center (WSC) directly interconnected to a Telephone Company access tandem office, the customer shall provide information to the Telephone Company indicating the NXX code(s) to be accessed.

When BHMC information is provided it is used to determine the number of transmission paths as set forth in 6.2.5 following.

The BHMC may be determined by the customer in the following manner. For each day (8 am to 11 pm, Monday through Friday, excluding national holidays), the customer shall determine the highest number of minutes of use for a single hour (e.g., 55 minutes in the 10-11 a.m. hour). The customer shall, for the same hour period (i.e., busy hour) for each of twenty consecutive business days, pick the twenty consecutive business days in a calendar year which add up to the largest number of minutes of use. Both originating and terminating minutes shall be included. The customer shall then determine the average busy hour minutes of capacity (i.e., BHMC) by dividing the largest number of minutes of use figure for the same hour period for the consecutive twenty business day period by 20. This computation shall be performed for each end office the customer wishes to serve. These determinations thus establish the forecasted BHMC for each end office.

5. Access Ordering (Cont'd)

- 5.2 Ordering Requirements (Cont'd)
 - 5.2.1 Switched Access Service (Cont'd)
 - (C) <u>Feature Group C, Feature Group D, Interim NXX</u> <u>Translation, Operator Transfer Service and SS7</u> <u>Signaling (Cont'd)</u>

Customers may, at their option, order FGD by specifying the number of trunks desired between customer designated premises and an end office, access tandem or operator services location. When ordering by trunk quantities rather than BHMC quantities to an access tandem, the customer must also provide the Telephone Company an estimate of the amount of traffic it will generate to and/or from each end office subtending the access tandem to assist the Telephone Company in its own efforts to project further facility requirements.

When Feature Group C or D is ordered with the Interim NXX Translation optional feature, the customer shall specify the Service Access Code(s) (e.g., 900) and their associated NXX code(s) to be translated within the entire LATA or Market Area. The initial and subsequent orders to add, change, or delete Interim NXX Translation codes shall be placed separately or in combination with orders to change Feature Group C or D Switched Access BHMC or trunks. Customer assigned NXX codes which have not been ordered will be blocked.

Orders for the Interim NXX Translation optional feature shall not be required until such time as a customer other than an MTS/WATS provider requests Interim NXX Translation of Service Access Codes. Upon receipt of such order, the Telephone Company shall notify the MTS/WATS provider of the activation of the Interim NXX Translation Service for the Service Access Code. Following such initial activation, all customers are required to place orders for Interim NXX Translation of the Service Access Code NXX Translation charge for the Service Access Code shall apply as set forth in 17.2.1(C) following.

- 5. Access Ordering (Cont'd)
 - 5.2 Ordering Requirements (Cont'd)
 - 5.2.1 Switched Access Service (Cont'd)
 - (C) Feature Group C, Feature Group D, Interim NXX Translation, Operator Transfer Service And SS7 Signaling (Cont'd)

For the Operator Transfer Service Option ordered in conjunction with Feature Group C or Feature Group D Switched Access Service as set forth in 6.7.1 and 6.8.1 following, the customer must specify the number of trunks or BHMCs desired between its premises and the Telephone Company operator services location.

Operator Transfer Service is provided at operator services locations as set forth by the Telephone Company.

(D) Directory Assistance

Orders for Directory Assistance service shall be in $\ensuremath{\mathsf{BHMCs}}$.

When placing an order for Directory Assistance service, the customer shall provide the following information:

- The number of BHMCs from the customer designated premises to the Directory Assistance location
- If Switched Access is required on the terminating end of the DA call, as set forth in Section 9. following, the Feature Group B, C or D Switched Access Service Trunk Group to be associated with the DA service
- Directory Transport options.

The BHMC information is used to determine the number of transmission paths as set forth in 9.2.6 following.

(E) SS7 Optional Feature

When Feature Group C or D is ordered with the SS7 optional feature, in addition to information listed in 5.2.1(C) preceding, the customer shall specify a reference to existing signaling connections or reference a related SS7 signaling connection order. When ordering SS7 signaling, the customer shall provide the Signaling Transfer Point codes, location identifier codes and circuit identifier codes. In addition, the customer shall work cooperatively with the Telephone Company to determine the number of SS7 signaling connections required to handle its signaling traffic.

5. Access Ordering (Cont'd)

- 5.2 Ordering Requirements (Cont'd)
 - 5.2.1 Switched Access Service (Cont'd)
 - (E) SS7 Optional Feature (Cont'd)

For 800 Data Base Access Service, as described in 6.1.3(A) & (C) following, the customer must order FGC or FGD to those access tandems or end offices designated as Service Switching Points (SSP) for 800 data base service or to those non-SSP equipped end offices that can accommodate direct trunking of originating 800 calls. SSP equipped end offices and access tandems and non-SSP equipped end offices that can accommodate direct trunking of originating 800 calls are designated by the Telephone Company. Certain SSP equipped end offices that cannot accommodate direct trunking of originating 800 series (other than the 800 service access code) calls are designated by the Telephone Company. All traffic originating from end offices not equipped to provide SS7 signalling and routing, not able to accommodate direct trunking of originating 800 series calls or equipped with SS7 signalling but not able to accommodate direct trunking of originating 800 series (other than the 800 service access code) calls, require routing via an access tandem where SSP functionality is available.

5. Access Ordering (Cont'd)

- 5.2 Ordering Requirements (Cont'd)
 - 5.2.2 Special Access Service

When placing an order for Special Access Service the customer must specify:

- the customer designated premises or hubs or ADM equipped wire centers involved
- type of service (e.g., Voice Grade, High Capacity, etc.)
- the channel interface(s)
- technical specification package
- options desired
 - for multipoint services, the channel interface at each customer designated premises may, at the request of the customer, be different but all such interfaces shall be compatible.
 - that the traffic consists of more than ten percent interstate traffic.

All part-time Video and Program Audio services are subject to a service inquiry. A service inquiry is a request to the Telephone Company to determine if facilities exist to provide the service ordered and to determine the service date on which service can be provided to the customer.

Where the Special Access Service is exempt from the Special Access Surcharge, as set forth in 7.3 following the customer shall furnish written certification to that effect as set forth in 7.3.3 following.

When ordering bridging and/or multiplexing, the Customer must specify the telephone company hub(s) from which they desire service. The Customer must specify only those hubs that provide the type of service ordered and interconnect with the wire center(s) from which the customer requires service. The Telephone Company identifies hub types and multiplexing functions (e.g., Digital Data, High Capacity Multiplexing, Add/Drop Multiplexing) as well as hub levels (i.e., Hub, Terminus Hub, Intermediate Hub and Super-Intermediate Hub).

5. Access Ordering (Cont'd)

- 5.2 Ordering Requirements (Cont'd)
 - 5.2.2 Special Access Service (Cont'd)

There are two Special Access Optional Rate Plans: a High Capacity Optional Rate Plan and a Synchronous Optical Channel Service Optional Rate Plan. The High Capacity Optional Rate Plan consists of a Term Discount Plan and a Capacity Discount Plan.

The Capacity Discount Plan applies to DS3 High Capacity Services and is only available to those customers that had this plan in place prior to August 18, 1999. Any DS3 Capacity Discount Plan not associated with a Term Discount plan will expire no later than August 10, 2002. Telephone companies offering the Capacity Discount Optional Rate Plan as of this date are listed in 17.3.10(A)(2) following.

Customers that subscribe to the DS3 Capacity Discount Plan may convert to Synchronous Optical Channel Service. Discontinuance charges specified in 7.2.8(A)(2) following, and nonrecurring charges specified in 7.11.1 following, will not apply if the conditions set forth in 7.2.8(A)(2) are met and the customer provides the following ordering information:

- The customer's order for the disconnect of the current DS3 Service and order for the installation of Synchronous Optical Channel Service are received by the telephone company at the same time.
- The customer's disconnect order for the existing DS3 Service must reference the new Synchronous Optical Channel Service order.

5. Access Ordering (Cont'd)

- 5.2 Ordering Requirements (Cont'd)
 - 5.2.2 Special Access Service (Cont'd)

When ordering a High Capacity Term Discount Optional Rate Plan or an upgrade to the plan, discontinuance charges, as specified in 7.2.8(A)(1) following, will not apply if the conditions set forth in 7.2.8(A)(1) following are met and the customer provides the following ordering information: (M)

Term Discounts-Upgrades in Capacity (DS1 to DS3)

- The customer's order for the disconnect of the existing DS1 Service and the installation of the new DS3 Service are received at the same time and specifically reference the application of upgrade in capacity.
- The customer's disconnect order for the existing DS1 Service must reference the DS3 Service installation order.

Customer orders to install and disconnect DS1 or DS3 services provided under a Term Discount plan where the number of DS1s or DS3s remains constant and the customer wishes to maintain the existing Term Discount period and minimum service period must:

- Be received at the same time.
- Reference continuation of the existing Term Discount period and the minimum service period on both the installation and disconnect orders.

The High Capacity Term Discount Optional Rate Plan is only available from those Telephone Companies listed in 17.3.10(A)(1) following.

5. Access Ordering (Cont'd)

- 5.2 Ordering Requirements (Cont'd)
 - 5.2.2 Special Access Service (Cont'd)

The Synchronous Optical Channel Service Optional Rate Plan is a Term Discount plan. When ordering a Synchronous Optical Channel Service Term Discount Optional Rate Plan or an upgrade to the plan, discontinuance charges, as specified in 7.2.8(B) following, will not apply if the conditions set forth in 7.2.8(B) following are met and the customer provides the following ordering information:

Term Discounts - Upgrades in Capacity (OC3/OC3c to OC12)

- The customer's order for the disconnect of the existing OC3/OC3c Service and the installation of the new OC12 Service are received at the same time and specifically reference the application of upgrade in capacity.
- The customer's disconnect order for the existing OC3/OC3c Service must reference the OC12 Service installation order.

Customer orders to install and disconnect OC3/OC3c or OC12 services provided under a Term Discount plan where the number of OC3s, OC3cs, or OC12s remains constant and the customer wishes to maintain the existing Term Discount period and minimum service period must:

- Be received at the same time.
- Reference continuation of the existing Term Discount period and the minimum service period on both the installation and disconnect orders.

The Synchronous Optical Channel Service Term Discount Optional Rate Plan is only available from those Telephone Companies listed in 17.3.10(A) following.

5. Access Ordering (Cont'd)

5.2 Ordering Requirements (Cont'd)

5.2.3 WATS or WATS-Type Services

Special Access Service may be ordered for connection with FGA, FGB, FGC or FGD Switched Access Service at Telephone Company designated WATS Serving Offices (WSOs) for the provision of WATS or WATS-type Services and may be ordered separately by a customer other than the customer which orders the FGA, FGB, FGC or FGD Switched Access Service. For the Special Access Service the customer shall specify:

- the customer designated premises at which the Special Access service terminates
- the type of line (i.e., two-wire or four-wire)
- the type of calling (i.e., originating, terminating or two-way)
- type of Supervisory Signaling.

When the optional screening, switching and/or recording functions are not provided at the customer serving wire center, Channel Mileage, as set forth in 7.2.1 following, must be ordered between that wire center and the nearest WSO where the screening, switching and/or recording functions can be provided.

5.2.4 Mixed Use Facilities - Switched and Special Access

Mixed use is the provision of both Switched and Special Access Services over the same High Capacity or Synchronous Optical Channel facilities. Mixed use facilities to a hub or ADM equipped wire center will be ordered and provided as Special Access Service. Where mixed use is employed, individual services utilizing these facilities must be ordered either as Switched Access Service or Special Access Service as further elaborated and set forth in 6.4.7 and 7.2.7 following. When placing the order for the individual service(s), the customer must specify a channel assignment for each service ordered.

5. Access Ordering (Cont'd)

- 5.2 Ordering Requirements (Cont'd)
 - 5.2.5 Miscellaneous Services

Testing Service, Additional Labor, Telecommunications Service Priority and Special Facilities Routing shall be ordered with an Access Order or may subsequently be added to a pending order at any time up to and including the service date for the access service. When miscellaneous services are added to a pending order a service date change may be required. When a service date change is required, the service date change charge as set forth in 17.4.1(A) following will apply. When miscellaneous services are added to a pending order, charges for a design change as set forth in 17.4.1(C) following will apply when an engineering review is required. If both a service date change and an engineering review are required, both the Service Date Change Charge and the Design Change Charge will apply as set forth in 5.4.3(B) following.

The rates and charges for these services, as set forth in Section 17. of this tariff, will apply in addition to the ordering charges set forth in Section 17. and the rates and charges for the Access Service with which they are associated.

Additional Engineering is not an ordering option, but will be applied to an Access Order when the Telephone Company determines that Additional Engineering is necessary to accommodate a customer request. Additional Engineering will only be required as set forth in 13.1 following. When it is required, the customer will be so notified and will be furnished with a written statement setting forth the justification for the Additional Engineering as well as an estimate of the charges. If the customer agrees to the Additional Engineering, a firm order will be established. If the customer does not want the service or facilities after being notified that Additional Engineering of Telephone Company facilities is required, the order will be withdrawn and no charges will apply. Once a firm order has been established, the total charge to the customer for the Additional Engineering may not exceed the estimated amount by more than 10%.

5. Access Ordering (Cont'd)

- 5.2 Ordering Requirements (Cont'd)
 - 5.2.6 Frame Relay Access Service

When ordering Frame Relay Access Service, a minimum of two port connections are required for data to be transported between customer designated premises.

When placing an order for Frame Relay Access Service the customer must specify:

- the customer designated premises;
- the type of channel;
- the channel interface(s);
- the technical specification package and options desired;
- whether a Frame Relay Access Connection (i.e., user-to-network interface) or a Frame Relay Internetwork Connection (i.e., network-to-network interface) is required;
- the port speed;
- the number of Permanent Virtual Connections (PVCs) required;
- the location of the ports for each PVC or for connection to ADSL Access Service, the location of the port and the ADSL Access Service Connection Point; (C)
- the Committed Information Rates (CIRs) that will be associated with each PVC;
- that the traffic consists of more than ten percent interstate traffic.

The port connecting the Special Access facility to the Telephone Company frame relay switch must be ordered and provided at the same speed as the Special Access facility.

When connecting to the port of another customer, the ordering customer must obtain authorization from the other customer.

When an extended PVC is ordered, the customer is responsible for placing the order with all telephone companies involved.

5. Access Ordering (Cont'd)

- 5.2 Ordering Requirements (Cont'd)
 - 5.2.6 Frame Relay Access Service (Cont'd)

When ordering a Frame Relay Access Service Term Discount Optional Rate Plan or an upgrade to the plan, discontinuance charges, as specified in 16.1.3(A)(3) following, will not apply if the conditions set forth in 16.1.3(A)(3) are met and the customer provides the following ordering information:

Term Discounts-Upgrades in Capacity

- The customer's order for the disconnect of the existing service and the installation of the new service are received at the same time and specifically reference the application of upgrade in capacity.
- The customer's disconnect order for the existing service must reference the service installation order.

Customer orders to install and disconnect Frame Relay Access Service connections provided under a Term Discount plan where the facility capacity remains constant and the customer wishes to maintain the existing Term Discount period and minimum service period must:

- Be received at the same time.
- Reference continuation of the existing Term Discount period and the minimum service period on both the installation and disconnect orders.

5. Access Ordering (Cont'd)

5.3 Access Orders For Services Provided By More Than One Telephone Company

Access Services provided by more than one Telephone Company are services where one end of the Local Transport, Directory Transport or Channel Mileage element is in the operating territory of one Telephone Company and the other end of the element is in the operating territory of a different Telephone Company or where the Interim NXX Translation service and the end office are not provided by the same Telephone Company.

The ordering procedure for this service is dependent upon the billing arrangement, as set forth in 2.4.7 preceding, to be used by the Telephone Companies involved in providing the Access Service. The Telephone Company will notify the customer which of the ordering procedures will apply.

5.3.1 Non Meet Point Billing Ordering - FGA

(A) Single Company Billing Ordering

The Telephone Company receiving the order from the customer will arrange to provide the service and bill the customer as set forth in 2.4.7(A)(1). The customer will place the order with the Telephone Company as follows:

For FGA Switched Access Service the customer will place the order with the Telephone Company in whose territory the first point of switching is located. The first point of switching is the dial tone office.

When the first point of switching is not in the same Telephone Company's territory as the Interexchange Carrier premises, the customer must supply a copy of the order to the Telephone Company in whose territory the Interexchange Carrier premises is located and any other Telephone Company(s) involved in providing the service. When service is provided through a centralized equal access provider, the customer must supply a copy of the order to that provider.

- 5. Access Ordering (Cont'd)
 - 5.3 Access Orders For Services Provided By More Than One Telephone Company (Cont'd)
 - 5.3.1 Non Meet Point Billing Ordering FGA (Cont'd)
 - (B) RESERVED FOR FUTURE USE

5. Access Ordering (Cont'd)

- 5.3 <u>Access Orders For Services Provided By More Than One Telephone</u> Company (Cont'd)
 - 5.3.2 Meet Point Billing Ordering

Each Telephone Company will provide its portion of the Access Service within its operating territory to an interconnection point(s) with the other Telephone Company(s). Billing Percentages will be determined by the Telephone Companies involved in providing the Access Service. Each Telephone Company will bill the customer for its portion of the service as set forth in 2.4.7. All other appropriate charges in each Telephone Company tariff are applicable.

For the service(s) ordered as set forth following, the customer must also supply a copy of the order to the Telephone Company in whose operating territory a customer designated premises is located and any other Telephone Company(s) involved in providing the service. Additionally, when service is provided through a centralized equal access provider, the customer must supply a copy of the order to that provider.

- (A) For Feature Group A and B Switched Access Services, the customer must place an order with the Telephone Company in whose territory the first point of switching is located, (i.e., FGA dial tone office, FGB - access tandem or end office). The Telephone Company will designate the first point(s) of switching for FGB Services where the Telephone Company elects to provide equal access through a centralized equal access arrangement.
- (B) For Feature Group C and D Switched Access Services, the customer must place an order with the Telephone Company in whose territory the end office is located. Customers may, at their option, order FGD to the access tandem. When ordered to the access tandem, and the access tandem and the end office are not in the same Telephone Company operating territory, the customer must also supply a copy of the order to each additional Telephone Company subtending the access tandem.

5. Access Ordering (Cont'd)

- 5.3 <u>Access Orders For Services Provided By More Than One Telephone</u> Company (Cont'd)
 - 5.3.2 Meet Point Billing Ordering (Cont'd)
 - (C) Customers ordering Special Access Service to be interconnected with Switched Access Services at Telephone Company designated WATS Serving Offices for the provision of WATS or WATS-type Services must place an order with each Telephone Company in whose territory the end office and the WATS Serving Office are located, if they are not collocated.
 - (D) Except for Special Access Service as set forth in(C) above or as set forth in (E) below, thecustomer may place the order for a Special AccessService with either Exchange Telephone Company.
 - (E) For Special Access Service involving a hub(s) the customer must place the order with the Telephone Company(s) in whose territory the hub(s) is located.
 - (F) For Directory Assistance Service, the customer must place an order with the Telephone Company in whose territory the Directory Assistance Location is located.
 - (G) For initiation, additions, changes or deletions to the Interim NXX Translation code(s), the customer must place an order with the Telephone Company who provides the Interim NXX Translation. The customer must also provide a copy of the order to the Telephone Companies subtending the Interim NXX Translation office.
 - (H) For a Special Access Service connection to a frame relay network, the customer must place the order with the Telephone Company that provides the frame relay switch. Special Access Service in this situation must be ordered to the wire center equipped with a frame relay switch.

5. Access Ordering (Cont'd)

- 5.4 Charges Associated with Access Ordering
 - 5.4.1 Access Order Charge

The Access Order Charge is applied to all customer requests for new Special Access, Public Packet Data Network, Switched Access, and Directory Assistance Service. In addition, the Access Order Charge is applicable to customer requests for additions, changes or rearrangements to existing Special Access, Public Packet Data Network, Switched Access, and Directory Assistance Service with the following exceptions:

The Access Order Charge does not apply:

- When a Service Date Change Charge is applicable.
- When a Design Change Charge is applicable.
- To administrative changes as set forth in 6.4.1(B)(3) and 7.2.2(C)(3) and 16.1.2(B)(2)(b) following.
- When a change to a pending order does not result in the cancellation of the pending order and the issuance of a new order.
- When the Interim NXX Translation charge is applicable.
- When a Miscellaneous Service Order Charge is applicable.
- When a Presubscription Charge is applicable.
- When a Telephone Company initiated network reconfiguration requires a customer's existing access service to be reconfigured.
- When a service with an ICB rate is converted to a similar service with a non-ICB tariff rate prior to the expiration of the ICB.
- When a Billing Name and Address Order charge is applicable.
- When a 900 Blocking Service charge is applicable.
- When a customer with a Special Access DS3 Capacity Discount converts to Special Access Synchronous Optical Channel Service.

5. Access Ordering (Cont'd)

- 5.4 Charges Associated with Access Ordering (Cont'd)
 - 5.4.1 Access Order Charge (Cont'd)

The Access Order Charge does not apply (Cont'd):

- When Payphone Service Providers (PSPs) obtain Coin Supervision Additive Service in conjunction with local exchange service lines for the provision of pay telephone service.
- When a customer requests a change of trunks from tandemswitched transport to direct-trunked transport or orders the disconnection of overprovisioned trunks, providing:
 - the change is ordered anytime between August 1, 1999 and August 18, 1999 and
 - the change is completed no later than August 18, 1999 and
 - the orders to disconnect existing trunks and to connect the new trunks are placed at the same time.
- To ADSL Access Service as set forth in Section 8, following.

The Access Order Charge will be applied on a per order basis to each order received by the Telephone Company or copy of an order received by the Telephone Company pursuant to 5.3.1 preceding and 5.3.2 preceding, except by the Telephone Company applying the Interim NXX Translation charge, and is in addition to other applicable charges as set forth in this and other sections of this tariff.

The Access Order Charge will be applied on a per order basis for any change, rearrangement or addition to the delivery of signaling to an existing STP Port.

The Access Order Charge will be applied on a per order basis for any change, rearrangement or addition of CICs to an existing Feature Group B or Feature Group D trunk group.

5. Access Ordering (Cont'd)

- 5.4 Charges Associated with Access Ordering (Cont'd)
 - 5.4.1 Access Order Charge (Cont'd)

RESERVED FOR FUTURE USE

5. Access Ordering (Cont'd)

- 5.4 Charges Associated with Access Ordering (Cont'd)
 - 5.4.2 Miscellaneous Service Order Charge

A Miscellaneous Service Order Charge, as set forth in 17.4.1(D) following, applies to any service or combination of services ordered simultaneously from Section 13 of the tariff for which a service order is not already pending [with the exception of Presubscription (13.4), 900 Blocking Service (13.8), Billing Name and Address Service (13.9) and Payphone-Specific Coding Digits Service (13.13) which do not have the charge applied]. The Miscellaneous Service Order Charge is an administrative charge designed to compensate for the expenses associated with service order issuance.

The charge always applies to the following services since a pending service order would not exist:

- Overtime Repair (13.2.2),
- Standby Repair (13.2.3),
- Testing and Maintenance with Other Telephone Companies other than when in conjunction with Acceptance Testing (13.2.4),
- Other Labor (13.2.5),
- Maintenance of Service (13.3.2).

The Miscellaneous Service Order Charge will also apply to the following services if they are ordered subsequent to the initial installation of the associated access service, thereby necessitating the issuance of another service order:

- Telecommunications Service Priority (13.3.3),
- Controller Arrangement [13.3.4(A)],
- International Blocking Service (13.8),
- Originating Line Screening (OLS) Service (13.10).

5. Access Ordering (Cont'd)

- 5.4 Charges Associated with Access Ordering (Cont'd)
 - 5.4.2 Miscellaneous Service Order Charge (Cont'd)

The charge does not apply to the following services since there would exist a pending service order:

- Additional Engineering (13.1),
- Overtime Installation (13.2.1),
- Standby Acceptance Testing (13.2.3),
- Testing and Maintenance with Other Telephone Companies when in conjunction with Acceptance Testing (13.2.4),
- Additional Cooperative Acceptance Testing [13.3.1(A)(1) and 13.3.1(B)(1)],
- Coin Supervision Additive Service (13.12).

5.4.3 Access Order Change Charges

Access Order changes involve service date changes and design changes. The customer may request a change of its Access Order prior to the service date. The Telephone Company will make every effort to accommodate a requested change when it is able to do so with the normal work force assigned to complete such an order within normal business hours. If the change cannot be made with the normal work force during normal business hours, the Telephone Company will notify the customer. If the customer still desires the Access Order change, the Telephone Company will schedule a new service date as set forth in 5.1.2 preceding. All charges for Access Order change as set forth in 17.4.1(B) and (C) will apply on a per occurrence basis.

Any increase in the number of Special Access Service channels, or Switched Access Service lines, trunks, or busy hour minutes of capacity, or Frame Relay Connections and/or PVCs or CCS/SS7 Port Terminations will be treated as a new Access Order (for the increased amount only).

If order changes are necessary to satisfy the transmission performance for a Special Access Service ordered by a customer, these changes will be made without order change charges being incurred by the customer.

5. Access Ordering (Cont'd)

- 5.4 Charges Associated with Access Ordering (Cont'd)
 - 5.4.3 Access Order Change Charges (Cont'd)
 - (A) Service Date Change

The customer may request a change of service date on a pending Access Order prior to the service date. A change of service date is a change of the scheduled service date by the customer to either an earlier date or a later date which does not exceed 30 calendar days from the original service date.

If the Telephone Company determines that the customer's request can be accommodated without delaying the service dates for orders of other customers, the service date will be changed and the Service Date Change Charge, as set forth in 17.4.1(B) following, will be applied to the order.

If the service date is changed to an earlier date, and the Telephone Company determines additional labor or extraordinary costs are necessary to meet the earlier service date requested by the customer, the customer will be notified by the Telephone Company that Expedited Order Charges as set forth in 5.1.2 preceding apply. Such charges will apply in addition to the Service Date Charge Charge.

If the requested service date exceeds 30 calendar days following the original service date, and the Telephone Company determines that the customer's request can be accommodated, the Telephone Company will cancel the original order and apply the Cancellation Charges as set forth in 5.5.3 following. A new Access Order with a new service date will be issued. The Service Date Change Charge will not apply, however, the Access Order Charge will apply to the new order.

If the service date is changed due to a design change as set forth in (B) following, the Service Date Change Charge will apply.

5. Access Ordering (Cont'd)

- 5.4 Charges Associated with Access Ordering (Cont'd)
 - 5.4.3 Access Order Change Charges (Cont'd)
 - (B) Design Change

The customer may request a design change to the service ordered prior to the requested service date. A design change is any change to an Access Order which requires engineering review. An engineering review is a review by Telephone Company personnel, of the service ordered and the requested changes to determine what changes in the design, if any, are necessary to meet the changes requested by the customer. Design changes include such things as the addition or deletion of optional features or functions or a change in the type of Transport Termination (Switched Access only), type of channel interface, type of Interface Group or technical specification

package, or a change in the destination or speed of PVC. Design changes do not include a change of customer designated premises, first point of switching, Feature Group type or channel type. Changes of this nature will require the issuance of a new order and the cancellation of the original order with appropriate cancellation charges applied.

The Telephone Company will review the requested change, notify the customer whether the change is a design change, if the change can be accommodated and if a new service date is required. If the customer authorizes the Telephone Company to proceed with the design change, a Design Change Charge as set forth in 17.4.1(C) following will apply in addition to the charge for Additional Engineering as set forth in 17.4.2 following. If a change of service date is required, the Service Date Charge Charge as set forth in 17.4.1(B) following will also apply. The Access Order Charge as specified in 17.4.1 following does not apply.

- 5. Access Ordering (Cont'd)
 - 5.5 Minimum Periods and Cancellations
 - 5.5.1 Minimum Periods

The minimum period for part-time Video and Program Audio Special Access Services is one day as set forth in 7.2.4 following even though the service will be provided only for the duration of the event specified on the order (e.g., one-half hour, two hours, five hours, etc.).

The minimum period for Switched Access High Capacity DS3 and Synchronous Optical Channel Entrance Facilities and Direct Trunked Transport is as set forth in 6.1.3(A) following. The minimum period for Special Access High Capacity Service and Synchronous Optical Channel Service is as set forth in 7.2.4 and 7.2.8 following. The minimum period for Frame Relay Access Service is as set forth in 16.1.2(C) and 16.1.3 following.

The minimum period for which Directory Assistance Service and the Directory Access Service is provided and for which charges apply is six months. A minimum period of six months applies for each additional period of service ordered or extended.

Switched Access usage rated services (i.e., End Office, Common Line, Tandem Switched Transport, and Transport Interconnection Charge) have no minimum period.

The minimum period for which all other Access Service is provided and for which charges are applicable is one month.

5.5.2 Development of Minimum Period Charges

When Access Service is disconnected after commencement of service, but prior to the expiration of the minimum period, charges are applicable for the balance of the minimum period. A disconnect constitutes facilities being returned to available inventory.

The Minimum Period Charge for monthly billed services will be determined as follows:

(A) For Switched Access Service, the charge for a month or fraction thereof is equal to the applicable recurring charges plus any nonrecurring and/or Special Construction charge(s) that may be due.

5. Access Ordering (Cont'd)

- 5.5 Minimum Period and Cancellations (Cont'd)
 - 5.5.2 Development of Minimum Period Charges (Cont'd)
 - (B) For Special Access Service, flat rated Switched Access Service, and Public Packet Data Network Service the charge for a month or fraction thereof is the applicable monthly rates for the appropriate channel type plus any optional features, nonrecurring and/or special construction charge(s) that may apply.
 - (C) The Minimum Period Charge for part-time Video and Program Audio Services is the applicable daily rate for the appropriate channel type as set forth in 7.2.4 following.
 - (D) The Minimum Period Charge for Digital Subscriber Line Access Service is the applicable monthly rate or fraction thereof plus any nonrecurring charge(s) that may apply.
 - (E) The Minimum Period Charge for Directory Access Service is developed as set forth in 9.4.4 following.
 - 5.5.3 Cancellation of an Access Order
 - (A) A customer may cancel an Access Order for the installation of service on any date prior to the service date. The cancellation date is the date the Telephone Company receives written or verbal notice from the customer that the order is to be cancelled. The verbal notice must be followed by written confirmation within 10 days. If a customer or a customer's end user is unable to accept Access Service within 30 calendar days after the original service date, the customer has the choice of the following options:
 - The Access Order shall be cancelled and charges set forth in (B) following will apply or,
 Billing for the service will commence.

In such instances, the cancellation date or the billing date, depending on which option is selected by the customer, shall be the 31st day beyond the original service date of the Access Order.

5. Access Ordering (Cont'd)

- 5.5 Minimum Period and Cancellations (Cont'd)
 - 5.5.3 Cancellation of an Access Order (Cont'd)
 - (B) When a customer cancels an Access Order for the installation of service, a Cancellation Charge will apply as follows:
 - (1) Installation of Switched Access, Special Access or Public Packet Data Network Service facilities is considered to have started when the Telephone Company incurs any cost in connection therewith or in preparation thereof which would not otherwise have been incurred.
 - (2) Where the customer cancels an Access Order prior to the start of installation of access facilities, no charges shall apply.
 - (3) Where installation of access facilities has been started prior to the cancellation, the charges specified in (a) or (b) following, whichever is lower, shall apply.
 - (a) A charge equal to the costs incurred in such installation, less estimated net salvage. Such costs include the nonrecoverable cost of equipment and material ordered, provided or used, plus the nonrecoverable cost of installation and removal including the costs of engineering, labor, supervision, transportation, rights-of-way and other associated costs;
 - (b) The minimum period charges for Switched Access, Special Access, or Public Packet Data Network Service ordered by the customer, as set forth in 5.5.2 preceding.
 - (C) When a customer cancels an order for the discontinuance of service, no charges apply for the cancellation.
 - (D) When a customer cancels an order for the installation of Digital Subscriber Line Access Service, no charges apply for the cancellation.

5. Access Ordering (Cont'd)

- 5.5 Minimum Period and Cancellations (Cont'd)
 - 5.5.3 Cancellation of an Access Order (Cont'd)
 - (D) If the Telephone Company misses a service date by more than 30 days and such delay is not requested or caused by the customer (excluding those ircumstances where the date is missed due to acts of God, governmental requirements, work stoppages and civil commotions), the customer may cancel the Access Order without incurring cancellation charges.
 - 5.5.4 Partial Cancellation Charge

Any decrease in the number of ordered Special Access Service channels, or Switched Access Service lines, trunks, or busy hour minutes of capacity, or Frame Relay Connections and/or PVCs or CCS/SS7 Port Terminations will be treated as a partial cancellation and charges will be determined as set forth in 5.5.3(B) preceding.

Original Page 6-1

ACCESS SERVICE

6. Switched Access Service

6.1 General

Switched Access Service, which is available to customers for their use in furnishing their services to end users, provides a twopoint communications path between a customer designated premises and an end user's premises. It provides for the use of common terminating, switching, and trunking facilities and for the use of common subscriber plant of the Telephone Company. Switched Access Service provides for the ability to originate calls from an end user's premises to a customer designated premises, and to terminate calls from a customer designated premises to an end user's premises in the LATA where it is provided. Specific references to material describing the elements of Switched Access Service are provided in 6.1.3 and 6.5 through 6.9 following.

Rates and charges for Switched Access Service depend generally on the specific Feature Group ordered by the customer, e.g., for MTS or WATS services or MTS/WATS equivalent services, and whether it is provided in a Telephone Company end office that is equipped to

provide equal or non-equal access. Rates and charges for Switched Access Service are set forth in 17.2 following. The application of rates for Switched Access Service is described in 6.4 following. Rates and charges for services other than Switched Access Service, e.g., a customer's interLATA toll message service, may also be applicable when Switched Access Service is used in conjunction with these other services. Descriptions of such applicability are provided in 6.4.5, 6.4.9, 6.5.1(H), 6.5.3, 6.6.1(G), 6.6.2(D), 6.7.1(F) and 6.8.1(E) following. Finally, a credit is applied against line side Switched Access Service charges as described in 6.4.8 following.

6. Switched Access Service (Cont'd)

- 6.1 General (Cont'd)
 - Description and Provision of Switched Access Service 6.1.1 Arrangements
 - Description (A)

Switched Access Service is provided in four different Feature Group arrangements which are service categories of standard and optional features. These are differentiated by their technical characteristics, e.g., line side vs. trunk side connection at the Telephone Company first point of switching. They are also differentiated by optional feature availability and the manner in which the end user accesses them in originating calling, e.g., with or without access codes of various lengths and digits.

- The provision of each Feature Group requires Local Transport facilities, including an Entrance Facility where required, and the appropriate End Office functions. In addition, Special Access Service may, at the option of the customer, be connected with Feature Groups A, B, C, or D at Telephone Company designated WATS Serving Offices.
- There are three specific transmission specifications (i.e., Types A, B and C) that have been identified for the provision of Feature Groups. The technical specifications for the Entrance Facility and Direct Trunked Transport are the same as those set forth in Section 7. following for Voice Grade, High Capacity and Synchronous Optical Channel Services. The specifications

provided are dependent on the Interface Group and the routing of the service, i.e., whether the service is routed directly to the end office or via an access tandem. The parameters for the transmission specifications are set forth in 15.1.2 following.

6. Switched Access Service (Cont'd)

- 6.1 General (Cont'd)
 - 6.1.1 Description and Provision of Switched Access Service Arrangements (Cont'd)

(A) Description (Cont'd)

- Feature Groups are arranged for either originating, terminating or two-way calling, based on the customer end office switching capacity ordered. Originating calling permits the delivery of calls from Telephone Exchange Service locations to the customer designated premises. Terminating calling permits the delivery of calls from the customer designated premises to Telephone Exchange Service locations. Two-way calling permits the delivery of calls in both directions, but not simultaneously. The Telephone Company will determine the type of calling to be provided unless the customer requests that a different type of directional calling is to be provided. In such cases, the Telephone Company will work cooperatively with the customer to determine the directionality.
- There are various optional features associated with Local Transport, Common Switching and Transport Termination available with the Feature Groups. In addition, the Interim NXX Translation and Operator Transfer Service optional features are available with Feature Group C and Feature Group D.
- Operator Transfer Services will be provided over FGC or FGD switched access service trunks from the operator service location to the customer's premises. Where required by technical limitations, a separate FGC or FGD trunk group will be established for Operator Transfer Service. The operator service location will provide trunk answer and disconnect supervisory signaling to the customer.
- Detailed descriptions of each of the available Feature Groups are set forth in 6.5 through 6.9 following. Each Feature Group is described in terms of its specific physical characteristics and calling capabilities, the optional features available for use with it and the standard testing capabilities.
- The Common Switching and Transport Termination optional features, which are described in 6.10 following, unless specifically stated otherwise, are available at all Telephone Company end office switches.

- 6. Switched Access Service (Cont'd)
 - 6.1 General (Cont'd)
 - 6.1.1 Description and Provision of Switched Access Service Arrangements (Cont'd)
 - (B) Manner of Provision
- Switched Access is furnished in either quantities of lines or trunks, or in busy hour minutes of capacity (BHMCs). FGA Access and FGB Access are furnished on a per-line or per-trunk basis respectively. FGC Access and FGD Access are furnished on a BHMC and on a per trunk basis as set forth in 5.2 preceding.
- BHMCs are differentiated by type and directionality of traffic carried over a Switched Access Service arrangement. Differentiation of traffic among BHMC types is necessary for the Telephone Company to properly design Switched Access Service to meet the traffic carrying capacity requirement of the customer.
- There are three major BHMC categories identified as: Originating, Terminating and Directory Assistance. Originating BHMCs represent access capacity within a LATA for carrying traffic from the end user to the customer; Terminating BHMCs represent access capacity within a LATA for carrying traffic from the customer to the end user; and, Directory Assistance BHMCs represent access capacity within a LATA for carrying Directory Assistance traffic from the customer to a Directory Assistance location. When ordering capacity for FGC Access or FGD Access in BHMCs, the customer must at a minimum specify such access capacity in terms of Originating BHMCs and/or

Terminating BHMCs.

6. Switched Access Service (Cont'd)

- 6.1 General (Cont'd)
 - 6.1.1 Description and Provision of Switched Access Service Arrangements (Cont'd)
 - (B) Manner of Provision (Cont'd)

Because some customers will wish to further segregate their originating traffic into separate trunk groups, or because segregation may be required by network considerations originating

BHMCs are further categorized into Domestic, 700, 800 series, 900, Operator, IDDD and Operator Transfer Services. Domestic BHMCs represent access capacity for carrying only domestic

- traffic other than 700, 800 series, 900, Operator and Operator Transfer Services traffic; IDDD BHMCs represent access capacity for carrying only
- international traffic; and, 700, 800 series, 900, Operator and Operator Transfer Services BHMCs represent access capacity for carrying,
- respectively, only 700, 800 series, 900, Operator or Operator Transfer Services traffic. When ordering such types of access capacity, the

customer must specify Domestic, 700, 800 series, 900, Operator, IDDD or Operator Transfer Services BHMCs.

6.1.2 Ordering Options and Conditions

Switched Access Service is ordered under the Access Order provisions set forth in 5.2 preceding. Also, included in that section are regulations concerning miscellaneous service order charges which may be associated with Switched Access Service ordering (e.g., Service Date Changes, Cancellations, etc.).

6.1.3 Rate Categories

There are four rate categories which apply to Switched Access Service:

- Local Transport (described in 6.1.3(A) following)
- End Office (described in 6.1.3(B) following)
- Chargeable Optional Features (described in 6.1.3(C) following)
- Common Line (described in Section 3. preceding)

6. <u>Switched Access Service</u> (Cont'd)

- 6.1 General (Cont'd)
 - 6.1.3 <u>Rate Categories</u> (Cont'd)

RESERVED FOR FUTURE USE

6. Switched Access Service (Cont'd)

- 6.1 General (Cont'd)
 - 6.1.3 Rate Categories (Cont'd)
 - (A) Local Transport

The Local Transport rate category establishes the charges related to the transmission and tandem switching facilities between the customer designated premises and the end office switch(es), which may be a Remote Switching Module(s) or WATS Serving Office, where the customer's traffic is switched to originate or terminate the customer's communications. Mileage measurement rules are set forth in 6.4.6 following and in this section.

Local Transport is a two-way voice frequency transmission path composed of facilities determined by the Telephone Company. The two-way voice frequency transmission path permits the transport of calls in the originating direction (from the end user end office switch to the customer designated premises) and in the terminating direction (from the customer designated premises to the end office switch), but not simultaneously. The voice frequency transmission path may be comprised of any form or configuration of plant capable of and typically used in the telecommunications industry for the transmission of voice and associated telephone signals within the frequency bandwidth of approximately 300 to 3000 Hz. The customer must specify the choice of facilities (i.e., Voice Grade 2 or 4 wire, High Capacity DS1 or DS3 or Synchronous Optical Channel OC3 or OC12) to be used in the provision of the Direct Trunked Transport or Entrance Facility. High Capacity DS3 and Synchronous Optical Channel facilities are only available at certain wire centers in the Telephone Company's network.

The customer must specify when ordering (1) whether the service is to be directly routed to an end office switch or through an access tandem switch, (2) the type of Direct Trunked Transport and whether it will overflow to Tandem Switched Transport when service is directly routed to an end office, (3) the type of Entrance Facility, (4) the directionality of the service, and (5) when multiplexing is required, the hub(s) at which the multiplexing will be provided.

6. Switched Access Service (Cont'd)

- 6.1 General (Cont'd)
 - 6.1.3 Rate Categories (Cont'd)
 - (A) Local Transport (Cont'd)

When the customer has both Tandem Switched Transport and Direct Trunked Transport at the same end office, the customer will be provided Alternate Traffic Routing as set forth in 6.4.6 following.

Direct Trunked Transport is available at all tandems and at all end offices except those not having the capability to provide Direct Trunked Transport. Direct Trunked Transport is not available: (1) from end offices that provide equal access through a Centralized Equal Access arrangement, or (2) from end offices that lack recording or measurement capability.

Normally, Direct Trunked Transport of originating 800 series calls from an end office is available only from Service Switching Point (SSP) equipped end offices. However, certain SSP equipped end offices cannot accommodate the direct trunking of the 800 series (other than the 800 service access code) service access code. Additionally, certain non-SSP equipped end offices can accommodate direct trunking of originating 800 series calls.

6. Switched Access Service (Cont'd)

- 6.1 General (Cont'd)
 - 6.1.3 Rate Categories (Cont'd)
 - (A) Local Transport (Cont'd)

Unless otherwise ordered by the F.C.C., where the Telephone Company elects to provide equal access through a Centralized Equal Access arrangement, the Telephone Company will designate the serving wire center. The designated SWC will normally be that wire center which provides dial tone to the telephone company Centralized Equal Access tandem office. When service is provided in cooperation with a non telephone company provider of Centralized Equal Access, the SWC will be that wire center which would normally provide dial tone to the telephone company point of interconnection with the non telephone company provider of Centralized Equal Access specified in the tariff of the Centralized Equal Access provider.

6. Switched Access Service (Cont'd)

- 6.1 General (Cont'd)
 - 6.1.3 Rate Categories (Cont'd)
 - (A) Local Transport (Cont'd)

Local Transport is provided at the rates and charges set forth in 17.2.2 and 17.5.1 following. The application of these rates with respect to individual Feature Groups is as set forth in 6.4.1(C) following. When more than one Telephone Company is involved in providing the Switched Access Service, the Local Transport rates are applied as set forth in 2.4.7 preceding.

The Local Transport Rate Category includes five classifications of rate elements: (1) Entrance Facility, (2) Direct Trunked Transport, (3) Tandem Switched Transport, (4) Transport Interconnection Charge, and (5) Multiplexing.

(1) Entrance Facility

The Entrance Facility recovers a portion of the costs associated with a communications path between a customer designated premises and the serving wire center of that premises. Included as part of the Entrance Facility is a standard channel interface arrangement which defines the technical characteristics associated with the type of facilities to which the access service is to be connected at the customer designated premises and the type of signaling capability, if any.

Five types of Entrance Facility are available:

rate of 622.08 Mbps.

Voice Grade 2 or 4 wire an analog channel with an approximate bandwidth of 300 to 3000 Hz;
High Capacity DS1 an isochronous serial digital channel with a rate of 1.544 Mbps;
High Capacity DS3 an isochronous serial digital channel with a rate of 44.736 Mbps;
Synchronous Optical Channel OC3 a synchronous optical channel with a rate of 155.52 Mbps;
Synchronous Optical Channel OC12 a synchronous optical channel with a

6. Switched Access Service (Cont'd)

- 6.1 General (Cont'd)
 - 6.1.3 Rate Categories (Cont'd)
 - (A) Local Transport (Cont'd)
 - (1) <u>Entrance Facility</u> (Cont'd)

The minimum period for which a High Capacity DS3 or Synchronous Optical Channel Entrance Facility is provided is twelve months.

One charge applies for each Entrance Facility that is terminated at a customer designated premises. This charge specified in 17.2.2 following will apply even if the customer designated premises and the serving wire center are collocated in a Telephone Company building.

A customer's Local Transport may be connected to the Entrance Facility of another customer, providing the other customer submits a Letter of Authorization for this connection and assumes full responsibility for the cost of the Entrance Facility.

6. Switched Access Service (Cont'd)

- 6.1 General (Cont'd)
 - 6.1.3 Rate Categories (Cont'd)
 - (A) Local Transport (Cont'd)
 - (2) Direct Trunked Transport

The Direct Trunked Transport rate elements recover a portion of the cost associated with a communications path or circuits dedicated to the use of a single customer between:

- the serving wire center and an end office,
- the serving wire center and a tandem,
- the serving wire center and a hub,
- a hub and an end office,
- the serving wire center and an ADM equipped wire center where add/drop multiplexing functions are performed,
- an ADM equipped wire center and an end office.

Direct Trunked Transport is available at all tandems and to all end offices except those end offices identified by the Telephone Company as not having the capability to provide Direct Trunked Transport.

Direct Trunked Transport is not available: (1) from end offices that provide equal access through a Centralized Equal Access arrangement, or (2) from end offices that lack recording or measurement capability.

Normally, Direct Trunked Transport of originating 800 series calls from an end office is available only from Service Switching Point (SSP) equipped end offices. However, certain SSP equipped end offices cannot accommodate the direct trunking of the 800 series (other than the 800 service access code) service access code. TAdditionally, certain non-SSP equipped end offices can accommodate direct trunking of originating 800 series calls.

6. Switched Access Service (Cont'd)

- 6.1 General (Cont'd)
 - 6.1.3 Rate Categories (Cont'd)
 - (A) Local Transport (Cont'd)
 - (2) Direct Trunked Transport (Cont'd)

Five types of Direct Trunked Transport are available:

- Voice Grade 2 or 4 wire an analog channel with an approximate bandwidth of 300 to 3000 Hz;
- High Capacity DS1 an isochronous serial digital channel with a rate of 1.544 Mbps;
- High Capacity DS3 an isochronous serial digital channel with a rate of 44.736 Mbps;
- Synchronous Optical Channel OC3 a synchronous optical channel with a rate of 155.52 Mbps;
- Synchronous Optical Channel OC12 a synchronous optical channel with a rate of 622.08 Mbps.

High Capacity DS3 Direct Trunked Transport can not be terminated at end offices that are not identified as hub offices that provide DS3 to DS1 multiplexing.

Synchronous Optical Channel Service OC3 or OC12 Direct Trunked Transport can not be terminated at end offices that are not identified as ADM equipped wire centers that provide OC3 to DS1 or OC12 to OC3 Add/Drop Multiplexing.

Additionally, DS1 Direct Trunked Transport can not be terminated at end offices that are not identified as hub offices that provide DS1 to Voice Grade multiplexing or are not electronic end offices.

Issued: May 23, 2002

6. Switched Access Service (Cont'd)

- 6.1 <u>General</u> (Cont'd)
 - 6.1.3 <u>Rate Categories</u> (Cont'd)
 - (A) Local Transport (Cont'd)
 - (2) <u>Direct Trunked Transport</u> (Cont'd)

Direct Trunked Transport rates consist of a Direct Trunked Facility rate specified in 17.2.2 following which is applied on a per mile basis and a Direct Trunked Termination rate which is applied at each end of each measured segment of the Direct Trunked Facility (e.g., at the end office, tandem, hub, ADM equipped wire center, and serving wire center). When the Direct Trunked Facility mileage is zero, neither the Direct Trunked Facility rate nor the Direct Trunked Termination rate will apply.

The Direct Trunked Facility rate recovers a portion of the costs of transmission facilities, including intermediate transmission circuit equipment, between the end points of the interoffice circuits.

The Direct Trunked Termination rate specified in 17.2.2 following recovers a portion of the costs of the circuit equipment that is necessary for the termination of each end of the Direct Trunked Facility.

The minimum period for which High Capacity DS3 or Synchronous Optical Channel Direct Trunked Transport is provided is twelve months.

6. Switched Access Service (Cont'd)

- 6.1 <u>General</u> (Cont'd)
 - 6.1.3 Rate Categories (Cont'd)
 - (A) Local Transport (Cont'd)
 - (3) Tandem Switched Transport

The Tandem Switched Transport rate elements recover a portion of the costs associated with a communications path between a tandem and an end office on circuits that are switched at a tandem switch.

Tandem Switched Transport rates consist of a Tandem Switching rate, a Tandem Switched Facility rate, and a Tandem Switched Termination rate.

In those instances where an SSP equipped end office is capable of handling 800 traffic on a direct trunked basis but incapable of handling 800 series (other than the 800 service access code) traffic on a direct trunked basis, a full credit will be provided for tandem switched transport charges associated with FGC and FGD service for 888 traffic delivered at the tandem. This results in all 800 series traffic being rated as direct trunked transport regardless of whether the SSP equipped end office is capable of handling 800 series (other than the 800 service access code) traffic on a direct trunked basis.

(a) The Tandem Switching rate recovers a portion of the costs of switching traffic through an access tandem. The Tandem Switching rate specified in 17.2.2 following is applied on a per access minute per tandem basis for all originating and all terminating minutes of use switched at the tandem.

- 6. Switched Access Service (Cont'd)
 - 6.1 General (Cont'd)
 - 6.1.3 Rate Categories (Cont'd)
 - (A) Local Transport (Cont'd)
 - (3) Tandem Switched Transport (Cont'd)
 - (b) The Tandem Switched Facility rate recovers a portion of the costs of transmission facilities, including intermediate transmission circuit equipment, between the end points of interoffice circuits. The Tandem Switched Facility rate specified in 17.2.2 following is applied on a per access minute per mile basis for all originating and terminating minutes of use routed over the facility.
 - The Tandem Switched Termination rate (C) recovers a portion of the costs of circuit equipment necessary for the termination of each end of each measured segment of the Tandem Switched Facility. The Tandem Switched Termination rate specified in 17.2.2 following is applied on a per access minute basis (for all originating and terminating minutes of use routed over the facility) at each end of each measured segment of Tandem Switched Facility (e.g., at the end office, Feature Group A dial tone office, host office and the access tandem). When the Tandem Switched Facility mileage is zero, neither the Tandem Switched Facility rate nor the Tandem Switched Termination rate will apply.
 - (4) Transport Interconnection Charge

The Transport Interconnection Charge recovers the costs associated with Local Transport that are not recovered by the other Local Transport Rate Categories (i.e., Entrance Facility, Direct Trunked Transport, Tandem Switched Transport and Multiplexing) or by dedicated signaling (i.e., SS7) rates. The Transport Interconnection Charge specified in 17.2.2 and 17.5.1 following applies to both Tandem Switched and Direct Trunked access minutes of use.

6. Switched Access Service (Cont'd)

- 6.1 General (Cont'd)
 - 6.1.3 Rate Categories (Cont'd)
 - (A) Local Transport (Cont'd)
 - (5) Multiplexing

Multiplexing provides an arrangement for converting a single, higher capacity or bandwidth circuit to several lower capacity or bandwidth circuits.

When a derived channel is itself multiplexed to derive additional channels with a lesser capacity, this is referred to as cascade multiplexing. When cascade multiplexing occurs, a charge for the additional multiplexing function applies. When cascade multiplexing is performed at different hubbing locations, Direct Trunked Transport charges also apply between the hubs.

Multiplexing is only available at equiped TELEPHONE COMPANY wire centers.

The following multiplexing arrangements are offered for use with Switched Access Service.

- (a) DS3 to DS1 Multiplexing charges specified in 17.2.2 following apply when a High Capacity DS3 Entrance Facility or High Capacity DS3 Direct Trunked Transport is connected with High Capacity DS1 Direct Trunked Transport. The DS3 to DS1 multiplexer will convert a 44.736 Mbps channel to 28 DS1 channels using digital time division multiplexing.
- (b) DS1 to Voice Grade Multiplexing charges specified in 17.2.2 following apply when a High Capacity DS1 Entrance Facility or High Capacity DS1 Direct Trunked Transport is connected with Voice Grade Direct Trunked Transport. However, a DS1 to Voice Grade Multiplexing Charge does not apply when a High Capacity DS1 Entrance Facility or High Capacity DS1 Direct Trunked Transport is terminated at an electronic end office and only Switched Access Service is provided over the DS1 facility (i.e., Voice Grade Special Access channels are not derived). The DS1 to Voice Grade multiplexer will convert a 1.544 Mbps channel to 24 Voice Grade channels.

6. Switched Access Service (Cont'd)

- 6.1 General (Cont'd)
 - 6.1.3 Rate Categories (Cont'd)
 - (A) Local Transport (Cont'd)
 - (6) Add/Drop Multiplexing

Add/Drop Multiplexing provides a type of multiplexing function in connection with Synchronous Optical Channel Service that allows lower level signals to be added or dropped from a high speed optical carrier channel within a Telephone Company wire center.

The Add/Drop Multiplexing Central Office Port charge specified in 17.2.2 applies to the interface provided at a Telephone Company wire center for the purpose of adding or dropping lower capacity services from Synchronous Optical Channel Entrance Facilities or Direct Trunked Transport. Central Office Ports are available at the following speeds:

Central Office	Port	Speed	
OC3		155.52 Mbps	
DS3		44.736 Mbps	
DS1		1.544 Mbps	

Only OC3 channels may be derived from an OC12 service.

When an OC3 channel is derived from an OC12 service and is further de-multiplexed to obtain DS3 service, a DS3 port charge will apply in addition to the OC3 port charge.

When a DS3 channel is derived from an OC3 or OC12 service and is further de-multiplexed to obtain DS1 service, a DS3 to DS1 Multiplexing charge will apply in addition to the DS3 port charge.

When a DS1 channel is derived from an OC3 service, a DS1 port charge will apply.

When a DS1 channel is further de-multiplexed to a lower level signal, a DS1 to Voice Grade Multiplexing charge will also apply.

6. Switched Access Service (Cont'd)

- 6.1 General (Cont'd)
 - 6.1.3 Rate Categories (Cont'd)
 - (A) Local Transport (Cont'd)
 - (6) Add/Drop Multiplexing (Cont'd)

Add/Drop Multiplexing is only available at wire centers identified by the Telephone Company

(7) Customer Node

A Customer Node charge specified in 17.2.2 applies when the Telephone Company provides terminal equipment at the customer designated premises for termination of a Synchronous Optical Channel Entrance Facility. The Customer Node charge is determined by the level of optical service (i.e., OC3 or OC12) delivered to the premises. Each Customer Node must be configured with one or more Customer Premises Ports.

Customer Premises Port charges specified in 17.2.2 apply in conjunction with the Customer Node charge. Each Customer Premises Port provides the interface to derive a lower capacity service at the customer premises. The type and quantity of ports is determined by the customer and is based on the type of Customer Node selected and the number of DS1, DS3, STS-1 and/or OC3 channels ordered. Customer Premises Ports are available at the following speeds:

Customer Premises Port	Speed	
OC3	155.52	Mbps
STS-1	51.84	Mbps
DS3	44.736	Mbps
DS1	1.544	Mbps

(8) Interface Groups

Ten Interface Groups are provided for terminating the Entrance Facility at the customer's designated premises. Technical specifications concerning the available interface groups are set forth in 15.1 following.

6. Switched Access Service (Cont'd)

- 6.1 General (Cont'd)
 - 6.1.3 Rate Categories (Cont'd)
 - (A) Local Transport (Cont'd)
 - (9) <u>Nonchargeable Optional Features</u>

Where transmission facilities permit, the individual transmission path between the customer's designated premises and the first point of switching, may at the option of the customer, be provided with the following optional features as set forth and described in 15.1.1(E) following.

- Supervisory Signaling
- Customer Specified Entry Switch Receive Level
- Customer Specification of Local Transport Termination
- 64 Clear Channel Capability

In addition to the above, Shared SONET Interoffice Ring Transport (SSRIT) is available as a nonchargeable optional feature with High Capacity DS3 or Synchronous Optical Channel Local Transport service from wire centers identified by the Telephone Company The SSRIT feature is set forth and described in 7.10.3(E) and 7.11.3(C) following.

When a customer subscribes to Common Channel Signaling (SS7) Network Connection Service (CCSNC Service), the following optional features are made available and are described in 6.10.1 following.

- Signaling System 7 (SS7) Signaling
- Calling Party Number
- Carrier Selection Parameter
- Charge Number Parameter
- Carrier Identification Parameter

- 6. Switched Access Service (Cont'd)
 - 6.1 General (Cont'd)
 - 6.1.3 Rate Categories (Cont'd)
 - (A) <u>Local Transport</u> (Cont'd)
 - (8) Chargeable Optional Features

Common Channel Signaling, Signaling System 7 (CCS/SS7) Network Connection (CCSNC) Service provides a signaling path between a customer's designated Signaling Point of Interface (SPOI) and a Telephone Company's Signaling Transfer Point (STP). CCSNC is provided as set forth in 6.10.3 following.

800 Data Base Access Service is provided to all customers in conjunction with FGC and FGD switched access service. A Basic or Vertical Feature Query charge, as set forth in 17.2.2 (B) following, is assessed for each completed query returned from the 800 data base whether or not the actual call is delivered to the customer. The query is considered completed when the appropriate call routing information is returned to the Service Switching Point (SSP) that launched the query. The Basic Query provides the identification of the customer to whom the call will be delivered and includes area of service routing which allows routing of 800 series calls by telephone companies to different interexchange carriers based on the Local Access Transport Area (LATA) in which the call originates. The Vertical Feature Query provides this same customer identification function in addition to vertical features which may include: (1) call validation (ensuring that calls originate from subscribed service areas); (2) POTS translation of 800 series numbers (which is generally necessary for the routing of 800 series calls); (3) alternate POTS translation (which allows subscribers to vary the routing of 800 series calls based on factors such as time of day, place of origination of the call, etc.); and (4) multiple carrier routing (which allows subscribers to route to different carriers based on factors similar to those in (3)).

(B) End Office

The End Office rate category establishes the charges related to the local end office switching and end user termination functions necessary to complete the transmission of Switched Access communications to and from the end users served by the local end office. The End Office rate category includes the Local Switching and Information Surcharge rate elements. Directory Assistance Service is set forth in Section 9. following.

Issued: May 23, 2002

6. Switched Access Service (Cont'd)

- 6.1 General (Cont'd)
 - 6.1.3 Rate Categories (Cont'd)
 - (B) End Office (Cont'd)
 - (1) Local Switching

The Local Switching rate element establishes the charges related to the use of end office switching equipment, the terminations in the end office of end user lines, the terminations of calls at Telephone Company Intercept Operators or recordings, the STP costs, and the SS7 signaling function between the end office and the Signaling Transfer Point.

6. Switched Access Service (Cont'd)

- 6.1 General (Cont'd)
 - 6.1.3 Rate Categories (Cont'd)
 - (B) End Office (Cont'd)
 - (1) Local Switching (Cont'd)

Local Switching does not apply to Feature Groups B and D Switched Access Services associated with Wireless Switching Center (WSCs) directly interconnected to a Telephone Company access tandem office.

Where end offices are appropriately equipped, international dialing may be provided as a capability associated with Local Switching which provides local dial switching for Feature Groups C and D. International dialing provides the capability of switching international calls with service prefix and address codes having more digits than are capable of being switched through a standard FGC or FGD equipped end office.

Rates for Local Switching are set forth in 17.2.3 following. The application of these rates with respect to individual Feature Groups is as set forth in 6.4.1(C) following.

There are four types of functions included in the Local Switching rate element: Common Switching, Transport Termination, Line Termination and Intercept. These are described in (a) through (d) following.

6. Switched Access Service (Cont'd)

- 6.1 General (Cont'd)
 - 6.1.3 Rate Categories (Cont'd)
 - (B) End Office (Cont'd)
 - (1) Local Switching (Cont'd)
 - (a) Common Switching

Common Switching provides the local end office switching functions associated with the various access (i.e., Feature Group) switching arrangements. The Common Switching arrangements provided for the various Feature Group arrangements are described in 6.5 through 6.9 following.

Included as part of Common Switching are various nonchargeable optional features which the customer can order to meet the customer's specific communications requirements. These optional features are described in 6.10.1 following.

(b) Transport Termination

Transport Termination functions provide for the line or trunk side arrangements which terminate the Local Transport facilities. Included as part of these functions are various nonchargeable optional termination arrangements. These optional terminating arrangements are described in 6.10.2 following.

The number of Transport Terminations provided will be determined by the Telephone Company as set forth in 6.2.5 following.

6. Switched Access Service (Cont'd)

- 6.1 General (Cont'd)
 - 6.1.3 Rate Categories (Cont'd)
 - (B) End Office (Cont'd)
 - (1) Local Switching (Cont'd)
 - (c) Line Termination

Line Termination provides for the terminations of end user lines in the local end office. There are two types of Line Terminations, i.e., Common Line Terminations and Special Access Service Terminations utilized in the provision of WATS or WATS-type services at Telephone Company designated WATS Serving Offices.

The above Special Access Service Terminations are differentiated by line side vs. trunk side terminations. In addition, there are various types of originating and terminating line side terminations depending on the type of signaling associated with the Special Access Service. Line side terminations are available with either dial pulse or dual tone multifrequency address signaling.

6. Switched Access Service (Cont'd)

- 6.1 General (Cont'd)
 - 6.1.3 Rate Categories (Cont'd)
 - (B) End Office (Cont'd)
 - (1) Local Switching (Cont'd)
 - (d) Intercept

The Intercept function provides for the termination of a call at a Telephone Company Intercept operator or recording. The operator or recording tells a caller why a call, as dialed, could not be completed, and if possible, provides the correct number.

(2) Information Surcharge

Information Surcharge rates are assessed to a customer based on the total number of access minutes. Information Surcharge rates are as set forth in 17.2.3(B) following. The application of these rates with respect to individual Feature Groups is as set forth in 6.4.1(C) following.

The Information Surcharge does not apply to Feature Groups B and D Switched Access Services associated with Wireless Switching Centers (WSCs) directly interconnected to a Telephone Company access tandem office.

The number of end office switching transmission paths will be determined as set forth in 6.2.5 following.

6. Switched Access Service (Cont'd)

- 6.1 General (Cont'd)
 - 6.1.3 Rate Categories (Cont'd)
 - (C) Chargeable Optional Features

Where facilities permit, the Telephone Company will, at the option of the customer, provide the following chargeable optional features.

(1) Interim NXX Translation

The Interim NXX Translation rate element provides for customer identification of nondata base services when calls are directed by end users in the 1+SAC+NXX-XXXX (e.g., 1+900+NXX-XXXX) format. The NXX codes are assigned to specific customers in conformance with the North American Numbering Plan (NANP). NXX codeassignment(s) will be made by the NANP Coordinator. The Telephone Company will use the NXX code to identify the customer to whose point of termination the traffic is to be delivered, (i.e., at appropriately equipped electronic end offices, access tandems or through contracted arrangements with other parties.) It is then the responsibility of the customer to do any further translation the customer deems necessary to route the call. Customer assigned NXX codes which have not been ordered will be blocked.

6. Switched Access Service (Cont'd)

- 6.1 General (Cont'd)
 - 6.1.3 Rate Categories (Cont'd)
 - (C) Chargeable Optional Features (Cont'd)
 - (1) Interim NXX Translation (Cont'd)

A nonrecurring charge, as set forth in 17.2.1 following, is associated with this optional feature. This nonrecurring charge is assessed by the Telephone Company on a per order, per LATA or Market Area basis and is applied in lieu of the Access Order Charge specified in 17.4.1(A) following. The nonrecurring charge is assessed only by the Telephone Company that provides the final translation function. A Telephone Company is said to have provided the final Interim NXX Translation when its translation identifies the customer's traffic and this traffic is then delivered to the customer's point of termination without any further translation. The description and application of this charge with respect to Feature Group C and Feature Group D is as set forth in 6.4.1(B)(2) and 6.4.1(C)(2)following.

(2) Operator Transfer Services

Operator Transfer Service may be provided with Feature Group C or Feature Group D Switched Access Service at Telephone Company designated Operator Services location. Operator Transfer Service is an originating service. The rate is assessed per 0- call transferred to a customer's operator. An 0call is considered transferred when the Telephone Company Operator activates the switch transferring the call to the designated customer and the customer acknowledges receipt.

In addition to the Operator Transfer Service charge described above and in 6.10.3(B) following, Feature Group C or Feature Group D Switched Access rates and charges as set forth in 6.4.1(B)(1) and 6.4.1(C) following and Carrier Common Line Charges set forth in 3.8.5 preceding will apply per minute of use for Operator Transfer Service.

6. Switched Access Service (Cont'd)

- 6.1 General (Cont'd)
 - 6.1.3 Rate Categories (Cont'd)
 - (C) Chargeable Optional Features (Cont'd)
 - (2) Operator Transfer Services (Cont'd)

Operator Transfer Service charges, provided for in this tariff, are applied only to those calls actually transferred by the Telephone Company to the customer's operator.

(3) 800 Data Base Access Service

800 Data Base Access Service is provided to all customers in conjunction with FGC and FGD switched access service. When a 1+800 series+NXX-XXXX call is originated by an end user, the Telephone Company will utilize the Signaling System 7 (SS7) network to query an 800 data base to identify the customer to whom the call will be delivered and provide vertical features based on the dialed ten digits. The call will then be routed to the identified customer over FGC or FGD switched access. The 800 series includes the following service access codes: 800, 888, 877, 866, 855, 844, 833 and 822.

A Basic or Vertical Feature Query charge, as set forth in 17.2.2(B) following, is assessed for each completed query returned from the data base identifying the customer to whom the call will be delivered whether or not the actual call is delivered to the customer. The query is considered completed when the appropriate call routing information is returned to the Service Switching Point (SSP) that launched the query. The Basic Query provides the identification of the customer to whom the call will be delivered and includes area of service routing which allows routing of 800 series calls by telephone companies to different interexchange carriers based on the Local Access Transport Area (LATA) in which the call originates. The Vertical Feature Query provides the same customer identification as the basic query and vertical features which may include: (1) call validation, (ensuring that calls originate from subscribed service areas); (2) POTS translation of 800 series numbers; (3) alternate POTS translation (which allows subscribers to vary the routing of 800 series calls based on factors such as time of day, place or origination of the call, etc.); and (4) multiple carrier routing (which allows subscribers to route to different carriers based on factors similar to those in (3)).

6. Switched Access Service (Cont'd)

- 6.1 General (Cont'd)
 - 6.1.3 Rate Categories (Cont'd)
 - (C) Chargeable Optional Features (Cont'd)
 - (3) 800 Data Base Access Service (Cont'd)

The description and application of this charge with respect to Feature Group C or Feature Group D is as set forth in 6.4.1(C)(2) and 6.4.1(C)(8) following.

6. Switched Access Service (Cont'd)

- 6.1 General (Cont'd)
 - 6.1.4 Special Facilities Routing

Any customer may request that the facilities used to provide Switched Access Service be specially routed. The regulations for Special Facilities Routing (i.e., Avoidance, Diversity and Cable-Only) are set forth in Section 11. following.

6.1.5 Design Layout Report

At the request of the customer, the Telephone Company will provide to the customer the makeup of the facilities and services provided from the customer's premises to the first point of switching. This information will be provided in the form of a Design Layout Report. The Design Layout Report will be provided to the customer at no charge, and will be reissued or updated whenever these facilities are materially changed.

6.2 Undertaking of the Telephone Company

In addition to the obligations of the Telephone Company set forth in Section 2. preceding, the Telephone Company has certain other obligations concerning only the provision of Switched Access Service. These obligations are as follows:

6.2.1 Network Management

The Telephone Company will administer its network to insure the provision of acceptable service levels to all telecommunications users of the Telephone Company's network services. Generally, service levels are considered acceptable only when both end users and

6. Switched Access Service (Cont'd)

- 6.2 Undertaking of the Telephone Company (Cont'd)
 - 6.2.1 Network Management (Cont'd)

customers are able to establish connections with little or no delay encountered within the Telephone Company network. The Telephone Company maintains the right to apply protective controls, i.e., those actions, such as call gapping, which selectively cancel the completion of traffic, over any traffic carried over its network, including that associated with a customer's Switched Access Service. Generally, such protective measures would only be taken as a result of occurrences such as failure or overload of Telephone Company or customer facilities, natural disasters, mass calling or national security demands. In the event that the protective controls applied by the Telephone Company result in the complete loss of service by the customer, the customer will be granted a Credit Allowance for Service Interruption as set forth in 2.4.4(B)(3) preceding.

6.2.2 Transmission Specifications

Each Switched Access Service transmission path is provided with standard transmission specifications. There are three different standard specifications (Types A, B and C). The standard for a particular transmission path is dependent on the Feature Group, the Interface Group and whether the service is directly routed or via an access tandem. The available transmission specifications are set forth in 15.1.2 following. Data Transmission Parameters are also provided with each Switched Access Service transmission path. The Telephone Company will, upon notification by the customer that the data parameters set forth in 15.1.3 following are not being met, conduct tests independently or in cooperation with the customer, and take any necessary action to insure that the data parameters are met.

The Telephone Company will maintain existing transmission specifications on functioning service configurations installed prior to August 18, 1999, except that service configurations having performance specifications exceeding the standards set forth in 15.1.2 following will be maintained at the performance levels specified.

6. Switched Access Service (Cont'd)

- 6.2 Undertaking of the Telephone Company (Cont'd)
 - 6.2.2 Transmission Specifications (Cont'd)

The transmission specifications concerning Switched Access Service are limits which, when exceeded, may require the immediate corrective action of the Telephone Company. The transmission specifications are set forth in 15.1.2 following. Acceptance limits are set forth in Technical Reference GR-334-CORE. This Technical Reference also provides the basis for determining Switched Access Service maintenance limits.

Feature Group C and Feature Group D trunks equipped for Operator Transfer Service are subject to Feature Group C and Feature Group D transmission specifications, respectively, unless otherwise specified.

6.2.3 Provision of Service Performance Data

Subject to availability, end-to-end service performance data available to the Telephone Company through its own service evaluation routines, may also be made available to the customer based on previously arranged intervals and format. These data provide information on overall end-toend call completion and non-completion performance, e.g., customer equipment blockage, failure results and transmission performance. These data do not include service performance data which are provided under other tariff sections, e.g., testing service results. If data are to be provided in other than paper format, the charges for such exchange will be determined on an individual case basis.

6.2.4 Testing

(A) Acceptance Testing

At no additional charge the Telephone Company will, at the customer's request, cooperatively test at the time of installation, the following parameters: loss, Cnotched noise, C-message noise, 3-tone slope, d.c. continuity and operational signaling. When the Local Transport is provided with Interface Groups 2 through 10, and the Transport Termination is two-wire (i.e., there is a four-wire to two-wire conversion in Local Transport), balance parameters (equal level echo path loss) may also be tested.

6. Switched Access Service (Cont'd)

- 6.2 Undertaking of the Telephone Company (Cont'd)
 - 6.2.4 Testing (Cont'd)
 - (B) Routine Testing
- At no additional charge, the Telephone Company will, at the customer's request, test after installation on an automatic or manual basis, 1004 Hz loss, C-

message noise and Balance (Improved Return loss).

- In the case of automatic testing, the customer shall provide remote office test lines and 105 test lines with associated responders or their functional equivalent.
- The frequency of these tests will be that which is mutually agreed upon by the customer and the Telephone Company, but shall consist of not less than quarterly 1004 Hz Loss and C-message noise tests and an annual Balance test. Trunk test failures requiring customer participation for trouble resolution will be provided to the customer on an as-occurs basis.
- Additional tests may be ordered as set forth in 13.3.1 following. Charges for these additional tests are set forth in 17.4.4 following.

6. Switched Access Service (Cont'd)

- 6.2 Undertaking of the Telephone Company (Cont'd)
 - 6.2.5 Determination of Number of Transmission Paths

For Feature Groups A and B, which are ordered on a per line or per trunk basis respectively, and Feature Groups C and D when ordered on a per trunk basis the customer specifies the type of transport facilities and the number of channels in the order for service.

For Tandem Switched Transport, the Telephone Company will determine the number of Switched Access Service transmission paths to be provided for the Switched Access Feature Group C and D busy hour minutes of capacity ordered. The number of transmission paths will be developed using the total busy hour minutes of capacity by type (as described in 6.1.1(B) preceding) for the end offices for each Feature Group ordered from a customer's designated premises. The total busy hour minutes of capacity by type (e.g., originating, terminating, IDDD, Operator) for the end office will be converted to transmission paths using standard Telephone Company traffic engineering methods. The number of transmission paths provided shall be the number required based on (1) the use of access tandem switches and end office switches, (2) the use of the end office switches only, or (3) the use of the tandem switches only.

6. Switched Access Service (Cont'd)

- 6.2 <u>Undertaking of the Telephone Company</u> (Cont'd)
 - 6.2.6 Trunk Group Measurement Reports

Subject to availability, the Telephone Company will make available trunk group data in the form of usage in CCS, peg count and overflow, to the customer based on previously agreed to intervals.

6. Switched Access Service (Cont'd)

6.3 Obligations of the Customer

In addition to the obligations of the customer set forth in Section 2. preceding, the customer has certain specific obligations pertaining to the use of Switched Access Service. These obligations are as follows:

6.3.1 Report Requirements

Customers are responsible for providing the following reports to the Telephone Company, when applicable.

(A) Jurisdictional Reports

When a customer orders Switched Access Service for both interstate and intrastate use, the customer is responsible for providing reports as set forth in 2.3.11 preceding. Charges will be apportioned in accordance with those reports. The method to be used for determining the interstate charges is set forth in 2.3.12 preceding.

(B) Code Screening Reports

When a customer orders service class routing, trunk access limitation or call gapping arrangements, it must report the number of trunks and/or the appropriate codes to be instituted in each end office or access tandem switch, for each of the arrangements ordered.

6. Switched Access Service (Cont'd)

- 6.3 Obligations of the Customer (Cont'd)
 - 6.3.2 Trunk Group Measurement Reports

With the agreement of the customer, trunk group data in the form of usage in CCS, peg count and overflow for its end of all access trunk groups, where technologically feasible, will be made available to the Telephone Company. These data will be used to monitor trunk group utilization and service performance and will be based on previously arranged intervals and format.

6.3.3 Supervisory Signaling

The customer's facilities shall provide the necessary onhook, off-hook, answer and disconnect supervision.

6.3.4 Short Duration Mass Calling Requirements

When a customer offers service for which a substantial call volume is expected during a short period of time (e.g., 900 service media stimulated events), the customer must notify the Telephone Company at least 48 hours in advance of each peak period. Notification should include the nature, time, duration, and frequency of the event, an estimated call volume, and the telephone number(s) to be used.

On the basis of the information provided, the telephone Company may invoke network management controls, (e.g., call gapping and code blocking) to reduce the probability of excessive network congestion. The Telephone Company will work cooperatively with the customer to determine the appropriate level of such control.

6. Switched Access Service (Cont'd)

6.4 Rate Regulations

This section contains the specific regulations governing the rates and charges that apply for Switched Access Service.

6.4.1 Description and Application of Rates and Charges

There are two types of rates and charges that apply to Switched Access Service; recurring (usage and flat rates) and nonrecurring charges. These rates and charges are applied differently to the various rate elements as set forth in (C) following.

- (A) Recurring Rates
 - (1) Usage Rates for Switched Access Service are rates that apply on a per access minute or a per call basis. Access minute charges and per call charges are accumulated over a monthly period.
 - (2) Flat Rates for Switched Access Service are rates that apply on a per month per rate element basis.

(B) Nonrecurring Charges

Nonrecurring charges are one-time charges that apply for a specific work activity (i.e., installation or change to an existing service). The types of nonrecurring charges that apply for Switched Access Service are: installation of service, Interim NXX Translation optional feature, and service rearrangements. These charges, with the exception of the Interim NXX Translation optional feature, are in addition to the Access Order Charge as specified in 17.4.1(A) following.

- 6. Switched Access Service (Cont'd)
 - 6.4 Rate Regulations (Cont'd)
 - 6.4.1 Description and Application of Rates and Charges (Cont'd)
 - (B) Nonrecurring Charges (Cont'd)
 - (1) Installation of Service

For Entrance Facilities, a Local Transport nonrecurring installation charge, as set forth in 17.2.1(A) following, will be applied at the serving wire center for each Entrance Facility installed.

For Direct Trunked Transport ordered to the end office, a Local Transport nonrecurring trunk activation charge, as set forth in 17.2.1 (E) following, will be applied at the end office on a per order basis for each group of 24 Direct Trunked Transport trunks or fraction thereof that is activated at the end office.

For Direct Trunked Transport ordered to the access tandem, a Local Transport nonrecurring trunk activation charge, as set forth in 17.2.1(E) following, will be applied at the access tandem on a per order basis for each group of 24 Direct Trunked Transport trunks or fraction thereof that is activated at the access tandem.

For Tandem Switched Transport, a Local Transport nonrecurring trunk activation charge, as set forth in 17.2.1(E) following, will be applied at the access tandem on a per order basis for each group of 24 dedicated trunks or fraction thereof that is activated at the access tandem.

6. Switched Access Service (Cont'd)

- 6.4 Rate Regulations (Cont'd)
 - 6.4.1 Description and Application of Rates and Charges (Cont'd)
 - (B) Nonrecurring Charges (Cont'd)
 - (1) Installation of Service (Cont'd)

A maximum of 24 trunks can be activated on a DS1 facility and a maximum of 672 trunks can be activated on a DS3 facility.

For example, if a customer orders a DS1 Entrance Facility and requests activation of 18 of the available circuits, the customer will be charged one Local Transport High Capacity DS1 Installation nonrecurring charge at the serving wire center and one Direct Trunked Transport Activation nonrecurring charge at the end office. If at a later date the customer requests the activation of three more circuits, the customer will then be charged an additional Direct Trunked Transport Activation nonrecurring charge. These charges are in addition to the Access Order Charge as specified in 17.4.1(A) following.

(2) Interim NXX Translation Optional Feature

This nonrecurring charge applies to the initial order for the installation of the Interim NXX Translation optional feature with Feature Group C or Feature Group D Switched Access Service and for each subsequent order received to add or change NXX translation codes. This charge, if applicable, applies whether this optional feature is installed coincident with or at any time subsequent to the installation of Switched Access Services. This charge is applied by the Telephone Company per order, per LATA or Market Area. When it is necessary for multiple telephone companies to provide the translation function, the nonrecurring charge is assessed only by the Telephone Company that provides the final translation function which identifies the customer's traffic and this traffic is then delivered to the customer's point of termination without any further translation.

6. Switched Access Service (Cont'd)

- 6.4 Rate Regulations (Cont'd)
 - 6.4.1 Description and Application of Rates and Charges (Cont'd)
 - (B) Nonrecurring Charges (Cont'd)
 - (3) Service Rearrangements

All changes to existing services other than changes involving administrative activities and the off-hook supervisory signaling of FGA Access Services, will be treated as a discontinuance of the existing service and an installation of a new service. The nonrecurring charge described in (1) preceding will apply for this work activity. Moves that change the physical location of the point of termination are described and charged for as set forth in 6.4.4 following.

- If, due to technical limitations of the Telephone Company, a customer could not combine its Interim NXX traffic with its other trunk side Switched Access Services, no charge shall apply to combine these trunk groups when it becomes technically possible.

6. Switched Access Service (Cont'd)

- 6.4 Rate Regulations (Cont'd)
 - 6.4.1 Description and Application of Rates and Charges (Cont'd)
 - (B) Nonrecurring Charges (Cont'd)
 - (3) Service Rearrangements (Cont'd)

Administrative changes will be made without charge(s) to the customer. Administrative changes are as follows:

- Change of customer name,
- Change of customer or customer's end user premises address when the change of address is not a result of a physical relocation of equipment,
- Change in billing data (name, address, or contact name or telephone number),
- Change of agency authorization,
- Change of customer circuit identification,
- Change of billing account number,
- Change of customer test line number,
- Change of customer or customer's end user contact name or telephone number, and
- Change of jurisdiction.

Other changes made without charge to the customer are as follows:

- Changes and additions to existing Switched Access Services which are necessary due to Telephone Company initiated network reconfigurations, and required to provide the same grade of service to the customer that existed prior to the reconfiguration. Charges will apply to those changes and additions which are in excess of those required to provide the same grade of service and/or capacity. Grade of service will be as determined by industry standard engineering tables.

Issued: May 23, 2002

6. Switched Access Service (Cont'd)

- 6.4 Rate Regulations (Cont'd)
 - 6.4.1 Description and Application of Rates and Charges (Cont'd)
 - (B) Nonrecurring Charges (Cont'd)
 - (3) <u>Service Rearrangements</u> (Cont'd)

RESERVED FOR FUTURE USE

6. Switched Access Service (Cont'd)

- 6.4 Rate Regulations (Cont'd)
 - $\begin{array}{c} \text{6.4.1} \\ \hline \text{Description and Application of Rates and Charges} \\ \hline \text{(Cont'd)} \end{array}$
 - (B) Nonrecurring Charges (Cont'd)
 - (3) <u>Service Rearrangements</u> (Cont'd)

RESERVED FOR FUTURE USE

6. Switched Access Service (Cont'd)

- 6.4 Rate Regulations (Cont'd)
 - 6.4.1 Description and Application of Rates and Charges (Cont'd)
 - (B) Nonrecurring Charges (Cont'd)
 - (3) Service Rearrangements (Cont'd)

Changes to the point in time when the off-hook supervisory signal is provided in the originating call sequence i.e., when the off-hook supervisory signal is changed from being provided by the customer's equipment before the called party answers to being forwarded by the customer's equipment when the called party answers or vice versa, are subject to the Access Order Charge as set forth in 17.4.1(A) following.

For additions, changes or modifications to an optional feature which has a separate nonrecurring charge, that nonrecurring charge will apply.

For additions, changes, or modifications to optional features that do not have their own separate nonrecurring charges, an Access Order Charge as set forth in 17.4.1(A) following will apply (with the exception of the addition of 64 Clear Channel Capability to an existing service). When an optional feature is not required on each transmission path, but rather for an entire transmission path group, an end office or an access tandem switch, only one such charge will apply (i.e., it will not apply per transmission path).

When the 64 Clear Channel Capability optional feature is installed on an existing facility, the addition will be treated as a discontinuance and start of service and all associated non-recurring charges will apply.

For conversion of FGC and FGD trunks from multifrequency address signaling to SS7 signaling or from SS7 signaling to multifrequency address signaling, nonrecurring charges will apply as set forth in 17.2.1(D).

6. Switched Access Service (Cont'd)

- 6.4 Rate Regulations (Cont'd)
 - 6.4.1 <u>Description and Application of Rates and Charges</u> (Cont'd)
 - (C) Application of Rates

Rates are applied either as premium or non-premium rates.

The application of these rates is dependent upon the Feature Group, type of Entrance Facility, type of transport (e.g., Direct Trunked Transport, Tandem Switched Transport, type of Multiplexing) and the availability of equal access capabilities in the end office to which the service is provided.

The following rules provide the basis for applying the rates and charges:

(1) <u>Premium Rates</u>

Premium rates apply to all FGC access minutes when the service is provided to customers which furnish interstate MTS/WATS, to all access minutes that originate or terminate at end offices equipped with equal access (i.e., FGD) capabilities, and to Directory Transport Service. Premium rates also apply to FGB and FGD access minutes that originate or terminate at a Wireless Switching Center (WSC) that is directly connected to a Telephone Company access tandem office. In addition, premium rates apply to FGA and FGB access minutes when utilized in the provision of MTS/WATS service.

6. Switched Access Service (Cont'd)

- 6.4 Rate Regulations (Cont'd)
 - 6.4.1 Description and Application of Rates and Charges (Cont'd)
 - (C) Application of Rates (Cont'd)
 - (1)Premium Rates (Cont'd)

In addition, premium rates always apply to the following Local Transport rate elements:

- Entrance Facility
- Direct Trunked FacilityDirect Trunked Termination
- Multiplexing
- Tandem Switched Facility
- Tandem Switched Termination
- Tandem Switching
- (2)Non-premium Rates

Non-premium rates do not apply to the following Local Transport rate elements:

- Entrance Facility
- Direct Trunked Facility Direct Trunked Termination
- Multiplexing
- Tandem Switched Facility
- Tandem Switched Termination
- Tandem Switching

Non-premium rates (i.e., discounted access minute rates) apply to all FGA and FGB access minutes (measured or assumed) originating or terminating in an end office which is not equipped with equal access capabilities. Non-premium rates do not apply to FGA and FGB access minutes when utilized in the provision of MTS/WATS service.

In addition, non-premium rates apply to FGC access minutes originating in an end office which is not equipped with equal access capabilities when the FGC service is used in conjunction with the Interim NXX Translation optional feature or 800 Data Base services by customers who do not furnish interstate MTS/WATS.

Non-premium rates do not apply to FGB ADA access minutes.

6. Switched Access Service (Cont'd)

- 6.4 Rate Regulations (Cont'd)
 - 6.4.1 Description and Application of Rates and Charges (Cont'd)
 - (C) Application of Rates (Cont'd)
 - (3) Abbreviated Dialing Arrangement (ADA)

At end offices that are equipped with equal access capabilities, premium rates apply to all FGB with ADA access minutes.

At end offices that are not equipped with equal access capabilities:

- Premium rates multiplied by the ADA rate factor set forth in 17.2.4 following apply to the following FGB rate elements:
 - Local Switching
 - Information Surcharge
 - Transport Interconnection Charge
- Premium rates apply to the following FGB rate elements with ADA access minutes:
 - Entrance Facility
 - Direct Trunked Termination
 - Directed Trunked Facility
 - Tandem Switched Termination
 - Tandem Switched Facility
 - Tandem Switching
 - Multiplexing

6. Switched Access Service (Cont'd)

- 6.4 Rate Regulations (Cont'd)
 - 6.4.1 Description and Application of Rates and Charges (Cont'd)
 - (C) Application of Rates (Cont'd)
 - (4) Transition Billing Arrangement

When FGA, or FGB Switched Access Service, except as set forth in (1) preceding, provided to an entry switch (i.e., dial tone office for FGA and access tandem for FGB) has usage originating from and/or terminating at both end offices that have been converted to equal access and end offices that have not been converted, the premium and non-premium rates will apply in the following manner:

- (a) All access minutes that originate from or terminate at the equal access end office(s) will be billed at premium rates. Access minutes that originate from or terminate at end offices not equipped with equal access capabilities, hereinafter referred to as non-premium access minutes, will continue to be billed at non-premium rates. Nonpremium rates will apply as follows depending on the type of service.
 - (i) For FGA and FGB services, the number of non-premium access minutes to be billed at non-premium rates is derived by subtracting the number of premium rated access minutes from the total number of access minutes.
 - (ii) Premium access minutes will be determined as set forth in (b) following.

6. Switched Access Service (Cont'd)

- 6.4 Rate Regulations (Cont'd)
 - 6.4.1 Description and Application of Rates and Charges (Cont'd)
 - (C) Application of Rates (Cont'd)
 - (4) Transition Billing Arrangement (Cont'd)
 - (b) The number of access minutes to be rated as premium access minutes is determined as follows:
 - Where end office specific usage data is available, premium rates apply to the measured access minutes originating from or terminating at the equal access end office(s).
 - (ii) Where end office specific usage data is not available for originating and/or terminating FGA or FGB, the total originating and/or terminating usage will be measured or assumed usage at the entry switch as set forth respectively in 6.5.4 and 6.6.4 following. Originating and/or terminating usage will then be apportioned between premium and non-premium access minutes.

6. Switched Access Service (Cont'd)

- 6.4 Rate Regulations (Cont'd)
 - 6.4.1 Description and Application of Rates and Charges (Cont'd)
 - (C) Application of Rates (Cont'd)
 - (4) Transition Billing Arrangement (Cont'd)
 - (b) (Cont'd)
 - (ii) (Cont'd)

Such apportionment will be based on the ratio of the number of subscriber lines in the access area (i.e., local calling areas for FGA originating minutes, LATA for FGA terminating minutes and end offices subtending the access tandem for FGB minutes) of the first point of switching that are served by equal access end offices to the total number of subscriber lines in that access area. The ratio thus developed is applied to the total measured or assumed originating FGA usage, terminating FGA usage, originating FGB usage or terminating FGB usage, as applicable, to determine the usage to be billed at premium rates, unless adjusted as set forth in (iii) following.

6. Switched Access Service (Cont'd)

- 6.4 Rate Regulations (Cont'd)
 - 6.4.1 Description and Application of Rates and Charges (Cont'd)
 - (C) Application of Rates (Cont'd)
 - (4) Transition Billing Arrangement (Cont'd)
 - (b) (Cont'd)
 - (ii) (Cont'd)

The ratios used to calculate the premium usage will be determined on a quarterly basis. The ratios to be used for the succeeding quarter will be provided to the customer with the last bill rendered in the quarter or mailed separately within five working days after the first day of the new quarter.

For purposes of administering this provision: (1) subscriber lines are defined as exchange service lines, Centrex lines and Centrex-type lines provided by the Telephone Company under its local and/or general exchange service tariff; (2) the access area is defined as the local calling area of the dial tone office for originating FGA, the entire LATA for terminating FGA, and all end offices subtending the access tandem for originating and terminating FGB; and (3) the local calling area of the dial tone office is as defined in the Telephone Company's local and/or general exchange service tariff.

6. Switched Access Service (Cont'd)

- 6.4 Rate Regulations (Cont'd)
 - 6.4.1 <u>Description and Application of Rates and Charges</u> (Cont'd)
 - (C) Application of Rates (Cont'd)
 - (4) Transition Billing Arrangement (Cont'd)
 - (b) (Cont'd)
 - (iii) Where FGD Switched Access Service is provided to a customer in an end office(s) where that customer's FGA or FGB premium access minutes have been determined in accordance with (ii) preceding, such premium access minutes will be adjusted in the following manner. For each FGD access minute originating from or terminating at that end office, excluding those FGD minutes of use associated with Operator Transfer Service, the originating or terminating FGA or FGB premium access minutes determined as set forth in (ii) preceding will be reduced on a one for one basis, but in no event shall the reduction exceed the total number of FGA or FGB premium access minutes originating from or terminating at that end office. For each FGA or FGB premium minute of use reduction in either the originating or terminating direction, a corresponding originating or terminating non-premium minute of use will be apportioned to those end offices in the access area that are non-equal. Such apportionment will be based upon a ratio of the number of subscriber lines in each non-equal end office to the total subscriber lines that are served by all non-equal end offices in the access area. The customer will be billed for the revised number of premium or non-premium access minutes.

6. Switched Access Service (Cont'd)

- 6.4 Rate Regulations (Cont'd)
 - 6.4.1 Description and Application of Rates and Charges (Cont'd)
 - (C) Application of Rates (Cont'd)
 - (5) Unmeasured FGA and FGB Access Services

Where originating and/or terminating measurement capability does not exist for Feature Group A or Feature Group B Switched Access Services provided to the first point of switching, the number of access minutes that will be assumed are as set forth following in 6.5.4 and 6.6.4 respectively.

(6) Notice of Equal Access Conversion

The Telephone Company will provide written notification to all access customers of record within a particular LATA that an end office in that LATA is scheduled to be converted to an equal access end office. This notification will be sent, via certified U.S. Mail, to each customer of record in the LATA where the conversion is scheduled to occur, at least six months in advance of the conversion date.

The customer will have the choice of converting all or part of the existing services to equal access (i.e., Feature Group D) or retaining the existing services. The conversion of existing services will be at no charge provided the order to convert such services to Feature Group D is received as set forth in 6.4.3 following. Premium rates will apply to the total access minutes beginning on the actual conversion date, whether the customer chooses to convert to FGD or retain existing services.

6. Switched Access Service (Cont'd)

- 6.4 Rate Regulations (Cont'd)
 - 6.4.1 Description and Application of Rates and Charges (Cont'd)
 - (C) Application of Rates (Cont'd)
 - (7) <u>Common Channel Signaling/Signaling System 7</u> (CCS/SS7) Network Connection Service

The CCS/SS7 Network Connection is comprised of a Signaling Mileage Facility charge, a Signaling Mileage Termination charge, a Signaling Entrance Facility charge, and a Signaling Transfer Point (STP) Port charge.

The Signaling Mileage Facility charge is assessed on a per facility per mile basis. The Signaling Mileage Termination charge is assessed on a per termination basis (i.e., at each end of the Signaling Mileage Facility). When the Signaling Mileage Facility mileage measurement is zero, Signaling Mileage Termination charges do not apply.

The Signaling Entrance Facility charge is assessed on a per facility basis for the connection between the customer's designated premises (Signaling Point of Interface) and the serving wire center of that premises.

The STP Port charge is assessed on a per port basis for each termination of a Signaling Mileage Facility at an STP.

(8) 800 Data Base Access Service

A Basic Query or Vertical Feature Query charge applies for each completed query that is returned from the 800 data base identifying the customer to whom the call will be delivered whether or not the actual call is delivered to the customer. The query is considered completed when the appropriate call routing information is returned to the Service Switching Point (SSP) that launched the query. Query charges, as set forth in 17.2.2(B), will only be applied by those companies whose wire centers are identified as assessing query charges by the Telephone Company.

6. Switched Access Service (Cont'd)

- 6.4 Rate Regulations (Cont'd)
 - 6.4.1 Description and Application of Rates and Charges (Cont'd)
 - (C) Application of Rates (Cont'd)
 - (8) 800 Data Base Access Service (Cont'd)

When Feature Group C or Feature Group D switched access service is used for the provision of 800 Data Base Access Service and the total minutes of use and/or count of queries can be determined for each customer at a tandem or SSP but can not be determined by individual end office, an allocation method will be utilized to determine minutes of use and/or queries by end office and customer. For each end office a ratio will be developed and applied against the total minutes of use and/or count of queries for a given customer as determined by the tandem or SSP. These ratios will be developed by dividing the unidentified originating 800 series minutes of use at an end office by the total unidentified originating minutes of use in all end offices subtending the tandem or SSP. For example, assume:

- Three end offices (EO-1, EO-2, and EO-3) subtend a tandem

EO-1 measures 2,000 minutes of 800 use EO-2 measures 3,000 minutes of 800 use EO-3 measures $\frac{5,000}{10,000}$ minutes of 800 use TOTAL

- The tandem delivers 800 usage to two customers:

IC-A has 4,000 minutes of use IC-B has 6,000 minutes of use

- The allocation ratio for EO-1 is 20%

2,000/10,000

- The minutes of use to be billed by EO-1 are

800 to IC-A (20% X 4,000) <u>1,200</u> to IC-B (20% X 6,000) <u>2,000</u> TOTAL

6. <u>Switched Access Service</u> (Cont'd)

- 6.4 Rate Regulations (Cont'd)
 - 6.4.1 Description and Application of Rates and Charges (Cont'd)
 - (C) Application of Rates (Cont'd)
 - (9) RESERVED FOR FUTURE USE

6. <u>Switched Access Service</u> (Cont'd)

- 6.4 Rate Regulations (Cont'd)
 - 6.4.1 Description and Application of Rates and Charges (Cont'd)
 - (D) RESERVED FOR FUTURE USE

6. <u>Switched Access Service</u> (Cont'd)

- 6.4 Rate Regulations (Cont'd)
 - 6.4.1 Description and Application of Rates and Charges (Cont'd)
 - (D) RESERVED FOR FUTURE USE

6. <u>Switched Access Service</u> (Cont'd)

- 6.4 Rate Regulations (Cont'd)
 - 6.4.1 Description and Application of Rates and Charges (Cont'd)
 - (E) RESERVED FOR FUTURE USE

6. Switched Access Service (Cont'd)

- 6.4 Rate Regulations (Cont'd)
 - 6.4.2 Minimum Monthly Charge

Switched Access Service is subject to a minimum monthly charge. The minimum charge applies for the total capacity provided. The minimum monthly charge is calculated as follows.

For usage rated Local Transport, Local Switching and Information Surcharge rate elements, the minimum monthly charge is the sum of the recurring charges set forth in 17.2.2 and 17.2.3 following for either the actual measured usage or the assumed usage prorated to the number of days or major fraction of days based on a 30 day month.

For flat rated Local Transport rate elements, the minimum monthly charge is the sum of the recurring charges set forth in 17.2.2 following prorated to the number of days or major fraction of days on a 30 day month.

6. Switched Access Service (Cont'd)

- 6.4 Rate Regulations (Cont'd)
 - 6.4.3 Change of Switched Access Service Arrangements

Changes from one type of Feature Group to another will be treated as a discontinuance of one type of service and a start of another. Nonrecurring charges will apply, with one exception. When a customer upgrades a Feature Group A or B service to a Feature Group D service and when Feature Group C is upgraded to Feature Group D coincident with the availability of Feature Group D in an end office, the nonrecurring charges associated with the equal access conversion will not apply. Nonrecurring charges for other associated service requests, (e.g., a simultaneous change from multifrequency address signaling to SS7 signalling) will apply. Minimum period obligations will not change, i.e., the time elapsed in the existing minimum period obligation will be credited to the minimum period obligations for FGD service, subject to the following limitations.

In order to avoid the imposition of nonrecurring charges a customer which is a participant in the presubscription allocation process (i.e., is on the presubscription ballot) must:

- submit its order to disconnect Feature Group A and/or B within 30 days after the date the results of the final allocation of customers in an end office are actually received by the customer, and
- make the effective date for disconnection of the Feature Group A and/or B Access Services no later than 60 days after the final allocation results are received by the customer.

A customer which is not a participant in the allocation process (i.e., is not on the presubscription ballot) is subject to the same rules preceding. The time frames for the non-participating customer(s) are the same as those which apply to the last customer to receive the results of the final allocation of customers in an end office who is a participant in the allocation process. For all other changes from one type of Feature Group to another, new minimum period obligations will be established.

6. Switched Access Service (Cont'd)

- 6.4 Rate Regulations (Cont'd)
 - 6.4.4 Moves

A move involves a change in the physical location of one of the following:

- The point of termination at the customer designated premises
- The customer designated premises

The charges for the move are dependent on whether the move is to a new location within the same building or to a different building.

(A) Moves Within the Same Building

When the move is to a new location within the same building, the charge for the move will be an amount

equal to one half of the installation nonrecurring charge for the capacity affected. This charge is in addition to the Access Order Charge as specified in 17.4.1(A) following. There will be no change in the minimum period requirements.

(B) Moves to a Different Building

Moves to a different building will be treated as a discontinuance and start of service and all associated nonrecurring charges will apply. New minimum period requirements will be established for the new service. The customer will also remain responsible for satisfying all outstanding minimum period charges for the discontinued service.

6.4.5 Local Information Delivery Services

Calls over Switched Access Service in the terminating direction to certain community information services will be rated under the applicable rates for Switched Access Service as set forth in 17.2 following. In addition, the charges per call as specified under the Telephone Company's local and/or general exchange service tariffs, e.g., 976 (DIAL-IT) Network Services, will also apply.

6. Switched Access Service (Cont'd)

- 6.4 Rate Regulations (Cont'd)
 - 6.4.6 Mileage Measurement

The mileage to be used to determine the monthly rate for Local Transport is calculated on airline distances between the end office switch, which may be a Remote Switching Module, (where the call carried by Local Transport originates or terminates) and the customer's serving wire center. When Direct Trunked Transport is ordered between the serving wire center and the end office, mileage is normally measured in one segment from the serving wire center to the end office. When Direct Trunked Transport is ordered between a serving wire center and a tandem and Tandem Switched Transport is ordered between the tandem and the end office, mileage is calculated separately for each segment. Exceptions to these methods are as set forth in (B) through (I) following. For SS7 signaling, the mileage to be used to determine the monthly rate for the Signaling Mileage Facility is calculated on the airline distance between the serving wire center associated with the customer's designated premises (Signaling Point of Interface) and the Telephone Company wire center providing the STP Port.

Where applicable, the V&H coordinates method is used to determine mileage.

Mileage rates are as set forth in 17.2.2 following. To determine the rate to be billed, first compute the airline mileage using the V&H coordinates method. If the calculation results in a fraction of a mile, always round up to the next whole mile before determining the mileage and applying the rates. Then multiply the mileage by the appropriate rate.

Exceptions to the mileage measurement rules are as follows:

(A) RESERVED FOR FUTURE USE

6. Switched Access Service (Cont'd)

- 6.4 Rate Regulations (Cont'd)
 - 6.4.6 Mileage Measurement (Cont'd)
 - (B) Feature Group A Originating Usage

Direct Trunked Transport Mileage for premium and non-premium rated access minutes in the originating direction over Feature Group A Switched Access Service will be calculated on an airline basis, using the V&H coordinates method. The mileage measurement will be between the first point of switching (end office switch where the Feature Group A switching dial tone is provided) and the customer's serving wire center for the Switched Access Service provided.

(C) Feature Group A - Terminating Usage

The Local Transport mileage for terminating Feature Group A Switched Access Service when the Telephone Company provides Direct Trunked Transport will be measured in two segments. Direct Trunked Transport mileage will be measured between the customer's serving wire center and the first point of switching (i.e., the end office switch where the Feature Group A switching dial tone is provided). Tandem Switched Transport mileage will be measured between the first point of switching and the terminating end office.

6. <u>Switched Access Service</u> (Cont'd)

- 6.4 Rate Regulations (Cont'd)
 - 6.4.6 Mileage Measurement (Cont'd)
 - (C) <u>Feature Group A Terminating Usage (Cont'd)</u>

RESERVED FOR FUTURE USE

6. Switched Access Service (Cont'd)

6.4 Rate Regulations (Cont'd)

6.4.6 Mileage Measurement (Cont'd)

 (D) Feature Groups B, C and D - Alternate Traffic Routing When the Alternate Traffic Routing optional feature is provided with Feature Groups B, C or D, the Local
 Transport access minutes will be apportioned between the two trunk groups used to provide this feature. Such apportionment will be made using: (1) actual minutes of use if available, (2) standard Telephone Company traffic engineering methodology and will be
 based on the last trunk CCS desired for the high usage group, as described in 6.10.1(L) following (Alternate Traffic Routing), and the total busy hour minutes of capacity ordered to the end office, when the feature is provided at an end office switch, or to the subtending end offices when the feature is provided at

an access tandem switch, or (3) an apportionment mutually agreed to by the Telephone Company and the customer. This apportionment will serve as the basis for Local Transport calculation.

(E) Feature Group C - Multiple CDPs

When terminating Feature Group C Switched Access Service is provided from multiple customer designated premises to an end office not equipped with measurement capabilities, the total Local Transport access minutes for that end office will be apportioned among the trunk groups accessing the end office on the basis of the individual busy hour minutes of capacity ordered for each of those trunk groups. This apportionment will serve as the basis for Local Transport mileage calculation.

6. Switched Access Service (Cont'd)

- 6.4 Rate Regulations (Cont'd)
 - 6.4.6 Mileage Measurement (Cont'd)
 - (F) Feature Groups A, B, C and D WATS The Local Transport Facility for Feature Groups A, B, C and D Switched Access Service connected with Special Access Service at a WATS Serving Office will be measured between the WATS Serving Office (when measured access minutes of use are used) or between the Feature Group A entry switch (when assumed minutes of use are used) and the serving wire center for the customer designated premises.
 - (G) Feature Groups B and D WSCs Directly Interconnected to Access Tandems The Local Transport mileage for Feature Groups B and D switched access service provided to Wireless Switching Centers (WSCs) directly interconnected to a Telephone Company access tandem office will be determined on an airline basis, using the V&H coordinate method. The mileage will be measured between the customer's serving wire center and the Telephone Company access tandem office to which the WSC is interconnected.
 - (H) Feature Groups B, C, and D Remote Offices Local Transport mileage for Feature Groups B, C, and D Switched Access Service provided to a Remote Office will be measured in multiple segments.

When the facility is directly trunked to the Host Office, Direct Trunked Facility mileage will be measured between the customer's serving wire center and the Host Office, and Tandem Switched Facility mileage will be measured between the Host Office and the Remote Office. The Tandem Switching charge will not apply.

When the facility is routed through a tandem to the Host Office, Direct Trunked Facility will be measured from the Serving Wire Center to the tandem, Tandem Switched Facility will be measured from the tandem to the host, and another segment of Tandem Switched Facility will be measured from the host to the remote. A Tandem Switching charge will be applicable at the tandem.

- 6. Switched Access Service (Cont'd)
 - 6.4 Rate Regulations (Cont'd)
 - 6.4.6 Mileage Measurement (Cont'd)
 - (I) Use of Telephone Company Hub When multiplexing is performed at Telephone Company Hubs, mileage is computed and rates applied separately for each segment of the Local Transport Direct Trunked Facility (i.e., customer serving wire center to Hub, Hub to Hub, and/or Hub to end office).

6. Switched Access Service (Cont'd)

- 6.4 Rate Regulations (Cont'd)
 - 6.4.7 Mixed Use

Mixed use occurs when Switched Access Service and Special Access Service are provided over the same High Capacity or Synchronous Optical Channel facilities through a common interface. The regulations governing the provision of Mixed Use Facilities are set forth in 5.2.4 preceding and 7.2.7 following.

The Telephone Company will designate the first point(s) of switching and routing to be used where equal access traffic is provided through a centralized equal access arrangement.

6.4.8 Message Unit Credit for Feature Group A

Calls from end users to the seven digit local telephone numbers associated with Feature Group A Switched Access Service are subject to Telephone Company local and/or general exchange service tariff charges (including message unit and toll charges as applicable). The monthly bills rendered to customers for their Feature Group A Switched Access Service will include a credit to reflect any message unit charges collected from their end users under the Telephone Company's local and/or general exchange service tariffs. When the customer is provided FGA service where measurement capability does not exist, the credit will apply to access minutes not to exceed the assumed originating access minutes. No credit will apply for any terminating FGA access minutes. The message unit credit for originating access minutes will be based on the generally applicable message unit charges of the Telephone Company.

6. Switched Access Service (Cont'd)

6.4 Rate Regulations (Cont'd)

6.4.9 Application of Rates for Feature Group A Extension Service

Feature Group A Switched Access Service is available with extensions, i.e., additional terminations of the service at different customer designated premises in the same LATA as the FGA dial tone office or a LATA other than the LATA where the FGA dial tone office is located. Feature Group A extensions within the same LATA and same state as the dial tone office are provided and charged under the Telephone Company's local and/or general exchange service tariffs. Feature Group A extensions located in a LATA other than the LATA where the dial tone office is located or in a different state in the same LATA as the dial tone office are provided and charged as Special Access Service. The rate elements which apply are: A Voice Grade Channel Termination, Channel Mileage, if applicable, and Signaling Capability (optional features and functions), if applicable. All appropriate monthly rates and nonrecurring charges set forth in 17.3.4 following will apply.

6. Switched Access Service (Cont'd)

- 6.5 Description and Provision of Feature Group A (FGA)
 - 6.5.1 Description
 - FGA Access, which is available to all customers, (A) provides line side access to Telephone Company end office switches with an associated seven digit local telephone number for the customer's use in originating communications from and terminating communications to an Interexchange Carrier's Interstate Service or a customer - provided interstate communications capability. The customer must specify the Interexchange Carrier to which the FGA service is connected or, in the alternative, specify the means by which the FGA access communications is transported to another state. Special Access Services utilized for connection with FGA at Telephone Company designated WATS Serving Offices as set forth in Section 7. following may be ordered separately by a customer other than the customer which orders the FGA Switched Access Service for the provision of WATS-type services. Special Access Services are ordered as set forth in 5.2 preceding.
 - (B) FGA Switching is provided at all end office switches. At the option of the customer, FGA is provided on a single or multiple line group basis and is arranged for originating calling only, terminating calling only, or two-way calling which are specified by the customer's order for service.
 - (C) FGA provides a line side termination at the first point of switching (dial tone office). The line side termination will be provided with either ground start supervisory signaling or loop start supervisory signaling. The type of signaling is at the option of the customer.

- 6. Switched Access Service (Cont'd)
 - 6.5 Description and Provision of Feature Group A (FGA) (Cont'd)
 - 6.5.1 <u>Description</u> (Cont'd)
 - (D) The Telephone Company shall select the first point of switching, within the selected LATA, at which the line side termination is to be provided unless the customer requests a different first point of switching and Telephone Company facilities and measurement capabilities, where necessary, are available to accommodate such a request.
 - (E) A seven digit local telephone number assigned by the Telephone Company is provided for access to FGA switching in the originating direction. The seven digit local telephone number will be associated with the selected end office switch and is of the form NXX-XXXX.
- If the customer requests a specific seven digit telephone number that is not currently assigned, and the Telephone Company can, with reasonable effort, comply with that request, the requested number will be assigned to the customer.
 - (F) FGA switching, when used in the terminating direction, is arranged with dial tone start-dial signaling. When used in the terminating direction FGA switching may, at the option of the customer, be arranged for dial pulse or dual tone multifrequency address signaling, subject to availability of equipment at the first point of switching. When FGA switching is provided in a hunt group or uniform call distribution arrangement, all FGA switching will be arranged for the same type of address signaling.

- 6. Switched Access Service (Cont'd)
 - 6.5 Description and Provision of Feature Group A (FGA) (Cont'd)
 - 6.5.1 <u>Description</u> (Cont'd)
 - (G) No address signaling is provided by the Telephone Company when FGA switching is used in the originating direction. Address signaling in such cases, if required by the customer, must be provided by the customer's end user using inband tone signaling techniques. Such inband tone address signals will not be regenerated by the Telephone Company and will be subject to the ordinary transmission capabilities of the Local Transport provided.
 - (H) FGA switching, when used in the terminating direction, may be used to access valid NXXs in the LATA, local operator service (0- and 0+), Directory Assistance (411 where available and 555-1212), emergency reporting service (911 where available), exchange telephone repair (611 where available), time or weather announcement services of the Telephone Company, community information services of an information service provider, and other customers' services (by dialing the appropriate digits).
- Charges for FGA terminating calls requiring operator assistance or calls to 611 or 911 will only apply where sufficient call details are available. Additional non-access charges will also be billed on

- 6. Switched Access Service (Cont'd)
 - 6.5 Description and Provision of Feature Group A (FGA) (Cont'd)
 - 6.5.1 Description (Cont'd)

(H) (Cont'd)

- a separate account for (1) an operator surcharge, as set forth in the local exchange tariffs, for local operator assistance (0- and 0+) calls, (2) calls to certain community information services, for which rates are applicable under Telephone Company exchange service tariffs, e.g., 976 (DIAL IT) Network Services, and, (3) calls from a FGA line to another customer's service in accordance with that customer's applicable service rates when the Telephone Company performs the billing function for that customer.
- For calls to Directory Assistance (411 and 555-1212, whichever is available), Local Transport rates for

FGA Switched Access Service will apply.

Additionally, calls to Directory Assistance are subject to the Directory Assistance Service Call rate set forth in 17.2.5(A) following.

> (I) When a FGA switching arrangement for an individual customer (a single line or entire hunt group) is discontinued at an end office, an intercept announcement is provided. This arrangement provides, for a limited period of time, an announcement that the service associated with the number dialed has been disconnected.

(J) FGA will be provisioned over an Entrance Facility from the customer's premises to the customer's serving wire center.

- FGA service, when used in the originating direction, will be provisioned as Direct Trunked Transport from the first point of switching (i.e., the end office switch where FGA switching dial tone is provided) to the customer's serving wire center.
- FGA service, when used in the terminating direction, will be provisioned as Direct Trunked Transport from the customer's serving wire center to the first point of switching and provisioned as Tandem Switched Transport from the first point of switching to the terminating end office. The Tandem Switching

charge will not apply.

6. Switched Access Service (Cont'd)

- 6.5 Description and Provision of Feature Group A (FGA) (Cont'd)
 - 6.5.2 Optional Features

Following are the various nonchargeable optional features that are available in lieu of, or in addition to, the standard features provided with Feature Group A. They are provided as Common Switching, Transport Termination or Local Transport options.

(A) Common Switching Options

Descriptions of the common switching optional features are set forth in 6.10 following.

- (1) Call Denial on Line or Hunt Group
- (2) Service Code Denial on Line or Hunt Group
- (3) Hunt Group Arrangement
- (4) Uniform Call Distribution Arrangement
- (5) <u>Nonhunting Number for Use with Hunt Group or</u> <u>Uniform Call Distribution Arrangement</u>
- (6) Band Advance Arrangement for Use with Special Access Service Utilized in the Provision of WATS-Type Services
- (7) Hunt Group Arrangement for Use with Special Access Service Utilized in the Provision of WATS-Type Services
- (8) <u>Uniform Call Distribution Arrangement for Use</u> with Special Access Service Utilized in the Provision of WATS-Type Services
- (9) Nonhunting Number Associated with a Hunt Group Arrangement or Uniform Call Distribution Arrangement for Use with Special Access Service Utilized in the Provision of WATS-Type Services

6. Switched Access Service (Cont'd)

- 6.5 <u>Description and Provision of Feature Group A (FGA)</u> (Cont'd)
 - 6.5.2 Optional Features (Cont'd)
 - (B) Transport Termination
 - (1) Two-way operation with dial pulse address signaling and loop start supervisory signaling
 - (2) Two-way operation with dial pulse address signaling and ground start supervisory signaling
 - (3) Two-way operation with dial tone multifrequency address signaling and loop start supervisory signaling
 - (4) Two-way operation with dial tone multifrequency address signaling and ground start supervisory signaling
 - (5) Terminating operation with dial pulse address signaling and loop start supervisory signaling
 - (6) Terminating operation with dial pulse address signaling and ground start supervisory signaling
 - (7) Terminating operation with dual tone multifrequency address signaling and loop start supervisory signaling
 - (8) Terminating operation with dual tone multifrequency address signaling and ground start supervisory signaling
 - (9) Originating operation with loop start supervisory signaling
 - (10) Originating operation with ground start supervisory signaling
 - (C) Local Transport Options
 - (1) Supervisory Signaling (as set forth in 15.1.1(E) following)
 - (2) Customer Specified Entry Switch Receive Level (as set forth in 15.1.1(E) following)

6. Switched Access Service (Cont'd)

- 6.5 Description and Provision of Feature Group A (FGA) (Cont'd)
 - 6.5.3 RESERVED FOR FUTURE USE
 - 6.5.4 Measuring Access Minutes

Customer Feature Group A traffic to end offices will be measured (i.e., recorded) or assumed by the Telephone Company at end office switches. Originating and terminating calls will be measured (i.e., recorded) or assumed by the Telephone Company to determine the basis for computing chargeable access minutes. In the event the customer message detail is not available because the Telephone Company lost or damaged tapes or incurred recording system outages, the Telephone Company will estimate the volume of lost customer access minutes of use based on previously known values.

For terminating calls over FGA and for originating calls over FGA (when the off-hook supervisory signal is provided by the customer's equipment before the called party answers), the measured minutes are the chargeable access minutes. For originating calls over FGA (when the off-hook supervisory signal is forwarded by the customer's equipment when the called party answers), chargeable originating access minutes are derived from recorded minutes using the same formula as set forth in 6.7.4 following for Feature Group C.

6. Switched Access Service (Cont'd)

- 6.5 Description and Provision of Feature Group A (FGA) (Cont'd)
 - 6.5.4 Measuring Access Minutes (Cont'd)

For originating calls over FGA, usage measurement begins when the originating FGA first point of switching receives an offhook supervisory signal forwarded from the customer's point of termination. This off-hook signal may be provided by the customer's equipment before the called party answers, or forwarded by the customer's equipment when the called party answers.

The measurement of originating call usage over FGA ends when the originating FGA first point of switching receives an onhook supervisory signal from either the originating end user's end office, indicating the originating end user has disconnected, or the customer's point of termination, whichever is recognized first by the first point of switching.

For terminating calls over FGA, usage measurement begins when the terminating FGA first point of switching receives an offhook supervisory signal from the terminating end user's end office, indicating the terminating end user has answered. The measurement of terminating call usage over FGA ends when the terminating FGA first point of switching receives an onhook supervisory signal from either the terminating end user's end office, indicating the terminating end user has disconnected, or the customer's point of termination, whichever is recognized first by the first point of switching.

FGA access minutes or fractions thereof, the exact value of the fraction being a function of the switch technology where the measurement is made, are accumulated over the billing period for each line or hunt group, and are then rounded up to the nearest access minute for each line or hunt group.

6. Switched Access Service (Cont'd)

- 6.5 <u>Description and Provision of Feature Group</u> A (FGA) (Cont'd)
 - 6.5.4 Measuring Access Minutes (Cont'd)

Assumed minutes are used for FGA services which originate or terminate in end offices not equipped with measurement capabilities and where actual usage is unavailable from another local exchange telephone company. In such cases, the assumed minutes are the chargeable access minutes.

Actual minutes of use are required in an end office where at least one access customer in that office has in excess of 24 FGA lines. Actual minutes for that end office must be obtained from measurement equipment installed in the end office or obtained from another local exchange telephone company willing and able to provide actual measurement data to the telephone company. During the interim period when the telephone company is installing measurement equipment or working with an alternate source to obtain actual data, access customer s FGA lines totaling more than 24 will be billed using assumed minutes of use. Upon 60 days advance notification of the telephone company s conversion to actual measurement, all FGA customers, regardless of line size, served by that end office would be billed based upon actual minutes.

Where originating and terminating measurement capability does not exist for Feature Group A provided to the first point of switching, the number of access minutes will be assumed as set forth in 17.2.6 following.

Where measurement capability exists for either originating or terminating usage, but not both, on a line arranged for two way calling, the number of access minutes per line per month will be assumed usage, as set forth in 17.2.6 following, or the measured usage, whichever is greater. If the usage in the measured direction exceeds the assumed access minutes per line per month, no usage will be assigned in the unmeasured direction. If the measured usage is less than the assumed access minutes per line per month, the usage in the unmeasured direction will be the assumed usage, as set forth in 17.2.6 following, direction except that the total of measured and assumed minutes in such instances will not exceed the total assumed usage designated for two way calling set forth in 17.2.6 following. If the total exceeds the assumed minutes set forth in 17.2.6 following, the assigned minutes shall be reduced so that the total of measured and unmeasured minutes equals the assumed minutes for two way calling set forth in 17.2.6 following.

6. Switched Access Service (Cont'd)

- 6.5 Description and Provision of Feature Group A (FGA) (Cont'd)
 - 6.5.4 Measuring Access Minutes (Cont'd)

Additionally, when the line is arranged for one way calling and there is no measurement capability for that direction, assumed originating access minutes, as set forth in 17.2.6(B) following, will be assigned for originating calling only lines and assumed terminating access minutes, as set forth in 17.2.6(C) following, will be assigned for terminating calling only lines.

The following matrix illustrates the application of assumed access minutes for FGA as set forth in 17.2.6(A), (B) and (C) following.

Service Ordered As	Can Measure Originating	Can't Measure Originating	Can MeasureCan't Measure Terminating Terminating	
Originating Only	Actual	1,510	N/A	N/A
Terminating Only	N/A	N/A	Actual	2,685
Both Originating and Terminating (originating measurement greater than 4195)	Actual	N/A	N/A	0
Both Originating and Terminating (originating measurement equal or less than 4195)	Actual	N/A	N/A	0 to 2685*
Both Originating and Terminating (terminating measurement greater than 4195)	N/A	0	Actual	N/A
Both Originating and Terminating (terminating measurement equal or less than 4195)	N/A	0 to 1510*	Actual	N/A

*

Sum of actual and assumed cannot exceed 4195. Reduce assumed minutes of use if necessary.

6. Switched Access Service (Cont'd)

- 6.5 Description and Provision of Feature Group A (FGA) (Cont'd)
 - 6.5.4 Measuring Access Minutes (Cont'd)

Notwithstanding the preceding, when Feature Group A is used for the provision of WATS-type service where measurement capability exists at the WATS Serving Office but not at the Feature Group A first point of switching, the measured WATS-type originating and/or terminating minutes of use shall be separately summed and compared to their respective total assumed originating and/or terminating minutes of use. The number of access minutes per line per month will be the assumed or the measured usage, whichever is greater.

6.5.5 Testing Capabilities

FGA is provided, in the terminating direction where equipment is available, with seven digit access to balance (100 type) test line and milliwatt (102 type) test line. In addition to the tests described in 6.2.4 preceding which are included with the installation of service (Acceptance Testing) and as ongoing routine testing, Additional Cooperative Acceptance Testing and Additional Manual Testing are available as set forth in 13.3.1 following.

- 6. Switched Access Service (Cont'd)
 - 6.6 Description and Provision of Feature Group B (FGB)
 - 6.6.1 Description
 - FGB Access, which is available to all customers, (A) provides trunk side access to Telephone Company end office switches with an associated uniform 950-XXXX access code. FGB trunk side access is provided for the customer's use in originating communications from and terminating communications to an Interexchange Carrier's Interstate Service or a customer provided interstate communications capability. The customer must specify the Interexchange Carrier to which the FGB service is connected or, in the alternative, specify the means by which the FGB access communications is transported to another state. Special Access Services utilized for connection with FGB at Telephone Company designated WATS Serving Offices as set forth in Section 7. following may be ordered separately by a customer other than the customer which orders the FGB Switched Access Service for the provision of WATS or WATS-type services. Special Access Services are ordered as set forth in 5.2 preceding.
 - (B) FGB, when directly routed to an end office (i.e., provided without the use of an access tandem switch), is provided at appropriately equipped Telephone Company electronic end office switches. When provided via Telephone Company designated electronic access tandem switches, FGB switching is provided at Telephone Company electronic and electromechanical end office switches.

- 6. Switched Access Service (Cont'd)
 - 6.6 Description and Provision of Feature Group B (FGB) (Cont'd)
 - 6.6.1 <u>Description</u> (Cont'd)
 - (C) FGB is provided as trunk side switching through the use of end office or access tandem switch trunk equipment. The switch trunk equipment is provided with wink start start-pulsing signals and answer and disconnect supervisory signaling.
 - (D) FGB switching is provided with multifrequency address signaling in both the originating and terminating directions. Except for FGB switching provided with the automatic number identification (ANI) or rotary dial station signaling arrangements as set forth respectively in 6.10.1(F) and 6.10.2(A) following, any other address signaling in the originating direction, if required by the customer, must be provided by the customer's end user using inband tone signaling techniques. Such inband tone address signals will not be regenerated by the Telephone Company and will be subject to the ordinary transmission capabilities of the Local Transport provided.
 - (E) The access code for FGB switching is a uniform access code. The form of the uniform access code is 950-XXXX. A uniform access code(s) will be assigned to the customer for the customer's domestic communications and another will be assigned to the customer for its international communications, if required. These access codes will be the assigned access numbers of all FGB switched access service provided to the customer by the Telephone Company.
 - (F) The Telephone Company will establish a trunk group or groups for the customer at end office switches or access tandem switches where FGB switching is ordered. When required by technical limitations, a separate trunk group will be established for each type of FGB switching arrangement provided. Different types of FGB or other switching arrangements may be combined in a single trunk group at the option of the Telephone Company.

- 6. Switched Access Service (Cont'd)
 - 6.6 Description and Provision of Feature Group B (FGB) (Cont'd)
 - 6.6.1 <u>Description</u> (Cont'd)
 - (G) FGB switching, when used in the terminating direction, may be used to access valid NXXs in the LATA, time or weather announcement services of the Telephone Company, community information services of an information service provider and other customers' services (by dialing the appropriate digits). When directly routed to an end office, only those valid NXX codes served by that end office may be accessed. When routed through an access tandem, only those valid NXX codes served by end offices subtending the access tandem may be accessed.

The customer will also be billed additional non-access charges for calls to certain community information services for which rates are applicable under Telephone Company exchange service tariffs, e.g., 976 (DIAL-IT) Network Service. Additionally, non-access charges will also be billed for calls from a FGB trunk to another customer's service in accordance with that customer's applicable service rates when the Telephone Company performs the billing function for that customer.

Calls in the terminating direction will not be completed to the 950-XXXX access code, local operator assistance (0- and 0+), Directory Assistance (411 and 555-1212), service codes 611 and 911 or 101XXXX access codes. Calls will be completed to Directory Assistance (NPA-555-1212 or 555-1212) when FGB switching is combined with Directory Assistance (DA) switching. The combination of FGB Switched Access Service with DA service is provided as set forth in Section 9. following. FGB may not be switched, in the terminating direction, to Switched Access Service Feature Groups B, C and D.

Issued: May 23, 2002

- 6. Switched Access Service (Cont'd)
 - 6.6 Description and Provision of Feature Group B (FGB) (Cont'd)
 - 6.6.1 <u>Description</u> (Cont'd)
 - (H) When all FGB switching arrangements are discontinued at an end office and/or in a LATA, an intercept announcement is provided. This arrangement provides, for a limited period of time, an announcement that the service associated with the number dialed has been disconnected.
 - (I) RESERVED FOR FUTURE USE
 - (J) RESERVED FOR FUTURE USE
 - (K) For FGB switched access service to a Wireless Switching Center (WSC) directly interconnected to a Telephone Company access tandem office, the customer will be billed only the Local Transport premium rate element for the FGB usage. The mileage used to determine the monthly rate for the local transport rate element is as set forth in 6.4.6(G) preceding.

6. Switched Access Service (Cont'd)

- 6.6 Description and Provision of Feature Group B (FGB) (Cont'd)
 - 6.6.2 Optional Features

Following are descriptions of the various nonchargeable optional features that are available in lieu of, or in addition to, the standard features provided with Feature Group B. They are set forth in (A), (B) and (C) following and are provided as Common Switching, Transport Termination and Local Transport options. Additionally, other optional features provided in local tariffs are set forth in (D) following.

(A) Common Switching Options

Descriptions of the common switching optional features are set forth in 6.10 following.

- (1) Automatic Number Identification (ANI)
- (2) <u>Up to 7 Digit Outpulsing of Access Digits to</u> <u>Customer</u>
- (3) Band Advance Arrangement for Use with Special Access Service Utilized in the Provision of WATS or WATS-Type Services
- (4) Hunt Group Arrangement for Use with Special Access Service Utilized in the Provision of WATS or WATS-Type Services
- (5) Uniform Call Distribution Arrangement for Use with Special Access Service Utilized in the Provision of WATS or WATS-Type Services
- (6) Nonhunting Number Associated with Hunt Group Arrangement or Uniform Call Distribution Arrangement for Use with Special Access Service Utilized in the Provision of WATS or WATS-Type Services

- 6. Switched Access Service (Cont'd)
 - 6.6 Description and Provision of Feature Group B (FGB) (Cont'd)
 - 6.6.2 Optional Features (Cont'd)
 - (B) Transport Terminations Options
 - (1) Rotary Dial Station Signaling
 - (C) Local Transport Options
 - (1) Customer Specification of Local Transport Termination
 - (2) Optional Supervisory Signaling
 - (3) Customer Specified Entry Switch Receive Level

Inasmuch as these options concern transmission levels and signaling they are set forth in 15.1.1 following.

(D) Optional Features Provided In Local Tariffs

Another feature, Bill Number Screening, which may be available in connection with FGB, is provided under the Telephone Company's local and/or general exchange service tariffs.

6. Switched Access Service (Cont'd)

- 6.6 Description and Provision of Feature Group B (FGB) (Cont'd)
 - 6.6.3 Design and Traffic Routing

For Feature Group B, the trunk directionality and traffic routing of the Switched Access Service between the customer designated premises and the entry switch are determined by the customer's order for service; except the Telephone Company will designate the first point(s) of switching and routing to be used where equal access is provided through a centralized equal access arrangement.

Additionally, the customer may order the optional feature Customer Specification of Local Transport Termination as set forth in 15.1.1 following.

6.6.4 Measuring Access Minutes

Customer traffic to end offices will be measured (i.e., recorded) or assumed by the Telephone Company at end office switches or access tandem switches. Originating and terminating calls will be measured (i.e., recorded) or assumed by the Telephone Company to determine the basis for computing chargeable access minutes. In the event the customer message detail is not available because the Telephone Company lost or damaged tapes or incurred recording system outages, the Telephone Company will estimate the volume of lost customer access minutes of use based on previously known values.

For both originating and terminating calls over FGB the measured minutes are the chargeable access minutes.

For originating calls over FGB, usage measurement begins when the originating FGB first point of switching receives answer supervision forwarded from the customer's point of termination, indicating the customer's equipment has answered.

6. Switched Access Service (Cont'd)

- 6.6 Description and Provision of Feature Group B (FGB) (Cont'd)
 - 6.6.4 Measuring Access Minutes (Cont'd)

The measurement of originating call usage over FGB ends when the originating FGB first point of switching receives disconnect supervision from either the originating end user's end office, indicating the originating end user has disconnected, or the customer's point of termination, whichever is recognized first by the first point of switching.

For terminating calls over FGB, usage measurement begins when the terminating FGB first point of switching receives answer supervision from the terminating end user's end office, indicating the terminating end user has answered.

The measurement of terminating call usage over FGB ends when the terminating FGB first point of switching receives disconnect supervision from either the terminating end user's end office, indicating the terminating end user has disconnected, or the customer's point of termination, whichever is recognized first by the first point of switching.

FGB access minutes or fractions thereof, the exact value of the fraction being a function of the switch technology where the measurement is made, are accumulated over the billing period for each end office, and are then rounded up to the nearest access minute for each end office.

Assumed minutes are used for FGB services which originate or terminate in end offices not equipped with measurement capabilities and in such cases are the chargeable access minutes.

6. Switched Access Service (Cont'd)

- 6.6 Description and Provision of Feature Group B (FGB) (Cont'd)
 - 6.6.4 <u>Measuring Access Minutes</u> (Cont'd)

Where originating and terminating measurement capability does not exist for Feature Group B provided to the first point of switching, the number of access minutes will be assumed, as set forth in 17.2.6(D) following, when the trunk is arranged for two way calling.

Where measurement capability exists for either originating or terminating usage, but not both, on a trunk arranged for two way calling, the number of access minutes per trunk per month will be assumed usage, as set forth in 17.2.6(D) following, or the measured usage, whichever is greater. If the usage in the measured direction exceeds the assumed access minutes per trunk per month, no usage will be assigned in the unmeasured direction. If the measured usage is less than the assumed access minutes per trunk per month, the usage in the unmeasured direction will be the assumed usage, as set forth in 17.2.6 following, for that unmeasured direction except that the total of measured and assumed minutes in such instances will not exceed the total assumed usage designated for two way calling set forth in 17.2.6(D) following. If the total exceeds the assumed minutes set forth in 17.2.6 following, the assigned minutes shall be reduced so that the total of measured and unmeasured minutes equals the assumed minutes for two way calling set forth in 17.2.6(D) following.

Additionally, when the trunk is arranged for one way calling and there is no measurement capability for that direction, assumed originating access minutes, as set forth in 17.2.6(E) following, will be assigned for originating calling only lines and assumed terminating access minutes, as set forth in 17.2.6(F) following, will be assigned for terminating calling only lines.

6. Switched Access Service (Cont'd)

- 6.6 Description and Provision of Feature Group B (FGB) (Cont'd)
 - 6.6.4 Measuring Access Minutes (Cont'd)

The following matrix illustrates the application of assumed access minutes for FGB as set forth in 17.2.6(D), (E) and (F) following.

Service Ordered As	Can Measure Originating	Can't Measure Originating	Can Measure Terminating	Can't Measure <u>Terminating</u>
Originating Only	Actual	3,132	N/A	N/A
Terminating Only	N/A	N/A	Actual	5,568
Both Originating and Terminating (originating measurement greater than 8700)	Actual	N/A	N/A	0
Both Originating and Terminating (originating measurement equal or less than 8700)	Actual	N/A	Actual	0 to 5568*
Both Originating and Terminating (terminating measurement greater than 8700)	N/A	0	Actual	N/A
Both Originating and Terminating (terminating measurement equal or less than 8700)	N/A	0 to 3132*	Actual	N/A

* Sum of actual and assumed cannot exceed 8700. Reduce assumed minutes of use if necessary.

Issued: May 23, 2002

6. Switched Access Service (Cont'd)

- 6.6 Description and Provision of Feature Group B (FGB) (Cont'd)
 - 6.6.4 Measuring Access Minutes (Cont'd)

Notwithstanding the preceding, when Feature Group B is used for the provision of WATS or WATS-type service where measurement capability exists at the WATS Serving Office but not at the Feature Group B first point of switching, the measured WATS or WATS-type originating and/or terminating minutes of use shall be separately summed and compared to their respective total assumed originating and/or terminating minutes of use. The number of minutes per trunk per month will be the assumed or the measured usage, whichever is greater.

When Feature Group B is ordered at an access tandem and end office specific usage measurement is not available, the actual or assumed originating and/or terminating minutes of use as determined by the exchange carrier providing the access tandem will be apportioned among all subtending end offices. For each end office, such apportionment shall be based on the ratio of the total number of subscriber lines in each end office subtending the access tandem to the total number of subscriber lines associated with all end offices subtending the access tandem. For purposes of administering this regulation, subscriber lines are defined as exchange service lines, Centrex lines and Centrex-type lines provided by the telephone companies under local and/or general exchange service tariffs. The resulting ratio for each end office is then applied to the total access area originating and/or terminating minutes of use to determine originating and/or terminating minutes of use to be assigned for billing purposes to each subtending end office in the access area.

The ratio used to calculate the access minutes will be determined by the Telephone Company and provided to the customer upon his request within 15 days of the receipt of such request.

6. Switched Access Service (Cont'd)

- 6.6 <u>Description and Provision of Feature Group B (FGB)</u> (Cont'd)
 - 6.6.5 Testing Capabilities

FGB is provided, in the terminating direction where equipment is available, with seven digit access to balance (100 type) test line, milliwatt (102 type) test line, nonsynchronous or synchronous test line, automatic transmission measuring (105 type) test line, data transmission (107 type) test line, loop around test line, short circuit test line and open circuit test line. In addition to the tests described in 6.2.4 preceding which are included with the installation of service (Acceptance Testing) and as ongoing routine testing, Additional Cooperative Acceptance Testing, Additional Automatic Testing, and Additional Manual Testing are available as set forth in 13.3.1 following.

- 6.7 Description and Provision of Feature Group C (FGC)
 - 6.7.1 Description
 - (A) FGC Access provides trunk side access to Telephone Company end office switches for the customer's use in originating and terminating communications. Originating and terminating FGC Access is available to providers of MTS and WATS. Originating FGC Access is available to all customers when used to provide the Interim NXX Translation optional feature or 800 Data Base service. Terminating FGC access is available to all customers other than providers of MTS and WATS when such access is used in conjunction with the provision of the Interim NXX Translation optional feature or 800 Data Base service, but only for purposes of testing. Existing FGC Access will be converted to Feature Group D Access when Feature Group D Access becomes available in an end office. Special Access Services utilized for connection with FGC at Telephone Company designated WATS Serving Offices as set forth in Section 7. following may be ordered separately by a customer other than the customer which orders the FGC Switched Access Service (i.e., a provider of MTS and WATS) for the provision of WATS Services. Special Access Services are ordered as set forth in 5.2 preceding.

- 6. Switched Access Service (Cont'd)
 - 6.7 <u>Description and Provision of Feature Group C (FGC)</u> (Cont'd)
 - 6.7.1 <u>Description</u> (Cont'd)
 - (B) Feature Group C switching is provided at all end office switches unless Feature Group D end office switching is provided in the same office. When FGD switching is available, FGC switching will not be provided. FGC is provided at Telephone Company end office switches on a direct trunk basis or via Telephone Company designated access tandem switches. Feature Group C switching is furnished to providers of MTS and WATS. Additionally, originating Feature Group C switching is available to all customers when used to provide the Interim NXX Translation optional feature or 800 Data Base service. Terminating Feature Group C switching is available to all customers who are not MTS and WATS providers only when such terminating access is for purposes of testing Feature Group C facilities provided in conjunction with the Interim NXX Translation optional feature or 800 Data Base Service.
 - (C) FGC is provided as trunk side switching through the use of end office or access tandem switch trunk equipment. The switch trunk equipment is provided with answer and disconnect supervisory signaling. Wink start startpulsing signals are provided in all offices where available. In those offices where wink start startpulsing signals are not available, delay dial startpulsing signals will be provided, unless immediate dial pulse signaling is provided, in which case no startpulsing signals are provided.

- 6. Switched Access Service (Cont'd)
 - 6.7 Description and Provision of Feature Group C (FGC) (Cont'd)
 - 6.7.1 <u>Description</u> (Cont'd)
 - (D) FGC is provided with multifrequency address signaling except in certain electromechanical end office switches where multifrequency signaling is not available. In such switches, the address signaling will be dial pulse or immediate dial pulse signaling, whichever is available. Up to 12 digits of the called party number dialed by the customer's end user using dual tone multifrequency or dial pulse address signals will be provided by Telephone Company equipment to the customer's premises where the Switched Access Service terminates. Such called party number signals will be subject to the ordinary transmission capabilities of the Local Transport provided.
 - (E) No access code is required for FGC switching. The telephone number dialed by the customer's end user shall be a seven or ten digit number for calls in the North American Numbering Plan (NANP). For international calls outside the NANP, a seven to twelve digit number may be dialed. The form of the numbers dialed by the customer's end user is NXX-XXXX, 0 or 1 + NXX-XXXX, NPA + NXX-XXXX, 0 or 1 + NPA + NXX-XXXX, and, when the end office is equipped for International Direct Distance Dialing (IDDD), 01 + CC + NN or 011 + CC + NN.

- 6. Switched Access Service (Cont'd)
 - 6.7 <u>Description and Provision of Feature Group C (FGC)</u> (Cont'd)
 - 6.7.1 <u>Description</u> (Cont'd)
 - FGC switching, when used in the terminating (F) direction, may be used to access valid NXXs in the LATA, time or weather announcement services of the Telephone Company, community information services of an information provider, and other customer's services (by dialing the appropriate codes) when the services can be reached using valid NXX codes. When directly routed to an end office, only those valid NXX codes served by that office may be accessed. When routed through an access tandem, only those valid NXX codes served by offices subtending the access tandem may be accessed. Where measurement capabilities exist, the customer will also be billed additional non-access charges for calls to certain community information services, for which rates are applicable under Telephone Company exchange service tariffs, e.g., 976 (DIAL IT) Network Services. Additionally, nonaccess charges will also be billed for calls from a FGC trunk to another customer's service in accordance with that customer's applicable service rates when the Telephone Company performs the billing function for that customer. Calls in the terminating direction will not be completed to 950-XXXX access codes, local operator assistance (0- and 0+), Directory Assistance (411 and 555-1212), service codes 611 and 911 and 101XXXX access codes. Calls will be completed
 - to Directory Assistance (NPA-555-1212 or 555-1212) when FGC switching is combined with Directory Assistance switching. The combination of FGC Switched Access Service with DA Service is provided as set forth in Section 9. following. FGC may not be switched, in the terminating direction, to Switched Access Service Feature Groups B, C or D.

- 6. Switched Access Service (Cont'd)
 - 6.7 Description and Provision of Feature Group C (FGC) (Cont'd)
 - 6.7.1 <u>Description</u> (Cont'd)
 - (G) The Telephone Company will establish a trunk group or groups for the customer at end office switches or access tandem switches where FGC switching is provided. When required by technical limitations, a separate trunk group will be established for each type of FGC switching arrangement provided. Different types of FGC or other switching arrangements may be combined in a single trunk group at the option of the Telephone Company.
 - (H) Unless prohibited by technical limitations the providers of MTS and WATS may, at their option, combine Interim NXX Translation and/or 800 Data Base
- traffic in the same trunk group arrangement with their non-Interim NXX
 Translation traffic. When required by technical considerations, or when
 provided to a customer other than the provider of MTS and WATS, or at the
 request of the customer (i.e., provider of MTS and WATS), a separate
 trunk group will be established for Interim NXX

Translation traffic and/or 800 Data Base.

- (I) Operator Transfer Service may be provided with FGC Switched Access Service at Telephone Company designated Operator Services locations.
- The Telephone Company will provide Operator Transfer Service for calls originating from telephone numbers associated with exchange service lines in end offices subtending the Operator Services location. Operator Transfer Service is provided as set forth in 6.10.4 following.
 - (J) FGC switching is provided with multifrequency address signaling or out of band SS7 signaling where technically feasible. With multifrequency address signaling and SS7 signaling, up to 12 digits of the called party number dialed by the customer's end user using dual tone multifrequency or dial pulse address signals will be provided by Telephone Company equipment to the customer's premises where the Switched Access Service terminates. Such address signals will be subject to the ordinary transmission capabilities of the Local Transport provided.

6. Switched Access Service (Cont'd)

- 6.7 Description and Provision of Feature Group C (FGC) (Cont'd)
 - 6.7.2 Optional Features

Following are descriptions of the various nonchargeable and chargeable optional features that are available in lieu of, or in addition to, the standard features provided with Feature Group C. Nonchargeable optional features are provided as Common Switching, Transport Termination and Local Transport options as set forth in (A) through (C) following. Chargeable optional features are set forth in (D) following.

(A) Common Switching Options

Descriptions of the common switching optional features are set forth in 6.10 following.

- (1) Automatic Number Identification (ANI)
- (2) Signaling Options
 - (a) Delay Dial Start-Pulsing Signaling
 - (b) Immediate Dial Pulse Address Signaling
 - (c) Dial Pulse Address Signaling
- (3) <u>Service Class Routing</u>
- (4) Alternate Traffic Routing
- (5) <u>Trunk Access Limitation</u>
- (6) Band Advance Arrangement Associated with Special Access Service Utilized in the Provision of WATS Service
- (7) End Office End User Line Service Screening for Use with Special Access Service Utilized in the Provision of WATS Service
- (8) Hunt Group Arrangement for Use with Special Access Service Utilized in the Provision of WATS Service

- 6. Switched Access Service (Cont'd)
 - 6.7 Description and Provision of Feature Group C (FGC) (Cont'd)
 - 6.7.2 <u>Optional Features</u> (Cont'd)
 - (A) Common Switching Options (Cont'd)
 - (9) Uniform Call Distribution Arrangement for Use with Special Access Service Utilized in the Provision of WATS Services
 - (10) Nonhunting Number Associated with a Hunt Group Arrangement or Uniform Call Distribution Arrangement for Use with Special Access Service Utilized in the Provision of WATS Services
 - (11) Digital Switched 56 Service
 - (B) Transport Termination Options
 - (1) <u>Operator Trunk Coin, Non-Coin, or Combined</u> Coin and Non-Coin

The Operator Trunk option is set forth in 6.10.2(B) following.

- (C) Local Transport Options
 - (1) Supervisory Signaling

The Supervisory Signaling optional feature, due to its technical nature, is set forth in 15.1.1 following.

(2) Signaling System 7 (SS7)

The SS7 optional feature allows the customer to send and receive signals for out of band call set up and is available with Feature Group C. This option requires the establishment of a signaling connection between the customer's designated premises/Signaling Point of Interface (SPOI) and a Telephone Company Signaling Transfer Point (STP).

SS7 is provided in both the originating and terminating direction on FGC and each signaling connection is provisioned for two way SS7 signaling information.

- 6. Switched Access Service (Cont'd)
 - 6.7 Description and Provision of Feature Group C (FGC) (Cont'd)
 - 6.7.2 Optional Features (Cont'd)
 - (C) Local Transport Options (Cont'd)
 - (3) Multifrequency Address Signaling
 - (4) Calling Party Number (CPN)
 - (5) Charge Number Parameter (CNP)
 - (6) 64 Clear Channel Capability

The 64 Clear Channel Capability optional feature, due to its technical nature, is set forth in 15.1.1 following.

- (D) Chargeable Optional Features
 - (1) Interim NXX Translation

The Interim NXX Translation Optional Feature is set forth in 6.10.3(A) following.

- (2) The Operator Transfer Service Optional Feature is provided as set forth in 6.10.4 following.
- (3) <u>Common Channel Signaling/Signaling System 7</u> (CCS/SS7) Network Connection Service (CCSNC)

The CCSNC Optional Feature is provided as set forth in 6.10.5 following.

6. Switched Access Service (Cont'd)

- 6.7 Description and Provision of Feature Group C (FGC) (Cont'd)
 - 6.7.3 Design and Traffic Routing

For Feature Group C, the Telephone Company shall design and determine the routing of Switched Access Service. Additionally, for Tandem Switched Transport the Telephone Company will design and determine the routing from the first point of switching to the end office. The Telephone Company shall also decide if capacity is to be provided by originating only, terminating only, or two-way trunk groups. Finally, the Telephone Company will decide whether trunk side access will be provided through the use of two-wire or four-wire trunk terminating equipment.

Selection of facilities and equipment and traffic routing of the service are based on standard engineering methods, available facilities and equipment, and actual traffic patterns.

6. Switched Access Service (Cont'd)

- 6.7 Description and Provision of Feature Group C (FGC) (Cont'd)
 - 6.7.4 Measuring Access Minutes

Customer traffic to end offices will be measured (i.e., recorded) by the Telephone Company at end office switches or access tandem switches. Originating and terminating calls will be measured or imputed by the Telephone Company to determine the basis for computing chargeable access minutes. In the event the customer message detail is not available because the Telephone Company lost or damaged tapes or incurred recording system outages, the Telephone Company will estimate the volume of lost customer access minutes of use based on previously known values.

For terminating calls over FGC when measurement capability exists, the measured minutes are the chargeable access minutes. For originating calls over FGC, chargeable originating access minutes are derived from recorded minutes in the following manner:

- Step 1: Obtain recorded originating minutes and messages from the appropriate recording data.
- Step 2: Obtain the total attempts by dividing the originating measured messages by the completion ratio. Completion ratios (CR) are obtained separately for the major call categories such as DDD, operator, 800 series, 900, directory assistance and international from a sample study which analyzes the ultimate completion status of the total attempts which receive acknowledgement from the customer. That is, Measured Messages divided by Completion Ratio equals Total Attempts.

- 6. Switched Access Service (Cont'd)
 - 6.7 Description and Provision of Feature Group C (FGC) (Cont'd)
 - 6.7.4 Measuring Access Minutes (Cont'd)
 - Step 3: Obtain the total non-conversation time additive (NCTA) by multiplying the total attempts (obtained in Step 2) by the NCTA per attempt ratio. The NCTA per attempt ratio is obtained from the sample study identified in Step 2 by measuring the non-conversation time associated with both completed and incompleted attempts. The total NCTA is the time on a completed attempt from customer acknowledgement of receipt of call to called party answer (set up and ringing) plus the time on an incompleted attempt from customer acknowledgment of call until the access tandem or end office receives a disconnect signal (ring - no answer, busy or network blockage). That is, Total Attempts times Non-Conversation Time per Attempt Ratio equals Total NCTA.
 - Step 4: Obtain total chargeable originating access minutes by adding the total NCTA (obtained in Step 3) to the recorded originating measured minutes (obtained in Step 1). That is, Measured Minutes plus NCTA equals Chargeable Originating Access Minutes.

Following is an example which illustrates how the chargeable originating access minutes are derived from the measured originating minutes using this formula.

- Where: Measured Minutes (M. Min.) = 7,000 Measured Messages (M. Mes.) = 1,000 Completion Ratio (CR) = .75 NCTA per Attempt = .4
 - (1) Total Attempts = $\frac{1,000 (M. Mes.)}{.75 (CR)}$ = 1,333.3
 - (2) Total NCTA = .4 (NCTA per Attempt) x 1,333.33 = 533.33
 - (3) Total Chargeable Originating Access Minutes = 7,000 (M. Min) + 533.33 (NCTA) =7,533.33

FGC access minutes or fractions thereof, the exact value of the fraction being a function of the switch technology where the measurement is made, are accumulated over the billing period for each end office, and are then rounded up to the nearest access minute for each end office.

6. Switched Access Service (Cont'd)

- 6.7 Description and Provision of Feature Group C (FGC) (Cont'd)
 - 6.7.4 Measuring Access Minutes (Cont'd)

Originating Usage

For originating calls over FGC, provided with Multi-Frequency Signaling, usage measurement begins when the originating FGC first point of switching receives answer supervision from the customer's point of termination, indicating the called party has answered.

For originating calls over FGC provided with Signaling System 7 (SS7) Signaling when the FGC end office is not routed through an access tandem for connection to the customer, usage measurement begins when the SS7 Initial Address Message is sent from the Service Switching Point (SSP) to the Signal Transfer Point(STP).

For originating calls over FGC provided with Signaling System 7 (SS7) Signaling when the FGC end office is routed through a tandem for connection to the customer, usage measurement begins when the FGC end office receives the SS7 Exit Message from the tandem.

The measurement of originating call usage over FGC provided with Multi-Frequency Signaling ends when the originating FGC first point of switching receives disconnect supervision from either the originating end user's end office, indicating the originating end user has disconnected, or the customer's point of termination, whichever is recognized first by the first point of switching.

The measurement of originating call usage over FGC provided with SS7 Signaling ends when the originating FGC end office receives an SS7 Release Message indicating either the originating or terminating end user has disconnected.

Terminating Usage

For terminating calls over FGC the chargeable access minutes are either measured or derived. For terminating calls over FGC where measurement capability does not exist, terminating FGC usage is derived from originating usage, excluding usage from calls to closed end services or Directory Assistance Services.

6. Switched Access Service (Cont'd)

- 6.7 Description and Provision of Feature Group C (FGC) (Cont'd)
 - 6.7.4 Measuring Access Minutes (Cont'd)

Terminating Usage (Cont'd)

For terminating calls over FGC provided with Multi-Frequency Signaling, where measurement capability exists, the measurement of chargeable access minutes begins when the terminating FGC first point of switching receives answer supervision from the terminating end user's end office, indicating the terminating end user has answered. This measurement ends when the terminating FGC first point of switching receives an on-hook supervisory signal from the terminating end user's end office, indicating the terminating end user has disconnected, or the customer's point of termination, whichever is recognized first by the first point of switching.

For terminating calls over FGC with SS7 signaling, usage measurement begins when the terminating recording switch receives answer supervision from the terminating end user. The Telephone Company switch receives answer supervision and sends the indication to the customer in the form of an answer message. The measurement of terminating FGC call usage ends when the entry switch receives or sends a Release Message, whichever occurs first.

6. Switched Access Service (Cont'd)

- 6.7 Description and Provision of Feature Group C (FGC) (Cont'd)
 - 6.7.5 Design Blocking Probability

The Telephone Company will design the facilities used in the provision of Switched Access Service FGC to meet the blocking probability criteria as set forth in (A) and (B) following.

- (A) For Feature Group C, the design blocking objective will be no greater than one percent (.01) between the point of termination at the customer's designated premises and the first point of switching when traffic is directly routed without an alternate route. Standard traffic engineering methods will be used by the Telephone Company to determine the number of transmission paths required to achieve this level of blocking.
- (B) The Telephone Company will perform routine measurement functions to assure that an adequate number of transmission paths are in service. The Telephone Company will recommend that additional capacity (i.e., busy hour minutes of capacity) be ordered by the customer when additional paths are required to reduce the measured blocking to the designed blocking level. For the capacity ordered, the design blocking objective is assumed to have been met if the routine measurements show that the measured blocking does not exceed the threshold listed in the following tables.

6. Switched Access Service (Cont'd)

6.7 Description and Provision of Feature Group C (FGC) (Cont'd)

6.7.5 Design Blocking Probability (Cont'd)

(B) (Cont'd)

 For transmission paths carrying only first routed traffic direct between an end office and customer's designated premises without an alternate route, and for paths carrying only overflow traffic, the measured blocking thresholds are as follows:

	Measured Blocking Thresholds					
	in the Time Consistent Busy Hour					
Number of	for the Number of Measurements					
Transmission Paths	Taken Between 8:00 a.m. and 11:00 p.m.					
Per Trunk Group	Per Trunk Group					
	5-20	11-14	7-10	3-6		
	Measurements	Measurements	Measurements	Measurements		
2	7%	88	98	14%		
3	5%	6%	78	98		
4	5%	6%	7%	88		
5-6	4 %	5%	6%	7%		
7 or more	3%	3.5%	4%	6%		
	(2) For transmission paths carrying first routed traffic between an end office and customer's premises via an access tandem, the measured blocking thresholds are as follows:					
	Measured Blocking Thresholds					
	in the Time Consistent Busy Hour					
Number of	for the Number of Measurements					
Transmission Paths	Taken Between 8:00 a.m. and 11:00 p.m.					
Per Trunk Group	Per Trunk Group					
	15-20	11-14	7-10	3-6		
	Measurements	Measurements	Measurements	Measurements		
2	4.5%	5.5%	6.0%	9.5%		
3	3.5%	4.0%	4.5%	6.0%		
4	3.5%	4.0%	4.5%	5.5%		
5-6	2.5%	3.5%	4.0%	4.5%		
7 or more	2.0%	2.5%	3.0%	4.0%		

6. Switched Access Service (Cont'd)

- 6.7 <u>Description and Provision of Feature Group C (FGC)</u> (Cont'd)
 - 6.7.6 <u>Testing Capabilities</u>

FGC is provided, in the terminating direction where equipment is available, with seven digit access to balance (100 type) test line, milliwatt (102 type) test line, nonsynchronous or synchronous test line, automatic transmission measuring (105 type) test line, data transmission (107 type) test line, loop around test line, short circuit test line and open circuit test line. In addition to the tests described in 6.2.4 preceding which are included with the installation of service (Acceptance Testing) and as ongoing routine testing, Additional Cooperative Acceptance Testing, Additional Automatic Testing and Additional Manual Testing are available as set forth in 13.3.1 following.

- 6. Switched Access Service (Cont'd)
 - 6.8 Description and Provision of Feature Group D (FGD)
 - 6.8.1 Description
 - (A) FGD Access, which is available to all customers, provides trunk side access to Telephone Company end office switches. Special Access Services utilized for connection with FGD at Telephone Company designated WATS Serving offices as set forth in Section 7. following may be ordered separately by a customer other than the customer which orders the FGD Switched Access Service for the provision of WATS or WATS-type services. Special Access Services are ordered as set forth in 5.2 preceding.
 - (B) FGD is provided at Telephone Company designated end office switches whether routed directly or via Telephone Company designated electronic access tandem switches. The Telephone Company will designate the first point(s) of switching for FGD services where the Telephone Company elects to provide equal access through a centralized equal access arrangement.
 - (C) FGD is provided as trunk side switching through the use of end office or access tandem switch trunk equipment. The switch trunk equipment is provided with wink start start-pulsing signals and answer and disconnect supervisory signaling.
 - (D) FGD switching is provided with multifrequency address signaling or out of band SS7 signaling. With multifrequency address signaling and SS7 signaling, up to 12 digits of the called party number dialed by the customer's end user using

dual tone multifrequency or dial pulse address signals will be provided by Telephone Company equipment to the customer's premises where the Switched Access Service terminates. Such address signals will be subject to the ordinary transmission capabilities of the Local Transport provided.

- 6. Switched Access Service (Cont'd)
 - 6.8 Description and Provision of Feature Group D (FGD) (Cont'd)
 - 6.8.1 Description (Cont'd)
 - FGD switching, when used in the terminating (E) direction, may be used to access valid NXXs in the LATA, time or weather announcement services of the Telephone Company, community information services of an information service provider, and other customers' services (by dialing the appropriate codes) when such services can be reached using valid NXX codes. When directly routed to an end office, only those valid NXX codes served by that office may be accessed. When routed through an access tandem, only those valid NXX codes served by end offices subtending the access tandem may be accessed. The customer will also be billed additional non-access charges for calls to certain community information services, for which rates are applicable under Telephone Company exchange service tariffs, e.g., 976 (DIAL-IT) Network Service. Additionally, non-access charges will also be billed for calls from a FGD trunk to another customer's service in accordance with that customer's applicable service rates when the Telephone Company performs the billing function for that customer. Calls in the terminating direction will not be completed to 950-XXXX access codes, local operator assistance (0- and 0+), Directory Assistance (411 and 555-1212), service codes 611 and 911 and 101XXXX access codes. Calls will be completed to Directory Assistance (NPA-555-1212 or 555-1212) when FGD switching is combined with Directory Assistance switching. The combination of FGD Switched Access Service with DA Service is provided as set forth in Section 9. following. FGD may not be switched, in the terminating direction, to Switched Access Service Feature Groups B, C or D.

- 6. Switched Access Service (Cont'd)
 - 6.8 Description and Provision of Feature Group D (FGD) (Cont'd)
 - 6.8.1 Description (Cont'd)
 - (F) The Telephone Company will establish a trunk group or groups for the customer at end office switches or access tandem switches where FGD switching is provided. When required by technical limitations, a separate trunk group will be established for each type of FGD switching arrangement provided. Different types of FGD or other switching arrangements may be combined in a single trunk group at the option of the Telephone Company.
 - (G) The access code for FGD switching is a uniform access code of the form 101XXXX. A uniform access code(s) will be the assigned number of all FGD access provided to the customer by the Telephone Company. No access code is required for calls to a customer over FGD Switched Access Service if the end user's telephone exchange service is arranged for presubscription to that customer, as set forth in 13.4 following.

Where no access code is required, the number dialed by the customer's end user shall be a seven or ten digit number for calls in the North American Numbering Plan (NANP). For international calls outside the NANP, a seven to twelve digit number may be dialed. The form of the numbers dialed by the customer's end user is NXX-XXXX, 0 or 1 + NXX-XXXX, NPA + NXX-XXXX, 0 or 1 + NPA + NXX-XXXX, and, when the end office is equipped for International Direct Distance Dialing (IDDD), 01 + CC + NN or 011 + CC + NN.

When the 101XXXX access code is used, FGD switching also provides for dialing the digit 0 for access to the customer's operator, 911 for access to the Telephone Company's emergency reporting service, or the end-of-dialing digit (#) for cutthrough access to the customer designated premises.

- 6. Switched Access Service (Cont'd)
 - 6.8 Description and Provision of Feature Group D (FGD) (Cont'd)
 - 6.8.1 Description (Cont'd)
 - (H) FGD switching will be arranged to accept calls from telephone exchange service locations without the need for dialing the 101XXXX uniform access code. Each telephone exchange service line may be marked with a code to identify which 101XXXX code its calls will be directed to for interLATA service.
 - (I) Unless prohibited by technical limitations, the customer's Interim NXX Translation and/or 800 Data Base traffic may, at the option of the customer, be combined in the same trunk group arrangement with the customer's non-Interim NXX Translation and/or 800 Data Base traffic. When required by technical limitations, or at the request of the customer, a separate trunk group will be established for Interim NXX Translation and/or 800 Data Base traffic.
 - (J) When a customer has had FGB access in an end office and subsequently replaces the FGB access with FGD access, at the mutual agreement of the customer and the Telephone Company, the Telephone Company will direct calls dialed by the customer's end users using the customer's previous FGB access code to the customer's FGD access service. The customer must be prepared to handle normally dialed FGD calls, as well as calls dialed with the FGB access code which requires the customer to receive additional address signaling from the end user. Such calls will be rated as FGD. The Telephone Company may, with 90 days' written notice to the customer, discontinue this arrangement.
 - (K) For FGD switched access service to a Wireless Switching Center (WSC) directly interconnected to a Telephone Company access tandem office, the customer will be billed only the Local Transport premium rate element for the FGD usage. The mileage used to determine the monthly rate for the local transport rate element is as set forth in 6.4.6(G) preceding.

- 6. Switched Access Service (Cont'd)
 - 6.8 Description and Provision of Feature Group D (FGD) (Cont'd)
 - 6.8.1 <u>Description</u> (Cont'd)
 - (L) RESERVED FOR FUTURE USE

6. Switched Access Service (Cont'd)

- 6.8 Description and Provision of Feature Group D (FGD) (Cont'd)
 - 6.8.2 Optional Features

Following are the various nonchargeable and chargeable optional features that are available in lieu of, or in addition to, the standard features provided with Feature Group D. Nonchargeable Optional Features are provided as Common Switching, Transport Termination and Local Transport options as set forth in (A) through (C) following. Chargeable optional features are set forth in (D) following.

(A) Common Switching Options

Descriptions of the common switching optional features are set forth in 6.10 following.

- (1) Automatic Number Identification (ANI)
- (2) Service Class Routing
- (3) Alternate Traffic Routing
- (4) Trunk Access Limitation
- (5) Call Gapping Arrangement
- (6) International Carrier Option
- (7) Band Advance Arrangement for Use with Special Access Service Utilized in the Provision of WATS or WATS-Type Services
- (8) End Office End User Line Service Screening for Use with Special Access Service Utilized in the Provision of WATS or WATS-Type Services
- (9) Hunt Group Arrangement for Use with Special Access Service Utilized in the Provision of WATS or WATS-Type Services
- (10) Uniform Call Distribution Arrangement for Use with Special Access Service Utilized in the Provision of WATS or WATS-Type Services
- (11) Nonhunting Number Associated with Hunt Group Arrangement or Uniform Call Distribution Arrangement for Use with Special Access Service Utilized in the Provision of WATS or WATS-Type Services
- (12) Digital Switched 56 Service

- 6. Switched Access Service (Cont'd)
 - 6.8 Description and Provision of Feature Group D (FGD) (Cont'd)
 - 6.8.2 Optional Features (Cont'd)
 - (B) Transport Termination Options
 - (1) Operator Trunk Full Feature

The Operator Trunk optional feature is set forth in 6.10.2(C) following.

- (C) Local Transport Options
 - (1) Supervisory Signaling

The Supervisory Signaling optional feature, due to its technical nature, is set forth in 15.1.1 following.

(2) Signaling System 7 (SS7)

The SS7 optional feature allows the customer to send and receive signals for out of band call set up and is available with Feature Group D. This option requires the establishment of a signaling connection between the customer's designated premises/ Signaling Point of Interface (SPOI) and a Telephone Company's Signaling Transfer Point (STP).

SS7 is provided in both the originating and terminating direction on FGD and each signaling connection is provisioned for two-way SS7 signaling information.

- (3) Multifrequency Address Signaling
- (4) Calling Party Number (CPN) Parameter
- (5) Charge Number Parameter (CNP)
- (6) Carrier Selection Parameter (CSP)
- (7) 64 Clear Channel Capability

The 64 Clear Channel Capability optional feature, due to its technical nature, is set forth in 15.1.1 following.

- (8) Carrier Identification Parameter (CIP)
- (D) Chargeable Optional Features
 - (1) Interim NXX Translation

The Interim NXX Translation Optional Feature is set forth in 6.10.3(A) following.

- 6. Switched Access Service (Cont'd)
 - 6.8 Description and Provision of Feature Group D (FGD) (Cont'd)
 - 6.8.2 Optional Features (Cont'd)
 - (D) Chargeable Optional Features
 - (2) Operator Transfer Service

The Operator Transfer Service Optional Feature is provided as set forth in 6.10.3 following.

(3) <u>Common Channel Signaling/Signaling System 7</u> (CCS/SS7) Network Connection Service (CCSNC)

The CCSNC Optional Feature is provided as set forth in 6.10.3 following.

6.8.3 Design and Traffic Routing

For Feature Group D, the Telephone Company shall design and determine the routing of Tandem Switched Transport service, including the selection of the first point of switching and the selection of facilities from the interface to any switching point and to the end offices where busy hour minutes of capacity are ordered. The Telephone Company shall also decide if capacity is to be provided by originating only, terminating only, or twoway trunk groups. Finally, the Telephone Company will decide whether trunk side access will be provided through the use of two-wire or four-wire trunk terminating equipment.

For Feature Group D Direct Trunked Transport service, the Telephone Company will determine the routing of Switched Access Service from the point of interface to the first point of switching or, if the customer specifies one or more hub locations for multiplexing, from the point of interface to the hub location, from one hub location to another hub location, and/or from a hub location to the first point of switching.

6. Switched Access Service (Cont'd)

- 6.8 Description and Provision of Feature Group D (FGD) (Cont'd)
 - 6.8.3 Design and Traffic Routing (Cont'd)

Selection of facilities and equipment and traffic routing of the service is based on standard engineering methods, available facilities and equipment, and actual traffic patterns. The Telephone Company will designate the first point(s) of switching and routing to be used where equal access is provided through a centralized equal access arrangement.

6.8.4 Measuring Access Minutes

Customer traffic to end offices will be recorded at end office switches or access tandem switches. Originating and terminating calls will be measured or derived to determine the basis for computing chargeable access minutes. In the event the customer message detail is not available because the Telephone Company lost or damaged tapes or incurred recording system outages, the Telephone Company will estimate the volume of lost customer access minutes of use based on previously known values.

FGD access minutes or fractions thereof, the exact value of the fraction being a function of the switch technology where the measurement is made, are accumulated over the billing period for each end office, and are then rounded up to the nearest access minute for each end office.

Originating Usage

For originating calls over FGD the measured minutes are the chargeable access minutes.

For originating calls over FGD, provided with Multi-Frequency Signaling, usage measurement begins when the originating FGD first point of switching receives the first wink supervisory signal forwarded from the customer's point of termination.

6. Switched Access Service (Cont'd)

- 6.8 Description and Provision of Feature Group D (FGD) (Cont'd)
 - 6.8.4 Measuring Access Minutes (Cont'd)

Originating Usage (Cont'd)

For originating calls over FGD provided with Signaling System 7 (SS7) Signaling when the FGD end office is not routed through an access tandem for connection to the customer, usage measurement begins when the SS7 Initial Address Message is sent from the Service Switching Point (SSP) to the Signal Transfer Point (STP).

For originating calls over FGD provided with Signaling System 7 (SS7) Signaling when the FGD end office is routed through a tandem for connection to the customer, usage measurement begins when the FGD end office receives the SS7 Exit Message from the tandem.

The measurement of originating call usage over FGD provided with Multi-Frequency Signaling ends when the originating FGD first point of switching receives disconnect supervision from either the originating end user's end office, indicating the originating end user has disconnected, or the customer's point of termination, whichever is recognized first by the first point of switching.

The measurement of originating call usage over FGD provided with SS7 Signaling ends when the originating FGD end office receives an SS7 Release Message indicating either the originating or terminating end user has disconnected.

Terminating Usage

For terminating calls over FGD the chargeable access minutes are either measured or derived.

For terminating calls over FGD provided with Multi-Frequency Signaling, where measurement capability exists, the measurement of chargeable access minutes begins when the terminating FGD first point of switching receives answer supervision from the terminating end user's end office, indicating the terminating end user has answered. This measurement ends when the terminating FGD first point of switching receives disconnect supervision from either the terminating end user's end office, indicating the terminating end user has disconnected, or the customer's point of termination, whichever is recognized first by the first point of switching.

6. Switched Access Service (Cont'd)

- 6.8 Description and Provision of Feature Group D (FGD) (Cont'd)
 - 6.8.4 <u>Measuring Access Minutes</u> (Cont'd)

Terminating Usage (Cont'd)

For terminating calls over FGD, where measurement capability does not exist, terminating FGD usage is derived from originating usage, excluding usage from calls to closed end services or Directory Assistance Services.

For terminating calls over FGD with SS7 signaling, usage measurement begins when the terminating recording switch receives answer supervision from the terminating end user. The Telephone Company switch receives answer supervision and sends the indication to the customer in the form of an answer message. The measurement of terminating FGD call usage ends when the entry switch receives or sends a release message, whichever occurs first.

6.8.5 Design Blocking Probability

The Telephone Company will design the facilities used in the provision of Switched Access Service FGD to meet the blocking probability criteria as set forth in (A) and (B) following.

- (A) For Feature Group D, the design blocking objective will be no greater than one percent (.01) between the point of termination at the customer's designated premises and the end office switch, whether the traffic is directly routed without an alternate route or routed via an access tandem. Standard traffic engineering methods will be used by the Telephone Company to determine the number of transmission paths required to achieve this level of blocking.
- (B) The Telephone Company will perform routine measurement functions to assure that an adequate number of transmission paths are in service. The Telephone Company will recommend that additional capacity (i.e., busy hour minutes of capacity or trunks) be ordered by the customer when additional paths are required to reduce the measured blocking to the designed blocking level. For the capacity ordered, the design blocking objective is assumed to have been met if the routine measurements show that the measured blocking does not exceed the threshold listed in the following tables.

6. Switched Access Service (Cont'd)

- 6.8 Description and Provision of Feature Group D (FGD) (Cont'd)
 - 6.8.5 Design Blocking Probability (Cont'd)
 - (B) (Cont'd)

(1) For transmission paths carrying only first routed traffic direct between an end office and customer's designated premises without an alternate route, and for paths carrying only overflow traffic, the measured blocking thresholds are as follows:

Number of Transmission Paths Per Trunk Group	Measured Blocking Thresholds in the Time Consistent Busy Hour for the Number of Measurements Taken Between 8:00 a.m. and 11:00 p.m. <u>Per Trunk Group</u> 15-20 <u>11-14</u> 7-10 3-6						
	Measurements	Measurements	Measurements	Measurements			
	Heasarementes	ricabarcillenes	neasarementos	neasarementes			
2	7응	8.0%	98	14.0%			
3	5%	6.0%	7%	9.0%			
4	5%	6.0%	7%	8.0%			
5-6	48	5.0%	6%	7.0%			
7 or more	3%	3.5%	4 %	6.0%			
(2) For transmission paths carrying first routed traffic between an end office and customer's premises via an access tandem, the measured blocking thresholds are as follows:							
Number of Transmission Paths	Measured Blocking Thresholds in the Time Consistent Busy Hour for the Number of Measurements Taken Between 8:00 a.m. and 11:00 p.m.						
Per Trunk Group	Per Trunk Group						
	15-20	11-14	7-10	3-6			
	Measurements	Measurements	Measurements	Measurements			
2 3 4 5-6 7 or more	4.5% 3.5% 3.5% 2.5% 2.0%	5.5% 4.0% 4.0% 3.5% 2.5%	6.0% 4.5% 4.5% 4.0% 3.0%	9.5% 6.0% 5.5% 4.5% 4.0%			

6. Switched Access Service (Cont'd)

- 6.8 Description and Provision of Feature Group D (FGD) (Cont'd)
 - 6.8.6 Network Blocking Charge

The customer will be notified by the Telephone Company to increase its capacity (busy hour minutes of capacity or quantities of trunks) when excessive trunk group blocking occurs on groups carrying Feature Group D traffic and the measured access minutes for that hour exceed the capacity purchased. Excessive trunk group blocking occurs when the blocking thresholds stated below are exceeded. They are predicated on time consistent, hourly measurements over a 30 day period excluding Saturdays, Sundays and national holidays. If the order for additional capacity has not been received by the Telephone Company within 15 days of the notification, the Telephone Company will bill the customer, at the rate set forth in 17.2.2 following, for each overflow in excess of the blocking threshold when (1) the average "30 day period" overflow exceeds the threshold level for any particular hour and (2) the "30 day period" measured average originating or two-way usage for the same clock hour exceeds the capacity purchased.

Blocking Thresholds

Trunks in Service	1%	1/2%
1-2	7.0%	4.5%
3-4	5.0%	3.5%
5-6	4.0%	2.5%
7 or greater	3.0%	2.0%

The 1% blocking threshold is for transmission paths carrying traffic direct (without an alternate route) between an end office and a customer's premises. The 1/2% blocking threshold is for transmission paths carrying first routed traffic between an end office and a customer's premises via an access tandem.

6. Switched Access Service (Cont'd)

- 6.8 Description and Provision of Feature Group D (FGD) (Cont'd)
 - 6.8.7 Testing Capabilities

FGD is provided, in the terminating direction where equipment is available, with seven digit access to balance (100 type) test line, milliwatt (102 type) test line, nonsynchronous or synchronous test line, automatic transmission measuring (105 type) test line, data transmission (107 type) test line, loop around test line, short circuit test line and open circuit test line. In addition to the tests described in 6.2.4 preceding, which are included with the installation of service (Acceptance Testing) and as ongoing routine testing, Additional Cooperative Acceptance Testing, Additional Automatic Testing and Additional Manual Testing, are available as set forth in 13.3.1 following.

When SS7 Signaling is ordered, network compatibility and other testing will be performed cooperatively by the Telephone Company and the customer.

- 6.9 Interim Access
 - 6.9.1 RESERVED FOR FUTURE USE

- 6.9 Interim Access (Cont'd)
 - 6.9.1 RESERVED FOR FUTURE USE

- 6.9 Interim Access (Cont'd)
 - 6.9.1 RESERVED FOR FUTURE USE

- 6.9 Interim Access (Cont'd)
 - 6.9.1 RESERVED FOR FUTURE USE

6. Switched Access Service (Cont'd)

- 6.9 Interim Access (Cont'd)
 - 6.9.2 Abbreviated Dialing Arrangement (ADA)

FGB Switched Access Service with an ADA (FGB ADA) is available to all customers, other than providers of MTS/WATS, from Telephone Company designated end offices. FGB ADA enables end users to utilize a one or two digit access code to access customers who have ordered this service.

(A) FGB ADA Exceptions

FGB ADA is available to all customers other than providers of MTS/WATS and is provisioned like FGB Switched Access Service as set forth in 6.6.1 preceding with the following exceptions:

- FGB ADA is available as originating only service, or as both originating and terminating service (2-way). FGB ADA is not available as terminating only service.
- (2) FGB ADA is only provided by direct routing to an end office switch.
- (3) The forms of the access code for originating FGB ADA switching are N or NX.* Assignment of FGB ADA access codes will be on a first-come, first-served basis and is subject to the availability of access code numbers.
- (4) Calls in the terminating direction will not be completed to FGB with an ADA access code (N and NX.)

* The abbreviations N and NX, when used in the context of FGB ADA, denotes the following: N signifies a number between 2 and 9, and X signifies a number between 0 and 9.

6. Switched Access Service (Cont'd)

6.10 Chargeable and Nonchargeable Optional Features

Following are descriptions of the various optional features that are available in lieu of, or in addition to, the standard features provided with the Feature Groups. They are provided as Common Switching, Transport Termination, Interim NXX Translation options or Operator Transfer Service option. Local Transport options associated with Common Channel Signaling Network Connection Service (CCSNC) are described in 6.10.1 following. All other Local Transport options, due to their technical nature, are described in 15.1.1 following.

6. Switched Access Service (Cont'd)

6.10 Chargeable and Nonchargeable Optional Features (Cont'd)

6.10.1 Common Switching Nonchargeable Optional Features

The following table shows the Feature Groups with which the optional features are available.

		Available	Foo	tura	Groups
	Option	A	В	C	D D
		А	D	C	D
A)	Call Denial on Line or Hunt Group	Х			
B)	Service Code Denial on Line or Hunt Group	X			
C)	Hunt Group Arrangement	X			
D)	Uniform Call Distribution Arrangement X	Δ			
E)	Nonhunting Number for Use with Hunt Group				
)	or Uniform Call Distribution Arrangement X				
E)	-	х	Х	Х	
F) G)	Automatic Number Identification (ANI) Up to 7 Digit Outpulsing of Access Digits to	Δ	Λ	Λ	
G)			v		
11)	Customer Delay Dial Start Dulaing Cignaling		Х	v	
H)	Delay Dial Start-Pulsing Signaling			Х	
I)	Immediate Dial Pulse Address Signaling			Х	
J)	Dial Pulse Address Signaling			Х	
K)	Service Class Routing		Х	Х	
L)	Alternate Traffic Routing		Х	Х	Х
M)	Trunk Access Limitation			Х	Х
N)	Call Gapping Arrangement				Х
0)	International Carrier Option				Х
P)	Band Advance Arrangement for Use with Special				
	Access Service Utilized in the Provision of				
	WATS or WATS-Type Services	Х	Х	Х	Х
Q)	End Office End User Line Service Screening fo				
	Use with Special Access Service Utilized in				
	the Provision of WATS or WATS-Type Services			Х	Х
R)	Hunt Group Arrangement for Use with Special				
	Access Service Utilized in the Provision of				
	WATS or WATS-Type Services	Х	Х	Х	Х
S)	Uniform Call Distribution Arrangement for Use				
	with Special Access Service Utilized in the				
	Provision of WATS or WATS-Type Services	Х	Х	Х	Х
T)	Nonhunting Number Associated with Hunt Group				
	Arrangement or Uniform Call Distribution				
	Arrangement for Use with Special Access				
	Service Utilized in the Provision of WATS				
	or WATS-Type Services	Х	Х	Х	Х
U)	Digital Switched 56 Service			Х	Х
V)	Multifrequency Address Signaling			Х	Х
W)	Signaling System 7 (SS7) Signaling			Х	Х
X)	Calling Party Number (CPN)			Х	Х
Y)	Carrier Selection Parameter (CSP)				Х
Z)	Charge Number Parameter (CNP)			Х	Х
AA)	Flexible Automatic Number Identification				
	(Flex ANI)				
AB)	Carrier Identification Parameter (CIP)				Х

- 6. Switched Access Service (Cont'd)
 - 6.10 Chargeable and Nonchargeable Optional Features (Cont'd)
 - 6.10.1 Common Switching Nonchargeable Optional Features (Cont'd)
 - (A) Call Denial on Line or Hunt Group

This option allows for the screening of terminating Feature Group A calls. There are two screening arrangements available with this option as follows: 1) limiting terminating calls for completion to only 411 or 555-1212 whichever is available, 611, 911, 800 series and a Telephone Company specified set of NXXs within the Telephone Company local exchange calling area of the dial tone office in which the arrangement is provided or, 2) limiting terminating calls to completion to only the NXXs associated with all end offices in the LATA, i.e., the call cannot be further switched or routed out of the LATA nor will calls be completed to 411 or 555-1212 whichever is available, 611, 911 or 800 series. All other calls are routed to a reorder tone or recorded announcement. Arrangement 1 is provided in all Telephone Company electronic end offices and, where available, in electromechanical end offices. Arrangement 2 is provided where available. This feature is available with Feature Group A.

(B) <u>Service Code Denial on Line or Hunt Group</u>

This option allows for the screening of terminating calls within the LATA, and for disallowing completion of calls to 0-, 555 and N11 (e.g., 411, 611, and 911). This feature is provided where available in all Telephone Company end offices. It is available with Feature Group A.

6. Switched Access Service (Cont'd)

- 6.10 Chargeable and Nonchargeable Optional Features (Cont'd)
 - 6.10.1 Common Switching Nonchargeable Optional Features (Cont'd)
 - (C) Hunt Group Arrangement

This option provides the ability to sequentially access one of two or more line side connections in the originating direction, when the access code of the line group is dialed. This feature is provided in all Telephone Company end offices. It is available with Feature Group A. All Feature Group A access services in the same hunt group must provide off-hook supervisory signaling from the same point in time in the call sequence i.e., all off-hook supervisory signals must either be provided by the customer's equipment before the called party answers or all must be forwarded by the customer's equipment when the called party answers.

(D) Uniform Call Distribution Arrangement

This option provides a type of multiline hunting arrangement which provides for an even distribution of calls among the available lines in a hunt group. Where available, this feature is provided in Telephone Company electronic end offices only. It is available with Feature Group A.

(E) <u>Nonhunting Number for Use with Hunt Group or Uniform</u> Call Distribution Arrangement

> This option provides access to an individual line within a multiline hunt or uniform call distribution group. When the nonhunting number is dialed, access is provided when it is idle, or busy tone is provided when it is busy. Where available, this feature is provided in Telephone Company electronic end offices only. It is available with Feature Group A.

6. Switched Access Service (Cont'd)

- 6.10 Chargeable and Nonchargeable Optional Features (Cont'd)
 - 6.10.1 Common Switching Nonchargeable Optional Features (Cont'd)
 - (F) Automatic Number Identification (ANI)
 - (1) This option provides the automatic transmission of a seven digit or ten digit number and information digits to the customer designated premises for calls originating in the LATA, to identify the calling station. The ANI feature is an end office software function which is associated on a call-bycall basis with:
 - (a) all individual transmission paths in a trunk group routed directly between an end office and a customer designated premises or, where technically feasible, with
 - (b) all individual transmission paths in a trunk group between an end office and an access tandem, and a trunk group between an access tandem and a customer designated premises.
 - (2) The seven digit ANI telephone number is generally available with Feature Groups B and C. With these Feature Groups, technical limitations may exist in Telephone Company switching facilities which require ANI to be provided only on a directly trunked basis. ANI will be transmitted on all calls except those originating from multiparty lines, pay telephones using Feature Group B, or when an ANI failure has occurred. Seven digit ANI is not available with SS7 Signaling.

6. Switched Access Service (Cont'd)

- 6.10 Chargeable and Nonchargeable Optional Features (Cont'd)
 - 6.10.1 Common Switching Nonchargeable Optional Features (Cont'd)
 - (F) Automatic Number Identification (ANI) (Cont'd)
 - (3) The ten digit ANI telephone number is only available with Feature Group D. The ten digit ANI telephone number consists of the Number Plan Area (NPA) plus the seven digit ANI telephone number. The ten digit ANI telephone number will be transmitted on all calls except those identified as multiparty line or ANI failure, in which case only the NPA will be transmitted (in addition to the information digit described below). Ten digit ANI is provided with multifrequency address signaling or SS7 signaling.
 - (4) With Feature Group C, at the option of the customer, ANI may be ordered from end offices where Telephone Company recording for end user billing is not provided. Additionally, ANI is provided from end offices where message detail recording is not required by the Telephone Company; as with 800 series service. ANI is not provided from end offices where the Telephone Company forwards ANI to its recording equipment.

Issued: May 23, 2002

6. Switched Access Service (Cont'd)

- 6.10 Chargeable and Nonchargeable Optional Features (Cont'd)
 - 6.10.1 Common Switching Nonchargeable Optional Features (Cont'd)
 - (F) Automatic Number Identification (ANI) (Cont'd)
 - (5) Where complete ANI detail cannot be provided, e.g., on calls from 4 and 8 party services, information digits will be provided to the customer.

The information digits identify:

- (a) telephone number is the station billing number - no special treatment required,
- (b) multiparty line telephone number is a 4or 8- party line and cannot be identified number must be obtained via an operator or in some other manner,
- (c) ANI failure has occurred in the end office switch which prevents identification of calling telephone number - must be obtained by operator or in some other manner,
- (d) hotel/motel originated call which requires room number identification,
- (e) coinless station, hospital, inmate, etc. call which requires special screening or handling by the customer, and
- (f) call is an Automatic Identified Outward Dialed (AIOD) call from customer premises equipment. The AIOD ANI telephone number is the listed telephone number of the customer and is not the telephone number of the calling party.

These ANI information digits are generally available with Feature Groups B, C, and D.

6. Switched Access Service (Cont'd)

- 6.10 Chargeable and Nonchargeable Optional Features (Cont'd)
 - 6.10.1 Common Switching Nonchargeable Optional Features (Cont'd)
 - (F) Automatic Number Identification (ANI) (Cont'd)
 - (6) Additional ANI information digits are available with Feature Group D also. They include:
 - (a) InterLATA restricted telephone number is identified line
 - (b) InterLATA restricted hotel/motel line
 - (c) InterLATA restricted coinless, hospital, inmate, etc., line

These information digits will be transmitted as agreed to by the customer and the Telephone Company.

Flexible Automatic Number Identification (Flex ANI) is an enhancement to ANI and is offered as a Common Switching Nonchargeable Optional Feature of Feature Group D as described in 6.10.1(AA) following.

- (7) Restrictions on Use and Sale of ANI
 - (a) Interstate access customers of this tariff may use ANI in the following manner:
 - (i) For billing and collection information, for routing, screening, and completing the originating subscriber s call or transaction, or for services directly related to the originating telephone subscriber's call or transaction.

The customer may use ANI to offer a product or service that is directly related to the products or services previously acquired from the customer by the originating subscriber.

Effective: May 24, 2002

6. Switched Access Service (Cont'd)

- 6.10 Chargeable and Nonchargeable Optional Features (Cont'd)
 - 6.10.1 Common Switching Nonchargeable Optional Features (Cont'd)
 - (F) Automatic Number Identification (ANI) (Cont'd)
 - (7) Restrictions on Use and Sale of ANI (Cont'd)
 - (b) Interstate access customers of this tariff <u>may not</u> use ANI in the following manner:
 - (i) Reusing or selling the telephone number or billing information without first notifying the originating telephone subscriber and obtaining the affirmative consent of such subscriber for such reuse or sale.
 - (ii) Disclosing (except as permitted in

 (a), preceding), any information
 derived from the ANI for any
 purpose other than 1) performing
 the services or transactions that
 are the subject of the originating
 subscriber's call, 2) ensuring
 network performance security and
 the effectiveness of call delivery,
 3) compiling, using, and disclosing
 aggregate information, and 4)
 complying with applicable
 law or legal process.

6. Switched Access Service (Cont'd)

- 6.10 Chargeable and Nonchargeable Optional Features (Cont'd)
 - 6.10.1 Common Switching Nonchargeable Optional Features (Cont'd)
 - (G) <u>Up to 7 Digit Outpulsing of Access Digits to</u> Customer
- This option provides for the end office capability of providing up to 7 digits of the uniform access

code (950-XXXX) to the customer designated premises.

- The customer can request that only some of the digits in the access code be forwarded. The access code digits would be provided to the customer designated premises using multifrequency signaling, and transmission of the digits would precede the forwarding of ANI if that feature were provided. This feature is available with Feature Group B.
 - (H) Delay Dial Start-Pulsing Signaling

Where available, this option provides a method of indicating to the near end trunk circuit readiness to accept address signaling information by the far end trunk circuit. Delay dial is often referred to as an off-hook, on-hook signaling sequence. The delay dial signal is the off-hook interval and the start-pulsing signal is the on-hook interval. With integrity check, the calling office will not outpulse until a delay dial (off-hook) signal followed by a start-pulsing (on-hook) signal has been identified at the calling office. This option is available with Feature Group C.

6. Switched Access Service (Cont'd)

- 6.10 Chargeable and Nonchargeable Optional Features (Cont'd)
 - 6.10.1 Common Switching Nonchargeable Optional Features (Cont'd)
 - (I) Immediate Dial Pulse Address Signaling
- Where available, this option provides for the forwarding of dial pulses from the Telephone Company end office to the customer without the need of a start-pulsing signal from the customer. It is available with Feature Group C.
 - (J) Dial Pulse Address Signaling
- Where available, this trunk side option provides for the transmission of number information, e.g., called number, between the end office switching system and the customer designated premises (in either direction) by means of direct current pulses. It is available with Feature Group C.
 - (K) Service Class Routing

This option provides the capability of directing originating traffic from an end office to a trunk group to a customer designated premises, based on the line class of service (e.g., coin, multiparty or hotel/motel), service prefix indicator (e.g., 0-, 0+, 01+ or 011+) or Service Access Code (e.g., 900).

It is provided in suitably equipped end office or access tandem switches. It is available with Feature Groups C and D.

6. Switched Access Service (Cont'd)

- 6.10 Chargeable and Nonchargeable Optional Features (Cont'd)
 - 6.10.1 Common Switching Nonchargeable Optional Features (Cont'd)
 - (L) Alternate Traffic Routing

When the customer orders both Direct Trunked Transport and Tandem Switched Transport at the same end office, this option provides the capability

of directing originating traffic from an end office (or appropriately equipped access tandem) to a trunk group (the "high usage" group) to a customer designated premises until that group is fully loaded, and then delivering additional originating traffic (the "overflowing" traffic) from the same end office or access tandem to a different trunk group (the "final" group) to a second customer designated premises. The customer shall specify the last trunk CCS desired for the high usage group. It is provided in suitably equipped end office or access tandem switches. It is available with Feature Groups B, C and D.

(M) Trunk Access Limitation

This option provides for the routing of originating 900 service calls to a specified number of transmission paths in a trunk group, in order to limit (choke) the completion of such traffic to the customer. Calls to the designated service which could not be completed over the subset of transmission paths in the trunk group, i.e., the choked calls, would be routed to reorder tone. It is provided in all Telephone Company electronic end offices and where available in electromechanical end offices. It is available with Feature Groups C and D.

6. Switched Access Service (Cont'd)

- 6.10 Chargeable and Nonchargeable Optional Features (Cont'd)
 - 6.10.1 Common Switching Nonchargeable Optional Features (Cont'd)
 - (N) Call Gapping Arrangement

This option, provided in suitably equipped end office switches, provides for the routing of originating calls to 900 service to be switched in the end office to all transmission paths in a trunk group at a prescribed rate of flow, e.g., one call every five seconds, in order to limit (choke) the completion of such traffic to the customer. Calls to the designated service which are denied access by this feature, i.e., the choked calls, would be routed to a no-circuit announcement. It is provided in selected Feature Group D equipped end offices and is available only with Feature Group D.

(O) International Carrier Option

This option allows for Feature Group D end offices or access tandem switches equipped for International Direct Distance Dialing to be arranged to forward the international calls of one or more international carriers to the customer (i.e., the Telephone Company is able to route originating international calls to a customer other than the one designated by the end user either through presubscription or 101XXXX dialing). This arrangement requires provision of written verification to the Telephone Company that the customer is authorized to forward such calls. The written verification must be in the form of a letter of agency authorizing the customer to order the option on behalf of the international carrier. This option is only provided at Telephone Company end offices or access tandems equipped for International Direct Distance Dialing and is available only with Feature Group D.

- 6. Switched Access Service (Cont'd)
 - 6.10 <u>Chargeable and Nonchargeable Optional Features</u> (Cont'd)
 - 6.10.1 Common Switching Nonchargeable Optional Features (Cont'd)
 - (P) <u>Band Advance Arrangement for Use with Special</u> <u>Access Service Utilized in the Provision of WATS or</u> <u>WATS-Type Services</u>

This option, which is provided in association with two or more Special Access Service groups, provides for the automatic overflow of terminating calls to a second Special Access Service group, when the first group has exceeded its call capacity. This option is available with Feature Groups A, B, C and D.

(Q) End Office End User Line Service Screening for Use with Special Access Service Utilized in the Provision of WATS or WATS-Type Services

This option provides the ability to verify that an end user has dialed a called party address (by screening the called NPA and/or NXX on the basis of geographical bands selected by the Telephone Company) which is in accordance with that end user's service agreement with the customer, e.g., WATS. This option is provided in all Telephone Company electronic end offices and, where available, in electromechanical end offices which are designated as WATS Serving Offices. It is available with Feature Groups C and D.

(R) <u>Hunt Group Arrangement for Use with Special Access</u> <u>Service Utilized in the Provision of WATS or</u> <u>WATS-Type Services</u>

This option provides the ability to sequentially access one of two or more Special Access Services utilized in the provision of WATS services (e.g., 800 Series Service Special Access services) in the terminating direction, when the hunting number of the Special Access Service group is forwarded from the customer to the Telephone Company. This feature is provided in all Telephone Company designated WATS Serving Offices. It is available with Feature Groups A, B, C and D.

- 6. Switched Access Service (Cont'd)
 - 6.10 Chargeable and Nonchargeable Optional Features (Cont'd)
 - 6.10.1 Common Switching Nonchargeable Optional Features (Cont'd)
 - (S) <u>Uniform Call Distribution Arrangement for Use with</u> <u>Special Access Service Utilized in the Provision of</u> WATS or WATS-Type Services

This option provides a type of multiline hunting arrangement which provides for an even distribution of terminating calls among the available Special Access Services utilized in the provision of WATS or WATStype Services in the hunt group. Where available, this feature is only provided in Telephone Company designated WATS Serving Offices. It is available with Feature Groups A, B, C and D.

Nonhunting Number Associated with Hunt Group Arrangement or Uniform Call Distribution Arrangement for Use with Special Access Service Utilized in the Provision of WATS or WATS-Type Services

This option provides an arrangement, for an individual Special Access Service utilized in the provision of WATS or WATS-type Services within a multiline hunt or uniform call distribution group, that provides access to that Special Access Service within the hunt or uniform call distribution group when it is idle or provides busy tone when it is busy, when the nonhunting number is dialed, without hunting to the next idle number. Where available, this feature is only provided in Telephone Company designated WATS Serving Offices. It is available with Feature Groups A, B, C and D.

(U) Digital Switched 56 Service

This option provides for a connection between a customer's premise and a suitably equipped end user's premise which uses end office switching and facilities capable of transmitting digital data up to 56 Kilobits per second. Digital Switched 56 Service is only available in appropriately provisioned Feature Group C and Feature Group D Offices.

- 6. Switched Access Service (Cont'd)
 - 6.10 Chargeable and Nonchargeable Optional Features (Cont'd)
 - 6.10.1 Common Switching Nonchargeable Optional Features (Cont'd)
 - (V) Multifrequency Address Signaling

Multifrequency Address Signaling is available as an optional feature with FGC and FGD. This feature provides for the transmission of number information and control signals (e.g., number address signals, automatic number identification) between the end office switch and the customer's premises (in either direction). Multifrequency signaling arrangements make use of pairs of frequencies out of a group of six frequencies. Specific information transmitted is dependent upon feature group and call type (i.e., POTS, coin or operator). This feature is not available in combination with SS7 signaling.

(W) Signaling System 7 (SS7) Signaling

This feature provides common channel out of band transmission of address and supervisory SS7 protocol signaling information between the end office switch or the tandem office switching system and the customer's designated premises. The signaling information is transmitted over facilities provided with the Common Channel Signaling/Signaling System 7 Network Connection Service (CCSNC) as specified in 6.1.3 (A) (8) preceding. This feature is available with FGC and FGD and will be provided in accordance with the SS7 Interconnect specifications described in Technical Reference TR-TSV-000905.

(X) Calling Party Number (CPN)

This feature provides for the automatic transmission of the ten digit telephone number, associated with a calling station, to the customer's premises for calls originating in the LATA. The ten digit telephone number consists of the NPA plus the seven digit telephone number, which may or may not be the same number as the calling station's charge number. The ten digit telephone number will be coded as presented, or restricted via a "privacy indicator" for delivery to the called end user. This feature is automatically provided with originating FGC and FGD with SS7 signaling. CPN is available where technically feasible.

- 6. Switched Access Service (Cont'd)
 - 6.10 Chargeable and Nonchargeable Optional Features (Cont'd)
 - 6.10.1 Common Switching Nonchargeable Optional Features (Cont'd)
 - (X) Calling Party Number (CPN) (Cont'd)
 - (1) Restrictions on Use and Sale of CPN
 - (a) Interstate access customers of this tariff may use CPN in the following manner:
 - (i) For billing and collection information, for routing, screening, and completing the originating subscriber's call or transaction, or for services directly related to the originating telephone subscriber s call or transaction.

The customer may use CPN to offer a product or service that is directly related to the products or services previously acquired from the customer by the originating subscriber.

- (b) Interstate access customers of this tariff <u>may not</u> use CPN in the following manner:
 - Reusing or selling the telephone number or billing information without first notifying the originating telephone subscriber and obtaining the affirmative consent of such subscriber for such reuse or sale.
 - (ii) Disclosing (except as permitted in (a), preceding) any information derived from the CPN for any purpose other than 1) performing the services or transactions that are the subject of the originating subscriber s call, 2) ensuring network performance security and the effectiveness of call delivery, 3) compiling, using, and disclosing aggregate information, and 4) complying with applicable law or legal process.

6. Switched Access Service (Cont'd)

- 6.10 Chargeable and Nonchargeable Optional Features (Cont'd)
 - 6.10.1 Common Switching Nonchargeable Optional Features (Cont'd)
 - (Y) Carrier Selection Parameter (CSP)

This feature provides for the automatic transmission of a signaling indicator which signifies to the customer whether or not the call being processed originated from a presubscribed line. If the line was presubscribed, the indicator will signify if the end user did or did not dial 101XXXX. This feature is provided with originating FGD with SS7 signaling.

- (Z) Charge Number Parameter (CNP)
 - (1) The CNP is equivalent to the existing ten digit Automatic Number Identification (ANI) available with FGC where technically feasible and FGD with MF signaling. The CNP provides for the automatic transmission of the ten digit billing number of the calling station and the originating line information. This feature is provided with originating FGC and FGD with SS7 signaling.
 - (2) Restrictions on Use and Sale of CNP
 - (a) Interstate access customers of this tariff may use CNP in the following manner:
 - (i) For billing and collection information, for routing, screening and completing the originating subscriber s call or transaction, or for services directly related to the originating telephone subscriber s call or transaction.

The customer may use CNP to offer a product or service that is directly related to the products or services previously acquired from the customer by the originating subscriber.

- 6. Switched Access Service (Cont'd)
 - 6.10 Chargeable and Nonchargeable Optional Features (Cont'd)
 - 6.10.1 Common Switching Nonchargeable Optional Features (Cont'd)
 - (Z) Charge Number Parameter (CNP) (Cont'd)
 - (2) Restrictions on Use and Sale of CNP (Cont'd)
 - (b) Interstate access customers of this tariff <u>may</u> <u>not</u> use CNP in the following manner:
 - Reusing or selling the telephone number or billing information without first notifying the originating telephone subscriber and obtaining the affirmative consent of such subscriber for such reuse or sale.
 - (ii) Disclosing, except as permitted in (a), preceding, any information derived from the CNP for any purpose <u>other</u> than 1) performing the services or transactions that are the subject of the originating subscriber s call, 2) ensuring network performance security and the effectiveness of call delivery, 3) compiling, using, and disclosing aggregate information, and 4) complying with applicable law or legal process.
 - (AA) <u>Flexible Automatic Number Identification</u> (Flex ANI)

Flex ANI is a Common Switching Optional Feature that enhances the existing Automatic Number Identification (ANI) optional feature (described in 6.10.1 (F) preceding) by allowing Feature Group D (FGD) customers to receive additional information digits. Flex ANI provides additional values for these information digits over and above the values currently available with ANI and is used to identify additional call types, e.g., 27 for pay telephones requiring central office coin supervision capability, 29 for prison/inmate pay telephones, and 70 for pay telephones not requiring central office coin supervision. Flex ANI can also be used to provide Originating Line Screening (OLS) service. OLS service is described in 13.10 following.

- 6. Switched Access Service (Cont'd)
 - 6.10 Chargeable and Nonchargeable Optional Features (Cont'd)
 - 6.10.1 Common Switching Nonchargeable Optional Features (Cont'd)
 - (AA) <u>Flexible Automatic Number Identification</u> (Flex ANI) (Cont'd)

Flex ANI information digits are two digits in length and are activated through switched software program updates. These codes precede the 10-digit directory number of the calling line and are part of the signaling protocol in equal access end offices. The information digits are outpulsed by the switching system along with the directory number from the originating end office and are sent to the receiving office for billing, routing, or special handling purposes.

Customers who have ANI but do not order Flex ANI, will continue to receive the information digits associated with ANI. Flex ANI digits are assigned by the North American Numbering Plan Administrator. The Telephone Company will make available those information digits that are mutually agreed to by the customer and the Telephone Company.

Flex ANI is available to customers with FGD Switched Access Service equipped with ANI. Flex ANI is available in suitably equipped end offices as identified by the Telephone Company

(AB) <u>Carrier Identification Parameter (CIP)</u>

Carrier Identification Parameter (CIP) provides for the automatic transmission of the Carrier Identification Code (CIC) to the Customer Designated Premises for FG D calls originating in the LATA. The CIC is included in the Signaling System 7 information provided to the customer when the call originates from a presubscribed line or when the end user dials the customer's 101XXXX access code. CIP is available from suitably equipped end office and access tandems as identified by the Telephone Company when used in conjunction with Common Channel Signaling/Signaling System 7 Network Connection Service (CCSNC) as described in 6.10.3(C) following and Signaling System 7 Signaling as described in 6.10.1(W) preceding.

6. Switched Access Service (Cont'd)

- 6.10 Chargeable and Nonchargeable Optional Features (Cont'd)
 - 6.10.2 Transport Termination Nonchargeable Optional Features
 - (A) Rotary Dial Station Signaling
- This option provides for the transmission of called party address signaling from rotary dial stations to the customer designated premises for originating calls. This option is provided in the form of a specific type of Transport Termination. It is available with Feature Group B, only on a directly trunked basis.
 - (B) Operator Trunk Coin, Non-Coin, or Combined Coin and Non-Coin
- This option may be ordered to provide coin, non- coin, or combined coin and non-coin operation. It is available only with Feature Group C and is provided in electronic end offices and other Telephone Company end offices where equipment is available. It is provided as a trunk type of Transport Termination.

Coin, Non-Coin:

- This arrangement provides for initial coin return control, except in the case of non-coin, and routing of 0+, 0-, 1+, 01+ or 011+ prefixed originating coin and non-coin calls requiring operator assistance to the customer designated premises. Because operator assisted coin calling traffic is routed over a trunk group dedicated to operator assisted calls, this arrangement is only provided in association with the Service Class Routing option.
- This arrangement is normally ordered by the customer in conjunction with the ANI optional feature, since the preponderance of trunk groups equipped with this arrangement will be terminated in the customer's automated operator services systems, rather than in the customer's manual cord boards.

6. Switched Access Service (Cont'd)

- 6.10 Chargeable and Nonchargeable Optional Features (Cont'd)
 - 6.10.2 Transport Termination Nonchargeable Optional Features
 - (B) <u>Operator Trunk Coin, Non-Coin, or Combined Coin</u> and Non-Coin (Cont'd)

Combined Coin and Non-Coin:

When so equipped, the ANI optional feature provides for the forwarding of information digits which identify that the call has originated from a hotel or motel, and whether room number identification is required, or that special screening is required, e.g., for coinless pay telephones, dormitory or inmate stations, or other screening arrangements agreed to between the customer and the Telephone Company.

(C) Operator Trunk - Full Feature

This option provides the initial coin return control function to the customer's operator. It is available with Feature Group D and is provided as a trunk type for Transport Termination. This feature is not available with SS7 signaling.

6. Switched Access Service (Cont'd)

- 6.10 Chargeable and Nonchargeable Optional Features (Cont'd)
 - 6.10.3 Chargeable Optional Features
 - (A) Interim NXX Translation

This service is an originating offering utilizing trunk side Switched Access Service and provides a customer identification function based on the dialed SAC and NXX code.

For example, when a 1+900+NXX-XXXX call is originated by an end user, the Telephone Company will perform the customer identification function based on the dialed digits to determine the customer location to which the call is to be routed. If the call originates from an end office switch not equipped to provide the customer identification function, the call will be routed to an office at which the function is available. Once customer identification has been established, the call will be routed to that customer. Calls originating from an end office switch at which the customer identification function is performed, but to which the customer has not ordered Interim NXX Translation, will be blocked.

Calls to a 900 number dialed via 1+ from coin telephones, 0-, 101XXXX, Inmate Service, and Hotel/Motel Service will be blocked. Calls to a 900 number dialed via 0+ will normally be blocked. Orders received from customers to unblock 0+ calls to a 900 number will be accommodated where suitably equipped facilities exist.

The manner in which Interim NXX Translation is provided is dependent on the status of the end office from which the service is provided (i.e., equipped with equal access capabilities or not equipped with equal access capabilities). When Interim NXX Translation is provided from an end office not equipped with equal access capabilities, it will be provided in conjunction with FGC Switched Access Service.

The charge for Interim NXX Translation is as set forth in 17.2.1(C) following.

6. Switched Access Service (Cont'd)

- 6.10 Chargeable and Nonchargeable Optional Features (Cont'd)
 - 6.10.3 Chargeable Optional Features (Cont'd)
 - (B) Operator Transfer Service

At the option of the customer, Operator Transfer Service as specified following, is available for use with Feature Group C and Feature Group D Switched Access Service. Operator Transfer Service is ordered as set forth in 5.2 preceding and is provided to the customer via separate FGC or FGD trunks dedicated to Operator Transfer Service traffic.

Operator Transfer Service is an arrangement in which Telephone Company operators transfer 0 minus (0-) calls (calls for which the end user dials 0 with no additional digits) to the customer designated by the end user.

The operator transfer function will be performed in the following manner:

- The operator answers the 0- call.
 - Initially, the Operator will suggest that the end user dial the customer on a direct basis. If the end user insists that the Operator transfer the call, the Operator will ask the end user to identify the desired customer and will then transfer the call as directed.
 - If the end user has no preference, or the identified customer has not subscribed to Operator Transfer Service, the end user will be asked to select from a list of available customers.

- 6. Switched Access Service (Cont'd)
 - 6.10 Chargeable and Nonchargeable Optional Features (Cont'd)
 - 6.10.3 Chargeable Optional Features (Cont'd)
 - (B) Operator Transfer Service (Cont'd)

The list of available Operator Transfer Service customers will be updated monthly. The order in which customers will be read to end users will be initially determined by the sequence in which customers have ordered the Operator Transfer Service. For each subsequent month, following the initial order for Operator Transfer Service, the customer in the first position on the list will be moved to the last position on the list. All other customers on the list will be moved up one position, e.g. 3rd to 2nd, 2nd to first, etc. New Operator Transfer Service customers will initially be placed at the bottom of the list of customers.

0 minus pay telephone coin calls will be transferred to the end user designated customer. In order to accept coin sent- paid calls, the customer must order signalling as specified in TR-TSY-000506 and TR-NPL-000258.

The customer may receive inband, multi-wink, or expanded inband coin control signalling, where available, from end offices served by an Operator Services Access Point. Different signalling types cannot be mixed on a signal trunk group.

All non-recurring and usage sensitive rates and charges normally applicable to Feature Groups C or D apply to Operator Transfer Service. Additionally, a charge as specified in 6.1.3 (C)(2) preceding and 17.2.7 following, is assessed the customer per 0 minus call transferred.

(C) <u>Common Channel Signaling/Signaling System 7 Network</u> Connection Service (CCSNC)

Common Channel Signaling/Signaling System 7 (CCS/SS7) Network Connection Service (CCSNC), which is available with Feature Group C and D, where technically feasible, provides a signaling path between a customer's designated Signaling Point of Interface (SPOI) and a Signaling Transfer Point (STP). This service provides customers with the use of a two-way signaling path for accessing information necessary for the completion of their end user's calls.

6. Switched Access Service (Cont'd)

- 6.10 Chargeable and Nonchargeable Optional Features (Cont'd)
 - 6.10.3 Chargeable Optional Features (Cont'd)
 - (C) <u>Common Channel Signaling/Signaling System 7 Network</u> Connection Service (CCSNC) (Cont'd)

CCS/SS7 Network Connection Service is comprised of two parts; a Signaling Network Access Link (SNAL, consisting of Signaling Mileage Facility, Signaling Mileage Termination and Signaling Entrance Facility) and a Signaling Transfer Point (STP) Port. The SNAL is provided as a dedicated 56 Kbps out-of-band signaling connection between the customer's SPOI and the STP Port on the STP.

The CCS/SS7 Network Connection Service is provisioned by a mated pair of STPs as described in Technical Reference TR-TSV 000905 in order to ensure network availability and reliability. The Telephone Company shall not be held liable for service outages if the customer employs technology related to the interconnection of signaling networks that do not adhere to generally accepted industry technical standards.

When CCS/SS7 Network Connection service is provisioned for use with SS7 Signaling, interconnection between signalling networks must occur at an STP.

Rates and charges for the CCS/SS7 Network Connection STP Ports and Signaling Network Access Links are contained in 17.2.2 following.

(D) 800 Data Base Access Service

800 Data Base Access Service is provided with FGC or FGD Switched Access Service. When a 1+800series+NXX-XXXX call is originated by an end user, the Telephone Company will utilize the Signalling System 7 (SS7) network to query an 800 data base to perform the identification function. The call will then be routed to the identified customer over FGC or FGD switched access. The 800 series includes the following service area codes: 800, 888, 877, 866, 855, 844, 833 and 822.

6. Switched Access Service (Cont'd)

- 6.10 Chargeable and Nonchargeable Optional Features (Cont'd)
 - 6.10.3 Chargeable Optional Features (Cont'd)
 - (D) 800 Data Base Access Service (Cont'd)

The manner in which 800 data base access service is provided is dependent on the availability of SS7 service at the end office from which the service is provided as outlined following:

- When 800 data base access service originates at an end office equipped with Service Switching Point (SSP) capability for querying centralized data bases or at a non-SSP equipped end office that can accommodate direct trunking of originating 800 series calls, all such service will be provisioned from that end office.
- When 800 data base access service originates at an end office not equipped with SSP customer identification capability, the 800 series call will be delivered to the access tandem on which the end office is homed for 800 series service and which is equipped with the SSP feature to query centralized data bases.
- When 800 data base access service originates at an end office equipped with SSP capability that is not capable of accommodating direct trunking of originating 800 series (other than the 800 service access codes) calls, the 800 series (other than the 800 service access codes) call will be delivered to the access tandem on which the end office is homed and which is equipped with the SSP feature to query centralized data bases.

Query charges as set forth in 17.2.2 following are in addition to those charges applicable for the Feature Group C or Feature Group D switched access service.

6. Switched Access Service (Cont'd)

- 6.10 Chargeable and Nonchargeable Optional Features (Cont'd)
 - 6.10.3 Chargeable Optional Features (Cont'd)
 - (D) 800 Data Base Access Service (Cont'd)

The Federal Communications Commission ("FCC") has concluded that hoarding, defined as the acquisition of more toll free numbers than one intends to use for the provision of toll free service, as well as the sale of a toll free number by a private entity for a fee, is contrary to the public interest in the conservation of the scarce toll free number resource and contrary to the FCC's responsibility to promote the orderly use and allocation of toll free numbers.

6. Switched Access Service (Cont'd)

- 6.10 Chargeable and Nonchargeable Optional Features (Cont'd)
 - 6.10.3 Chargeable Optional Features (Cont'd)
 - (E) RESERVED FOR FUTURE USE

7. Special Access Service

7.1 <u>General</u>

Special Access Service provides a transmission path to connect customer designated premises *, directly, or through a Telephone Company hub or hubs where bridging or multiplexing functions are performed, or to connect a customer designated premises and a WATS Serving Office, or to connect a customer designated premises to a Public Packet Data Network Service. Special Access Service includes all exchange access not utilizing Telephone Company end office switches.

The connections provided by Special Access Service can be either analog, digital or optical. Analog connections are differentiated by spectrum and bandwidth. Digital and optical connections are differentiated by bit rate.

7.1.1 Channel Types

There are eight types of channels used to provide Special Access Services. Each type has its own characteristics. All are subdivided by one or more of the following:

- Transmission specifications,
- Bandwidth,
- Speed (i.e., bit rate),
- Spectrum

Customers can order a basic channel and select from a list of those available transmission parameters and channel interfaces that they desire in order to meet specific communications requirements.

For purposes of ordering channels, each has been identified as a type of Special Access Service. However, such identification is not intended to limit a customer's use of the channel nor to imply that the channel is limited to a particular use. For example, if a customer's equipment is capable of transmitting voice over a channel that is identified as a Metallic Service in this tariff, there is no restriction against doing so.

* Telephone Company Centrex CO and CO-like switches and packet switches included in Public Packet Switching Network (PPSN) Service are considered to be a customer designated premises for purposes of this tariff.

7. Special Access Service (Cont'd)

- 7.1 General (Cont'd)
 - 7.1.1 Channel Types (Cont'd)

Following is a brief description of each type of channel:

Metallic - a channel for the transmission of low speed varying signals at rates up to 30 baud.

Telegraph Grade - a channel for the transmission of binary signals at rates of 0 to 75 baud or 0 to 150 baud.

Voice Grade - a channel for the transmission of analog signals within an approximate bandwidth of 300 to 3000 Hz.

Program Audio – a channel for the transmission of audio signals. The nominal frequency bandwidths are from 200 to 3500 Hz, from 100 to 5000 Hz, from 50 to 8000 Hz, or from 50 to 15000 Hz.

Video - a channel for the transmission of standard 525 line 60 field monochrome or National Television Systems Committee color video signal and one or two associated 5 or 15 kHz audio signals. The bandwidth is either 30 Hz to 4.5 MHz or 30 Hz to 6.6 MHz.

Digital Data - a channel for the digital transmission of synchronous serial data at rates of 2.4, 4.8, 9.6, 19.2, 56.0 or 64.0 Kbps.

High Capacity - a channel for the transmission of isochronous serial digital data at rates of 1.544, 3.152, 6.312, 44.736 or 274.176 Mbps.

Synchronous Optical - a high speed channel for the transmission of synchronous full duplex data over optical fiber at rates of 155.52 or 622.08 Mbps.

7. Special Access Service (Cont'd)

- 7.1 General (Cont'd)
 - 7.1.1 Channel Types (Cont'd)

Detailed descriptions of each of the channel types are provided in 7.4 through 7.11 following.

The customer also has the option of ordering Voice Grade and High Capacity facilities (e.g., 1.544 Mbps and 44.736 Mbps) to Telephone Company hubs for multiplexing to individual channels of a lower capacity or bandwidth. Descriptions of the types of multiplexing available at the hubs, as well as the number of individual channels which must be derived from each type of facility, are set forth in 7.6 and 7.10 following. Additionally, the customer must specify optional features for the individual channels derived from the facility to further tailor the channel to meet specific communications requirements. Descriptions of the optional features and functions available are set forth in 7.2.1 following.

For example, a customer must order a 44.736 Mbps High Capacity channel from a customer designated premises to a Telephone Company hub for multiplexing to twenty-eight 1.544 Mbps channels. The 1.544 Mbps channels must be further multiplexed at the same or a different hub to Voice Grade channels or must be extended to other customer designated premises or hubs. Optional features must be added to either the 1.544 Mbps or the Voice Grade channels.

Similarly, the customer has the option of ordering Synchronous Optical Channel Service to a wire center equipped for Add/Drop Multiplexing. This allows lower level signals to be added or dropped from a high speed optical carrier channel for delivery to a customer designated premises, WATS office, Public Packet Data Network Service, or another wire center. A description of Add/Drop Multiplexing is set forth in 7.11.3(B) following.

Issued: May 23, 2002

7. Special Access Service (Cont'd)

- 7.1 General (Cont'd)
 - 7.1.2 Service Descriptions

For the purposes of ordering, there are eight categories of Special Access Service. These are:

Service Designator Codes

Metallic	МТ
Telegraph Grade	TG
Voice	VG
Program Audio	AP
Video	TV
Digital Data	DA
High Capacity	HC
Synchronous Optical	OC

Each service consists of a basic channel to which a technical specifications package (customized or predefined), channel interface(s) and, when desired, optional features and functions are added to construct the service desired by the customer. Technical specifications packages are described in Section 15. following, optional features and functions are described in this section. Channel interfaces are described in 15.2 following.

Customized technical specifications packages will be provided where technically feasible. If the Telephone Company determines that the requested parameter specifications are not compatible, the customer will be advised and given the opportunity to change the order.

When a customized channel is ordered the customer will be notified whether Additional Engineering Charges apply. In such cases, the customer will be advised and given the opportunity to change the order.

The channel descriptions provided in 7.4 through 7.11 following, specify the characteristics of the basic channel and indicate whether the channel is provided between customer designated premises, between a customer designated premises and a Telephone Company hub where bridging or multiplexing functions are performed, between hubs, between a customer designated premises and a WATS Serving Office, or between a customer designated premises and a wire center equipped for Frame Relay Access Service.

- 7. Special Access Service (Cont'd)
 - 7.1 General (Cont'd)
 - 7.1.2 Service Descriptions (Cont'd)
 - (A) Information pertaining to the technical specifications packages indicates the transmission parameters that are available with each package. This information is displayed in matrices set forth in 15.2 following.
 - (B) Channel interfaces at each Point of Termination on a two-point service must be symmetrical or asymmetrical. On a multipoint service they must also be symmetrical or asymmetrical, but communications can only be provided between compatible channel interfaces. Only certain channel interfaces are compatible. These are set forth in 15.2 following, in a combination format.
 - (C) Only certain channel interface combinations are available with the predefined technical specifications packages. These are delineated in the Technical References set forth in (F) following. When a customized channel is requested, all channel interface combinations available with the specified type of service are available with the customized channel.
 - (D) The optional features and functions available with each type of Special Access Service are described in this section. The optional features and functions information also indicates with which technical specifications packages they are available. Such information is displayed in matrices set forth in 15.2 following with the optional feature or function listed down the left side and the technical specifications package listed across the top.

- 7. Special Access Service (Cont'd)
 - 7.1 General (Cont'd)
 - 7.1.2 Service Descriptions (Cont'd)
 - The Telephone Company will maintain services (E) installed prior to August 18, 1999, at their existing transmission specifications, provided such performance specifications do not exceed the standards listed in this provision. Those services exceeding the standards listed will be maintained at the performance levels specified in this tariff.
 - All services installed after August 18, 1999 will (F) conform to the transmission specifications standards contained in this tariff or in the following Technical References for each category of service:

Metallic Telegraph Grade Voice Grade Program Audio and associated Addendum Video Digital Data For 2.4,4.8,9.6&56.0 Kbps BellCore Pub 62310 For 19.2 Kbps For 64.0 Kbps High Capacity

Synchronous Optical GR-253-CORE For OC3, OC3c and OC12 GR-1374-CORE

TR-NPL-000336 TR-NPL-000336 TR-TSY-000335 PUB 41004, Table 4 TR-NPL-000337

TR-NPL-000338 TR-NWT-000341 (MDP-326-726) INC Bulletin CB-INC-100 AT&T PUB 62310 TR-INS-000342 TR-NPL-000054 PUB 62411 ANSI T1.105 ANSI T1.102

7.1.3 Service Configurations

> There are three types of service configurations over which Special Access Services are provided: two-point service, multipoint service and Synchronous Optical Channel Service.

- 7. Special Access Service (Cont'd)
 - 7.1 General (Cont'd)
 - 7.1.2 Service Descriptions (Cont'd)
 - (A) Two-Point Service

A two-point service connects two customer designated premises, either on a directly connected basis or through a hub where multiplexing functions are performed, or a customer designated premises and a wire center equipped for Frame Relay Access Service, or a customer designated premises and a WATS Serving Office (WSO).

7. Special Access Service (Cont'd)

- 7.1 General (Cont'd)
 - 7.1.3 <u>Service Configurations</u> (Cont'd)
 - (A) Two-Point Service (Cont'd)

Applicable rate elements are:

- Channel Terminations
- Channel Mileage (as applicable)
- Optional Features and Functions (when applicable)

A Special Access Surcharge, as set forth in 7.3 following, must be applicable.

Applicable rate elements are:

- Channel Terminations (applicable one (1) per CDP)
- Channel Mileage 2 Channel Mileage Terminations plus 1 section, Channel Mileage Facility per mile
- C-Type Conditioning Optional Feature

7. <u>Special Access Service</u> (Cont'd)

- 7.1 General (Cont'd)
 - 7.1.3 Service Configurations (Cont'd)
 - (A) RESERVED FOR FUTURE USE

- 7. Special Access Service (Cont'd)
 - 7.1 General (Cont'd)
 - 7.1.3 Service Configurations (Cont'd)
 - (B) Multipoint Service

Multipoint service connects three or more customer designated premises through one or more Telephone Company hubs. Only certain types of Special Access Service are provided as multipoint service. These are so designated in the descriptions for the appropriate channel.

The channel between hubs (i.e., bridging locations) on a multipoint service is a mid-link. There is no limitation on the number of mid-links available with a multipoint service. However, when more than three mid-links in tandem are provided the quality of the overall service must be degraded.

Multipoint service utilizing a customized technical specifications package, as set forth in 7.1.2 preceding and 15.2 following, will be provided when technically possible. If the Telephone Company determines that the requested characteristics for a multipoint service are not compatible, the customer will be advised and given the opportunity to change the order.

When ordering, the customer will specify the desired bridging hub(s).

Applicable Rate Elements are:

- Channel Terminations (one per customer designated premises)
- Channel Mileage (as applicable between the serving wire center for each customer designated premises and the hub and between hubs).
- Bridging
- Additional Optional Features and Functions (when applicable).

7. Special Access Service (Cont'd)

- 7.1 General (Cont'd)
 - 7.1.3 Service Configurations (Cont'd)
 - (B) Multipoint Service (Cont'd)

The Special Access Surcharge, as set forth in 7.3 following, must be applicable.

7. <u>Special Access Service</u> (Cont'd)

- 7.1 General (Cont'd)
 - 7.1.3 Service Configurations (Cont'd)
 - (C) Synchronous Optical Channel Service

A Synchronous Optical Channel Service connects two customer designated premises or a customer

designated premises and a wire center equipped for Add/Drop Multiplexing. The connection is provided via a high speed optical carrier communications path delivering an optical handoff.

Applicable rate elements are:

- Channel Terminations
- Channel Mileage (where applicable)
- Optional Features and Functions

7. <u>Special Access Service</u> (Cont'd)

- 7.1 General (Cont'd)
 - 7.1.3 <u>Service Configurations</u> (Cont'd)
 - (C) RESERVED FOR FUTURE USE

7. Special Access Service (Cont'd)

- 7.1 General (Cont'd)
 - 7.1.4 Alternate Use

Alternate Use occurs when a service is arranged by the Telephone Company so that the customer can select different types of transmission at different times. A customer must use a service in any privately beneficial manner. However, where technical or engineering changes are required to effectuate an alternate use, the Telephone Company will make such special arrangements available on an individual case basis.

The arrangement required to transfer the service from one operation to the other (i.e., the transfer relay and control leads) will be rated and provided on an individual case basis and filed in Section 12. following, Specialized Service or Arrangements. The customer will pay the stated tariff rates for the Access Service rate elements for the service ordered [i.e., Channel Terminations, Channel Mileage (as applicable) and Optional Features and Functions (if any)].

7.1.5 Special Facilities Routing

A customer must request that the facilities used to provide Special Access Service be specially routed. The regulations, rates and charges for Special Facilities Routing (i.e., Avoidance, Diversity and Cable-Only) are set forth in Section 11. following.

7.1.6 Design Layout Report

At the request of the customer, the Telephone Company will provide to the customer the make-up of the facilities and services provided under this tariff as Special Access Service to aid the customer in designing its overall service. This information will be provided in the form of a Design Layout Report. The Design Layout Report will be provided to the customer at no charge, and will be reissued or updated whenever these facilities are materially changed.

7. Special Access Service (Cont'd)

- 7.1 General (Cont'd)
 - 7.1.7 Acceptance Testing

At no additional charge, the Telephone Company will, at the customer's request, cooperatively test the following at the time of installation:

- (A) For Voice Grade analog services, the acceptance test will include tests for loss, 3-tone slope, DC continuity, operational signaling, C-notched noise, and C-message noise when these parameters are applicable and specified in the order of service. Additionally, for Voice Grade services, a balance (improved loss) test will be made if the customer has ordered the improved loss optional feature.
- (B) For other analog services (i.e., Metallic, Telegraph, Program Audio, and Video) and for digital services (i.e., Digital Data and High Capacity), acceptance tests will include tests applicable to the service as specified by the customer in the order for service.

In addition to the above tests, Additional Cooperative Acceptance Testing for Voice Grade service to test other parameters, as described in 13.3.1(B) following, is available at the customer's request. All test results will be made available to the customer upon request.

7.1.8 Ordering Options and Conditions

Special Access Service is ordered under the Access Order provisions set forth in Section 5. preceding. Also included in that section are other charges which must be associated with ordering Special Access Service (e.g., Service Date Change Charges, Cancellation Charges, etc.).

7. Special Access Service (Cont'd)

7.2 Rate Regulations

This section contains the specific regulations governing the rates and charges that apply for Special Access.

7.2.1 Rate Categories

There are three basic rate categories which apply to Special Access Service:

- Channel Terminations (described in 7.2.1(A) following)
- Channel Mileage (described in 7.2.1(B) following)
- Optional Features and Functions (described in 7.2.1(C) following).
- (A) Channel Terminations

The Channel Termination rate category recovers the costs associated with the communications path between a customer designated premises and the serving wire center of that premises. Included as part of the Channel Termination is a standard channel interface arrangement which defines the technical characteristics associated with the type of facilities to which the access service is to be connected at the Point of Termination (POT) and the type of signaling capability, if any. The signaling capability is provided as an optional feature as set forth in (C) following.

For Synchronous Optical Channel Service the high speed optical communications path is between the Optical Line Termination (OLT) at the customer designated premises and the serving wire center of that premises.

One Channel Termination charge applies per customer designated premises at which the channel is terminated. This charge will apply even if the customer designated premises and the serving wire center are collocated in a Telephone Company building. For a Special Access Digital Data Service 56.0 or 64.0 Kbps Bit Rate or for a 1.544 Mbps or 44.736 Mbps High Capacity Service connecting a customer designated premises to a Public Packet Data Network Service as described in Section 16, following, there will be a charge for only one Channel Termination.

- 7. Special Access Service (Cont'd)
 - 7.2 Rate Regulations (Cont'd)
 - 7.2.1 Rate Categories (Cont'd)
 - (A) Channel Terminations (Cont'd)

For a 1.544 Mbps or 44.736 Mbps High Capacity Service or for an OC3/OC3c Synchronous Optical Channel Service connecting a customer designated premises to a DSL Access Service Connection Point as described in Section 8, following, there will be a charge for only one Channel Termination. For a Metallic Service connecting to a DSL Access Service Connection Point as described in Section 8, following, there will be a charge for two Channel Terminations for each DSL Access Service Connection function ordered.

For DS3 High Capacity Service, the Channel Termination rates are made up of the DS3 Capacity Interface rate and the DS3 Channel Installed rate. The Capacity Interface rate is dependent upon the capacity ordered (i.e., Capacity Interface of 1, 3, 6 or 12) and is applicable at each customer designated premises. The capacity ordered is the maximum number of DS3 services that can be terminated on a given service at the customer designated premises (e.g., a capacity of 3 can terminate 1, 2, or 3 DS3 services). One DS3 Channel Installed rate applies per customer designated premises at which the channel is terminated for each DS3 channel that is ordered. These charges will apply even if the customer designated premises and the serving wire center are collocated in a Telephone Company building.

- 7. Special Access Service (Cont'd)
 - 7.2 Rate Regulations (Cont'd)
 - 7.2.1 Rate Categories (Cont'd)
 - (B) Channel Mileage

The Channel Mileage rate category recovers the costs associated with the end office equipment and the transmission facilities between the serving wire centers associated with two customer designated premises, between a serving wire center associated with a customer designated premises and a Telephone Company hub, between two Telephone Company hubs, between a serving wire center associated with a customer designated premises and a wire center equipped for Add/Drop Multiplexing (ADM) or between two ADM equipped wire centers. Channel Mileage rates are made up of the Channel Mileage Facility rate and the Channel Mileage Termination rate.

(1) Channel Mileage Facility

The Channel Mileage Facility rate recovers the per mile cost for the transmission path which extends between the Telephone Company serving wire centers and/or hub(s) or between the Telephone Company serving wire center and another wire center equipped for Frame Relay Access Service.

The Synchronous Optical Channel Service Channel Mileage Facility provides high speed transmission facilities between the Telephone Company serving wire centers or between a Telephone Company serving wire center and another wire center equipped for Add/Drop Multiplexing (ADM) or between two ADM equipped wire centers.

(2) Channel Mileage Termination

The Channel Mileage Termination rate recovers the cost for end office equipment associated with terminating the facility (i.e., basic circuit equipment and terminations at serving wire centers and hubs). The Channel Mileage Termination rate will apply at the serving wire center(s) for each customer designated premises and Telephone Company hub where the channel is terminated. If the Channel Mileage is between Telephone Company bridging hubs, the Channel Mileage Termination rate will apply per Telephone

- 7. Special Access Service (Cont'd)
 - 7.2 Rate Regulations (Cont'd)
 - 7.2.1 Rate Categories (Cont'd)
 - (B) Channel Mileage (Cont'd)
 - (2) Channel Mileage Termination (Cont d)

Company designated hub. If the Channel Mileage is between the serving wire center for a customer designated premises and a WATS Serving Office, the Channel Mileage Termination rate will apply at both the serving wire center associated with the customer designated premises and the WATS Serving Office. If the Channel Mileage is between the serving wire center for a customer designated premises and another wire center equipped for Frame Relay Access Service, the Channel Mileage Termination Rate will apply only at the serving wire center for the customer designated premises.

If the Channel Mileage for Synchronous Optical Channel Service is between the serving wire center for a customer designated premises and a wire center equipped for Add/Drop Multiplexing, the Channel Mileage Termination Rate will apply at both the serving wire center associated with the Customer Designated Premises and the wire center equipped for Add/Drop Multiplexing. If the Channel Mileage is between two wire centers equipped for Add/Drop Multiplexing, the Channel Mileage Termination rate will apply at both wire centers equipped for Add/Drop Multiplexing.

When the Channel Mileage Facility is zero (i.e., collocated serving wire centers), neither the Channel Mileage Facility rate nor the Channel Mileage Termination rate will apply.

- 7. Special Access Service (Cont'd)
 - 7.2 Rate Regulations (Cont'd)
 - 7.2.1 Rate Categories (Cont'd)
 - (C) Optional Features and Functions

The Optional Features and Functions rate category recovers the costs associated with optional features and functions which must be added to a Special Access Service to improve its quality or utility to meet specific communications requirements. These are not necessarily identifiable with specific equipment, but rather represent the end result in terms of performance characteristics which must be obtained. These characteristics must be obtained by using various combinations of equipment. Although the equipment necessary to perform a specified function must be installed at various locations along the path of the service, they will be charged for as a single rate element.

Examples of Optional Features and Functions that are available include, but are not limited to, the following:

- Signaling Capability
- Hubbing Functions
- Conditioning
- Transfer Arrangements

Descriptions for each of the available Optional Features and Functions are set forth in 7.4 through 7.11 following.

A hub is a Telephone Company designated serving wire center at which bridging or multiplexing functions are performed. The bridging functions performed are to connect three or more customer designated premises in a multipoint arrangement. The multiplexing functions are to channelize analog or digital facilities to individual services requiring a lower capacity or bandwidth.

The Telephone Company identifies serving wire centers, hub locations, hub level (i.e., Hub, Terminus Hub, Intermediate Hub, or Super-Intermediate Hub) and the type of bridging or multiplexing functions available. Additionally, subtending wire centers are identified for Intermediate and Super-Intermediate Hubs.

7. Special Access Service (Cont'd)

- 7.2 Rate Regulations (Cont'd)
 - 7.2.2 Types of Rates and Charges

There are three types of rates and charges. These are monthly rates, daily rates and nonrecurring charges. The rates and charges are described as follows:

(A) Monthly Rates

Monthly rates are recurring rates that apply each month or fraction thereof that a Special Access Service is provided. For billing purposes, each month is considered to have 30 days.

(B) Daily Rates

Daily rates are recurring rates that apply to each 24 hour period or fraction thereof that a Program Audio or Video Special Access Service is provided for part-time use. For purposes of applying daily rates, the 24 hour period is not limited to a calendar day.

Part-time Video or Program Audio Service provided within a consecutive 30 day period will be charged the daily rate, not to exceed the monthly rate. For each day or partial day after a consecutive 30 day period of service, a charge equal to 1/30th of the monthly rate shall apply.

- 7. Special Access Service (Cont'd)
 - 7.2 Rate Regulations (Cont'd)
 - 7.2.2 Types of Rates and Charges (Cont'd)
 - (C) Nonrecurring Charges

Nonrecurring charges are one-time charges that apply for specific work activity (i.e., installation or change to an existing service). The types of nonrecurring charges that apply for Special Access Service are: installation of service, installation of optional features and functions, and service rearrangements. These charges are in addition to the Access Order Charge as specified in 17.4.1 following.

(1) Installation of Service

Nonrecurring charges apply to each service installed. The nonrecurring charges for the installation of service are set for each channel type as a nonrecurring charge for the Channel Termination.

(2) Installation of Optional Features and Functions

When optional features and functions are installed coincident with the initial installation of service, no separate nonrecurring charge is applicable. When optional features and functions are installed or changed subsequent to the installation of service, an Access Order Charge as specified in 17.4.1 following will apply per order.

- 7. Special Access Service (Cont'd)
 - 7.2 Rate Regulations (Cont'd)
 - 7.2.2 Types of Rates and Charges (Cont'd)
 - (C) Nonrecurring Charges (Cont'd)
 - (3) Service Rearrangements

Service rearrangements are changes to existing (installed) services which must be administrative only in nature, as set forth following, or that involve actual physical change to the service. Changes to pending orders are set forth in 5.4 preceding.

Changes in the physical location of the point of termination or customer designated premises are moves as set forth in 7.2.3 following.

Changes in the type of Service or Channel Termination which result in a change of the minimum period requirement will be treated as a discontinuance of the service and an installation of a new service.

Changes in ownership or transfer of responsibility from one customer to another will be treated as a discontinuance of the service and an installation of a new service. In the event the change in ownership or transfer of responsibility is as set forth in 2.1.2(A) preceding where there is no change in facilities or arrangements, the change will be treated as an administrative change.

- 7. Special Access Service (Cont'd)
 - 7.2 Rate Regulations (Cont'd)
 - 7.2.2 Types of Rates and Charges (Cont'd)
 - (C) Nonrecurring Charges (Cont'd)
 - (3) <u>Service Rearrangements</u> (Cont'd)

Administrative changes will be made without charge(s) to the customer. Administrative changes are as follows:

- Change of customer name,
- Change of customer or customer's end user premises address when the change of address is not a result of physical relocation of equipment,
- Change in billing data (name, address, or contact name or telephone number),
- Change of agency authorization,
- Change of customer circuit identification,
- Change of billing account number,
- Change of customer test line number,
- Change of customer or customer's end user contact name or telephone number, and
- Change of jurisdiction.

All other service rearrangements will be charged as follows:

- If the change involves the addition of other customer designated premises to an existing service, the nonrecurring charge for the channel termination rate element will apply. The charge(s) will apply only for the location(s) that is being added. The charge(s) will be in addition to an Access Order Charge as set forth in 17.4.1 following.

- 7. Special Access Service (Cont'd)
 - 7.2 Rate Regulations (Cont'd)
 - 7.2.2 Types of Rates and Charges (Cont'd)
 - (C) Nonrecurring Charges (Cont'd)
 - (3) Service Rearrangements (Cont'd)
 - If the change involves the addition of an optional feature or function (with the exception of the addition of Clear Channel Capability to an existing service), or if the change involves changing the type of signaling on a Voice Grade service, and for all other changes the Access Order Charge as set forth in 17.4.1 following will apply.
 - When the Clear Channel Capability optional feature is installed on an existing facility, the addition will be treated as a discontinuance and start of service and all associated non-recurring charges will apply.

7.2.3 Moves

A move involves a change in the physical location of one of the following:

- The Point of Termination at the customer's premises
- The customer's premises

The charges for the move are dependent on whether the move is to a new location within the same building or to a different building.

(A) Moves Within the Same Building

When the move is to a new location within the same building, the charge for the move will be an amount equal to one half of the nonrecurring (i.e., installation) charge for the service termination affected. There will be no change in the minimum period requirements. This charge is in addition to the Access Order Charge as specified in 17.4.1 following.

- 7. Special Access Service (Cont'd)
 - 7.2 Rate Regulations (Cont'd)
 - 7.2.3 Moves (Cont'd)
 - (B) Moves To a Different Building

Moves to a different building will be treated as a discontinuance and start of service and all associated nonrecurring charges will apply. New minimum period requirements will be established for the new services. The customer will also remain responsible for satisfying all outstanding minimum period charges for the discontinued service.

7.2.4 Minimum Periods

The minimum service period for all services except parttime Video and Program Audio services, DS3 High Capacity Service and Synchronous Optical Channel Service is one month and the full monthly rate will apply to the first month. Adjustments for the quantities of services established or discontinued in any billing period beyond the minimum period are as set forth in 2.4.1(F) preceding. The minimum service period for part-time Video and Program Audio services is a continuous 24-hour period, not limited to a calendar day. The minimum service period for DS3 High Capacity Service and Synchronous Optical Channel Service is twelve months.

7. Special Access Service (Cont'd)

- 7.2 Rate Regulations (Cont'd)
 - 7.2.5 Mileage Measurement

The mileage to be used to determine the monthly rate for the Channel Mileage Facility is calculated on the airline distance between the locations involved, i.e.,

- the serving wire centers associated with two customer designated premises,
- a serving wire center associated with a customer designated premises and a Telephone Company hub,
- a serving wire center associated with a customer designated premises and a wire center equipped for Frame Relay Access Service,
- two Telephone Company hubs,
- a serving wire center associated with a customer designated premises and a wire center equipped for Add/Drop Multiplexing,
- two wire centers equipped for Add/Drop Multiplexing,
- or between the serving wire center associated with a customer designated premises and a WATS Serving Office.

The serving wire center associated with a customer designated premises is the serving wire center from which this customer designated premises would normally obtain dial tone.

Mileage charges are shown with each channel type. To determine the rate to be billed, first compute the mileage using the V&H coordinates method, then multiply the resulting number of miles times the Channel Mileage Facility per mile rate, and add the Channel Mileage Termination rate for each termination. When the calculation results in a fraction of a mile, always round up to the next whole mile before determining the mileage and applying the rates. When more than one Telephone Company is involved in the provision of service, billing will be accomplished as set forth in 2.4.7 preceding.

7. Special Access Service (Cont'd)

- 7.2 Rate Regulations (Cont'd)
 - 7.2.5 Mileage Measurement (Cont'd)

When hubs are involved, mileage is computed and rates applied separately for each section of the Channel Mileage, i.e.,

- customer designated premises serving wire center to hub,
- hub to hub and/or
- hub to customer designated premises serving wire center.

However, when any service is routed through a hub for purposes other than customer specified bridging or multiplexing (e.g., the Telephone Company chooses to so route for test access purposes), rates will be applied only to the distance calculated between the serving wire centers associated with the customer designated premises.

See the service configuration example for multipoint service as set forth in 7.1.3(B) preceding.

When Add/Drop Multiplexing is offered in connection with Synchronous Optical Channel Service, mileage is computed and rates applied separately for each section of the Channel Mileage, i.e.,

- customer designated premises serving wire center to an Add/Drop Multiplexing (ADM) equipped wire center,
- ADM equipped wire center to ADM equipped wire center,
- ADM equipped wire center to a customer designated premises serving wire center.

7.2.6 Facility Hubs

A customer has the option of ordering Voice Grade service or High Capacity services (i.e., DS1, DS1C, DS2, DS3 or DS4) to a facility hub for channelizing to individual services requiring lower capacity facilities (e.g., Telegraph, Voice, Program Audio, etc.).

- 7. Special Access Service (Cont'd)
 - 7.2 Rate Regulations (Cont'd)
 - 7.2.6 Facility Hubs (Cont'd)

Different locations must be designated as hubs for different facility capacities, e.g., multiplexing from digital to digital must occur at one location while multiplexing from digital to analog must occur at a different location. When placing an Access Order the customer will specify the desired hub.

The Telephone Company identifies serving wire centers, hub locations, hub level (i.e., Hub, Terminus Hub, Intermediate Hub, or Super-Intermediate Hub) and the type of multiplexing functions available. Additionally, subtending wire centers are identified for Intermediate and Super-Intermediate Hubs.

Some of the types of multiplexing available include the following:

- from higher to lower bit rate
- from higher to lower bandwidth
- from high capacity to voice frequency channels.

Point to point services must be provided on channels of these services to a hub. The transmission performance for the point to point service provided between customer designated premises will be that of the lower capacity or bit rate. For example, when a 1.544 Mbps channel is multiplexed to voice frequency channels, the transmission performance of the channelized services will be Voice Grade, not High Capacity.

The Telephone Company will commence billing the monthly rate for the service to the hub on the date specified by the customer on the Access Order. Individual channels utilizing these services must be installed coincident with the installation of the service to the hub or must be ordered and/or installed at a later date, at the option of the customer. The customer will be billed for a Voice Grade or a High Capacity Channel Termination, Channel Mileage (when applicable), and the multiplexer at the time the service is installed. Individual service rates (by service type) will apply for a Channel Termination and additional Channel Mileage (as required) for each channelized service. These will be billed to the customer as each individual service is installed.

7. Special Access Service (Cont'd)

- 7.2 Rate Regulations (Cont'd)
 - 7.2.6 Facility Hubs (Cont'd)

Cascading multiplexing occurs when a High Capacity service is de-multiplexed to provide channels with a lesser capacity and one of the lesser capacity channels is further de-multiplexed. For example, a 6.312 Mbps High Capacity service is de-multiplexed to four DS1 channels and then one of the DS1 channels is further demultiplexed to 24 individual Voice Grade channels.

When cascading multiplexing is performed, whether in the same or a different hub, a charge for the additional multiplexing unit also applies. When cascading multiplexing is performed at different hubbing locations, Channel Mileage charges also apply between the hubs.

The Telephone Company will designate hubs for Program Audio and Video Services. Full-time or part-time service must be provided between customer designated premises or between a customer designated premises and a hub and billed accordingly at the monthly rates set forth in 17.3.5 and 17.3.6 following for a Channel Termination, Channel Mileage and Optional Features and Functions, as applicable. When the service is ordered to a hub, the customer must order full-time or part-time Video and Program Audio services as needed between that hub and additional customer designated premises. The rate elements required to provide the part-time service (i.e., Channel Termination, Channel Mileage and Optional Features and Functions, as applicable) will be billed at daily rates for the duration of the service requested.

- 7. Special Access Service (Cont'd)
 - 7.2 Rate Regulations (Cont'd)
 - 7.2.7 Mixed Use

Mixed use refers to a rate applicable when the customer orders High Capacity or Synchronous Optical Channel Service Special Access facilities between a customer designated premises and a Telephone Company hub or ADM equipped wire center where the Telephone Company performs multiplexing/de-multiplexing functions and the same customer then orders the derived channels as Special and Switched Access Services. Mixed use also applies when the customer orders Switched Access Service between a customer designated premises and an end office that is multiplexed at a Telephone Company hub or ADM equipped wire center and the same customer then orders the derived channels as Special and Switched Access Service. Rates and charges will apply for the existing facilities and new facilities as if the service were ordered as mixed use.

Except as noted above, the High Capacity or Synchronous Optical Channel Service facility will be ordered, provided and rated as Special Access Service (i.e., Channel Termination, Channel Mileage, as appropriate, Multiplexing, Customer Node, Customer Premises Port, and Add/Drop Multiplexing). The nonrecurring charge that applies when the mixed use facility is installed will be the nonrecurring charge associated with the appropriate Special Access High Capacity or Synchronous Optical Channel Service Channel Termination.

Rating as Special Access will continue until such time as the customer chooses to use a portion of the available capacity for Switched Access Service. Individual service (i.e., Switched or Special Access) nonrecurring charges will not apply to the individual channels of the mixed use facility.

When Special Access Service is provided utilizing a channel of the mixed use facility to a hub, High Capacity rates and charges will apply for the facility to the hub, as set forth preceding, and individual service rates and charges will apply from the hub to the customer designated premises.

7. Special Access Service (Cont'd)

- 7.2 Rate Regulations (Cont'd)
 - 7.2.7 Mixed Use (Cont'd)

The rates and charges that will apply to the portion from the hub to the customer designated premises will be dependent on the specific type of Special Access Service that is provided (e.g., Voice Grade, Telegraph, etc.). The applicable rates and charges will include a Channel Termination and Channel Mileage, if applicable. Rates and charges for optional features and functions associated with the service, if any, will apply for the appropriate channel type.

As each individual channel of a Special Access High Capacity Service is activated for Switched Access Service, the Special Access Channel Termination, Channel Mileage and Multiplexing rates will be reduced accordingly (e.g., 1/24th for a DS1 service, 1/672nd for a DS3 service).(M)

Similarly, as each individual channel of a Special Access Synchronous Optical Channel Service is activated for Switched Access Service, the Special Access Channel Termination, Channel Mileage, Customer Node, Customer Premises Port, and Add/Drop Multiplexing rates will be reduced accordingly (e.g., 1/2016th for an OC3 service, 1/8064th for an OC12 service).

If the Special Access charges for the mixed use facility are subject to Optional Rate Plan discounts (e.g., Term Discount Optional Rate Plan) as set forth in 7.2.8 following, the Special Access charges will be reduced to reflect mixed use before the Optional Rate Plan discounts are applied.

7. Special Access Service (Cont'd)

- 7.2 Rate Regulations (Cont'd)
 - 7.2.7 Mixed Use (Cont'd)

Switched Access Service rates and charges, as set forth in 17.2 following, will apply for each channel that is used to provide a Switched Access Service. The Switched Access Service Entrance Facility charge will be reduced by multiplying its rate by a rate reduction factor (i.e., the ratio of derived Switched Access Service channels to the total number of channels that can be derived). If the Telephone Company is providing Direct Trunked Transport, then the Direct Trunked Transport, Multiplexing, Customer Node, Customer Premises Port, and Add/Drop Multiplexing charges will be reduced by multiplying their respective rates by the rate reduction factor.(M)

The following table shows the total voice grade equivalents for each of the services that must be used for Mixed Use.

High Capacity or	DS3	DS1	Voice Grade
Synchronous Optical Channel Service	Quantities	Quantities	Equivalents
DS1	n/a	1	24
DS3	1	28	672
OC3	3	84	2,016
OC12	12	336	8,064

The customer must place an order for each individual Switched or Special Access Service utilizing the Mixed Use facilities and specify the channel assignment for each such service.

- 7. Special Access Service (Cont'd)
 - 7.2 Rate Regulations (Cont'd)
 - 7.2.8 Optional Rate Plans

There are two Optional Rate Plans: a High Capacity Optional Rate Plan and a Synchronous Optical Channel Service Optional Rate Plan.

(A) High Capacity Optional Rate Plans

There are two High Capacity Optional Rate plans: a Term Discount plan and a Capacity Discount plan.

The Term Discount plan applies to Special Access DS1 and DS3 High Capacity Service Channel Termination, Channel Mileage Facility and Channel Mileage Termination monthly rates, as set forth following. The current monthly rates for such services are reduced by a fixed percentage. The amount of the discount percentage differs based on the length of the service commitment period selected by the customer. The Term Discount percentages for High Capacity Service are as set forth in 17.3.8 following.

- 7. Special Access Service (Cont'd)
 - 7.2 Rate Regulations (Cont'd)
 - 7.2.8 Optional Rate Plans (Cont'd)
 - (A) High Capacity Optional Rate Plans (Cont'd)
 - Discounts for the Term Discount plan are only applied to High Capacity Service provided to a customer within the same state and LATA by the same Telephone Company.

Discounts for the Capacity Discount plan are only applied to Special Access DS3 High Capacity Service Channel Termination monthly rates as set forth in 17.3.8 following.

The Term Discount Optional Rate Plan is only available from those Telephone Companies listed in 17.3.10(A)(1) following.

The minimum service period on a monthly rate basis is one month for DS1 service and twelve months for DS3 service.

(1) Term Discounts

DS1 and DS3 High Capacity Special Access Service must be ordered at the customer's option on a monthly rate basis or for Term Discount periods of 36 months (3 years) or 60 months (5 years).

The minimum service period for all Term Discount plans is twelve months. The customer must specify the length of the service commitment period at the time the service is ordered.

For customers that subscribe to the Term Discount plan for 36 or 60 months, the Term Discount percentage as set forth in 17.3.8 following will be frozen from Company initiated decreases, for the entire discount period at the percent in effect at the beginning of the Term Discount period.

- 7. Special Access Service (Cont'd)
 - 7.2 Rate Regulations (Cont'd)
 - 7.2.8 Optional Rate Plans (Cont'd)
 - (A) High Capacity Optional Rate Plans (Cont'd)
 - (1) <u>Term Discounts</u> (Cont'd)

If a Term Discount Percentage increase occurs during the term of an existing Term Discount plan, the increased percentage will be applied automatically to the remainder of the current Term Discount period.

At the end of the Term Discount period, the customer must convert to month-to-month service or subscribe to a new Term Discount plan. If the customer does not make a choice by the end of the discount period, the rates will automatically convert to month-to-month service rates.

To be included in a Term Discount plan, all eligible High Capacity rate elements must be ordered for the same commitment term (i.e., all 36 months or all 60 months) and with the same service date. When additional capacity is subsequently added, it will be available only on a month-to-month basis unless the discount period of the entire service is upgraded.

Eligible DS1 or DS3 High Capacity rate elements are those Channel Terminations, Channel Mileage Facility and Channel Mileage Terminations provided to a customer within the same state and LATA by the same Telephone Company. As long as the number of DS1s or DS3s included in a Term Discount plan remains constant, customer requests to install and disconnect DS1 or DS3 services, including changes affecting different wire centers and/or customer designated premises, will not change the current Term Discount period or the minimum service period, and Discontinuance of Service charges as set forth in (3) following will not apply.

- 7. Special Access Service (Cont'd)
 - 7.2 Rate Regulations (Cont'd)
 - 7.2.8 Optional Rate Plans (Cont'd)
 - (A) High Capacity Optional Rate Plans (Cont'd)
 - (1) Term Discounts (Cont'd)
 - (a) Upgrades in Term Discounts

Services provided under monthly rates or Term Discount rates must be upgraded to a Term Discount plan at any time without incurring Channel Termination nonrecurring charges or discontinuance charges for existing services. The new Term Discount plan must meet or exceed the service term of the plan being upgraded. For example, a service with a 36 month commitment period must be upgraded to a new 36 month, or 60 month service period. The monthly rates will be those that are in effect at the time the service is upgraded. A new minimum service period applies to all High Capacity Service that is upgraded.

(b) Upgrades in Capacity (DS1 to DS3)

If the customer chooses to upgrade a service under the Term Discount rate plan to a higher capacity (i.e., DS1 to DS3), discontinuance charges will not apply, provided all the following conditions are met:

- the customer's order for the disconnect of the existing DS1 Service and the installation of the new DS3 Service are received at the same time and specifically reference the application of upgrade in capacity,
- the customer's disconnect order for the existing DS1 Service must reference the DS3 Service installation order,
- the new service has a total voice equivalent channel capacity greater than the total voice equivalent channel capacity of the service being discontinued and,

- 7. Special Access Service (Cont'd)
 - 7.2 Rate Regulations (Cont'd)
 - 7.2.8 Optional Rate Plans (Cont'd)
 - (A) High Capacity Optional Rate Plans (Cont'd)
 - (1) Term Discounts (Cont'd)
 - (b) <u>Upgrades in Capacity (DS1 to DS3)</u> (cont'd)
 - the new Term Discount period meets or exceeds the Term Discount period being discontinued.

A new minimum service period applies to all upgrades. Channel Termination nonrecurring charges for an equivalent channel capacity of the existing services being upgraded to the higher speed service will not be assessed. For example, 30 DS1 Services are being upgraded to DS3 Service. A capacity of 3 is installed at the customer's request. A total of 2 DS3 Channel rate elements will be installed without Channel Termination nonrecurring charges being assessed, as it will require 2 DS3 Channel rate elements to provide the equivalent channel capacity of the existing services. Channel Termination nonrecurring charges will not apply to the upgraded lower speed services placed on the higher speed service if requested at the same time as the upgrade request. Channel Termination nonrecurring charges will apply for capacity that exceeds the existing equivalent channel capacity.

Should the customer choose to upgrade either a portion of, or the entire DS1 Service under the Term Discount plan to a DS3 Service and move the service to a new customer location(s) within the same state and LATA, and when service is provided by the same telephone company, discontinuance charges will not apply.

- 7. Special Access Service (Cont'd)
 - 7.2 Rate Regulations (Cont'd)
 - 7.2.8 Optional Rate Plans (Cont'd)
 - (A) High Capacity Optional Rate Plans (Cont'd)
 - (1) Term Discounts (Cont'd)
 - (c) Discontinuance of Service

If the customer chooses to disconnect all or a portion of the service prior to the expiration of the Term Discount period, discontinuance charges will apply to the portion of the service being discontinued.

Should the customer choose to discontinue a Term Discount plan prior to the completion of the minimum service period, discontinuance charges will apply. Discontinuance charges equal to one-hundred percent of the total undiscounted monthly rates, less any amounts previously paid, will apply for the minimum service period. Additionally, discontinuance charges of fifteen percent for DS1 service, and fifty percent for DS3 service, of the total undiscounted monthly charges will apply to the remaining portion of the discount service term.

Should the customer choose to discontinue service ordered under a Term Discount plan after the minimum service period but before the completion of the discount period, discontinuance charges will apply. Discontinuance charges of fifteen percent for DS1 Service, and fifty percent for DS3 Service, of the total undiscounted monthly charges will apply to the remaining portion of the discount period. For example, a customer has a DS1 Service which it chooses to discontinue after 33 months into a 60-month service term. The discontinuance charge would be 0.15 times 27 months times the undiscounted monthly rates for that service.

- 7. Special Access Service (Cont'd)
 - 7.2 Rate Regulations (Cont'd)
 - 7.2.8 Optional Rate Plans (Cont'd)
 - (A) High Capacity Optional Rate Plans (Cont'd)
 - (2) DS3 Capacity Discounts

The DS3 Capacity Discount Plan offers discounted rates for capacities of 3, 6, and 12 High Capacity Systems. The DS3 Capacity Discount is only available to those customers that had this plan in place prior to August 18, 1999. Existing customers subscribing to this option must continue their current service for the duration of their term discount period. Any DS3 Capacity Discount Plan not associated with a Term Discount Plan will expire no later than August, 2002.

This plan is not available to customers requesting this option after August 10, 1999.

Capacity Discounts apply only to DS3 Channel Terminations (i.e., DS3 Capacity Interfaces and DS3 Channels are Installed). DS3 Capacity Discounts are available as part of, or separate from Term Discount plans. When a DS3 Capacity Discount Plan exists in conjunction with a Term Discount Plan, the DS3 Channel Terminations must all be under the same month-to-month rate or Term Discount Plan with the same service period and service date.

The Capacity Interface cannot be disconnected until all of the DS3 Channels installed are disconnected.

High Capacity Channel Mileage Facility and Channel Mileage Termination charges will apply as required Per DS3 Channel Installed. Capacity Discounts will not apply to these rate elements.

- 7. Special Access Service (Cont'd)
 - 7.2 Rate Regulations (Cont'd)
 - 7.2.8 Optional Rate Plans (Cont'd)
 - (A) High Capacity Optional Rate Plans (Cont'd)
 - (2) <u>DS3 Capacity Discounts</u> (Cont'd))

Capacity Discounts will only apply on DS3 Channel Terminations ordered between a serving wire center and customer location, over the same route. Channel Terminations associated with facilities provided between the same serving wire center and customer location via a second or alternate route will not be included as part of the same Capacity Discount plan as the primary route.

The minimum service period for all Capacity Discount plans is twelve months.

(a) <u>Conversion from DS3 Capacity Discounts</u> to Synchronous Optical Channel Service

Customers that subscribe to the DS3 Capacity Discount plan must convert to Synchronous Optical Channel Service (SOCS). Discontinuance charges will not apply if all the following conditions are met:

- the customer's order for the disconnect of the current DS3 service and order for the installation of SOCS are received by the telephone company at the same time and,

- 7. Special Access Service (Cont'd)
 - 7.2 Rate Regulations (Cont'd)
 - 7.2.8 Optional Rate Plans (Cont'd)
 - (A) High Capacity Optional Rate Plans (Cont'd)
 - (2) <u>DS3 Capacity Discounts</u> (Cont'd)
 - (a) Conversion from DS3 Capacity Discounts to Synchronous Optical Channel Service (Cont'd)
 - the customer's disconnect order for the existing DS3 Service must reference the new SOCS order,
 - the new service is provided between the same customer locations as the discontinued service,
 - the new service has a DS3 Capacity no larger than the Capacity Interface of the discount plan or plans being discontinued and,
 - the term discount period for any applicable DS3 Capacity Discount Plan with an associated Term Discount Plan must be reestablished or upgraded at the time of the conversion to SOCS.

- 7. Special Access Service (Cont'd)
 - 7.2 Rate Regulations (Cont'd)
 - 7.2.8 Optional Rate Plans (Cont'd)
 - (B) <u>Synchronous Optical Channel Service Optional Rate</u> <u>Plan</u>

The Synchronous Optical Channel Service Optional Rate Plan offers a Term Discount. The Term Discount applies to Channel Terminations, Channel Mileage and Optional Features and Functions monthly rates, as set forth following. The Term Discount percentages for the Synchronous Optical Channel Service Term Discount are as set forth in 17.3.11(D) following.

Discounts for the Synchronous Optical Channel Service Optional Rate Plan are only applied to Synchronous Optical Channel Service provided to a customer within the same state and LATA by the same Telephone Company.

OC3/OC3c and OC12 Synchronous Optical Channel Service must be ordered at the customer's option on a monthly rate basis or for Term Discount periods of 36 months (3 years) or 60 months (5 years).

The minimum service period for all term discount plans is twelve months. The customer must specify the length of the service commitment period at the time the service is ordered.

For customers that subscribe to the Term Discount plan for 36 or 60 months, the Term Discount percentage as set forth in 17.3.11(D) following will be frozen from Company initiated decreases, for the entire discount period at the percent in effect at the beginning of the Term Discount period.

If a Term Discount percentage increase occurs during the term of an existing Term Discount plan, the increased percentage will be applied automatically to the remainder of the current Term Discount period.

- 7. Special Access Service (Cont'd)
 - 7.2 Rate Regulations (Cont'd)
 - 7.2.8 Optional Rate Plans (Cont'd)
 - (B) <u>Synchronous Optical Channel Service Optional Rate</u> <u>Plan</u> (Cont'd)

At the end of the Term Discount period, the customer must convert to month-to-month service or subscribe to a new Term Discount plan. If the customer does not make a choice by the end of the discount period, the rates will automatically convert to month-to-month service rates. The minimum service period on a monthly rate basis is twelve months for Synchronous Optical Channel Service.

To be included in a Term Discount plan, all eligible Synchronous Optical Channel Service rate elements must be ordered for the same commitment term (i.e., all 36 months or all 60 months) and with the same service date. When additional capacity is subsequently added, it will be available only on a month-to-month basis unless the discount period of the entire service is upgraded.

Eligible OC3/OC3c or OC12 Synchronous Optical Channel Service rate elements are those Channel Terminations, Channel Mileage Facility, Channel Mileage Terminations, Customer Nodes, Customer Premises Ports and Central Office Ports provided to a customer within the same state and LATA by the same Telephone Company. As long as the number of OC3s, OC3cs or OC12s included in a Term

- Discount plan remains constant, customer requests
- to install and disconnect OC3, OC3c or OC12 services, including changes affecting different wire centers and/or customer designated premises, will not change the current Term Discount period or the minimum service period, and Discontinuance of Service charges as set forth in (3) following will not apply.

- 7. Special Access Service (Cont'd)
 - 7.2 Rate Regulations (Cont'd)
 - 7.2.8 Optional Rate Plans (Cont'd)
 - (B) <u>Synchronous Optical Channel Service Optional Rate</u> Plan (Cont'd)
 - (1) Upgrades in Term Discounts

Services provided under monthly rates or Term Discount rates must be upgraded to a Term Discount plan at any time without incurring nonrecurring charges or discontinuance charges for existing services. The new Term Discount plan must meet or exceed the service term of the plan being upgraded. For example, a service with a 36 month commitment period must be upgraded to a new 36 month, or 60 month service period. The monthly rates will be those that are in effect at the time the service is upgraded. A new minimum service period applies to all Synchronous Optical Channel Service that is upgraded.

(2) Upgrades in Capacity (OC3/OC3c to OC12)

If the customer chooses to upgrade a service under the Term Discount rate plan to a higher capacity (i.e., OC3/OC3c to OC12), discontinuance charges will not apply, provided all the following conditions are met:

- the customer's order for the disconnect of the existing OC3/OC3c Service and the installation of the new OC12 Service are received at the same time and specifically reference the application of upgrade in capacity,
- the customer's disconnect order for the existing OC3/OC3c Service must reference the OC12 Service installation order,
- the new service has a total channel capacity greater than the total channel capacity of the service being discontinued and,
- the new Term Discount period meets or exceeds the Term Discount period being discontinued.

- 7. Special Access Service (Cont'd)
 - 7.2 Rate Regulations (Cont'd)
 - 7.2.8 Optional Rate Plans (Cont'd)
 - (B) <u>Synchronous Optical Channel Service Optional Rate</u> <u>Plan</u> (Cont'd)
 - (2) Upgrades in Capacity (OC3/OC3c to OC12) (Cont'd)

A new minimum service period applies to all upgrades. Nonrecurring charges will not be assessed when an existing OC3/OC3c service is upgraded to an equivalent channel capacity at a higher speed.

Should the customer choose to upgrade either a portion of, or the entire OC3/OC3c Service under the Term Discount plan to an OC12 Service and move the service to a new customer location(s) within the same state and LATA, and when service is provided by the same telephone company, discontinuance charges will not apply.

- 7. Special Access Service (Cont'd)
 - 7.2 Rate Regulations (Cont'd)
 - 7.2.8 Optional Rate Plans (Cont'd)
 - (B) <u>Synchronous Optical Channel Service Optional Rate</u> <u>Plan</u> (Cont'd)
 - (3) Discontinuance of Service

If the customer chooses to disconnect all or a portion of the service prior to the expiration of the Term Discount period, discontinuance charges will apply to the portion of the service being discontinued.

Should the customer choose to discontinue a Term Discount plan prior to the completion of the minimum service period, discontinuance charges will apply. Discontinuance charges equal to one-hundred percent of the total undiscounted monthly rates, less any amounts previously paid, will apply for the minimum service period. Additionally, discontinuance charges of fifteen percent for OC3/OC3c service, and fifty percent for OC12 service, of the total undiscounted monthly charges will apply to the remaining portion of the discount service term.

Should the customer choose to discontinue service ordered under a Term Discount plan after the minimum service period but before the completion of the discount period, discontinuance charges will apply. Discontinuance charges of fifteen percent for OC3/OC3c Service, and fifty percent for OC12 Service, of the total undiscounted monthly charges will apply to the remaining portion of the discount period. For example, a customer has an OC3 Service which it chooses to discontinue after 33 months into a 60-month service term. The discontinuance charge would be 0.15 times 27 months times the undiscounted monthly rates for that service.

- 7. Special Access Service (Cont'd)
 - 7.3 Surcharge for Special Access Service
 - 7.3.1 General

Special Access Services provided under this tariff must be subject to the monthly Special Access Surcharge.

- 7.3.2 Application
 - (A) The Special Access Surcharge will apply to each interstate Special Access Service that terminates on an end user's PBX or other device, where through a function of the device, the Special Access Service interconnects to the local exchange network. Interconnection functions include, but are not limited to, wiring and software functions, bridging, switching or patching of calls or stations. The Surcharge will apply irrespective of whether the interconnection function is performed in equipment located at the customer's premises or in a Centrex CO-type switch.
 - (B) Special Access Service will be exempted from the Surcharge by the Telephone Company upon receipt of the customer's written certification for the following Special Access Service terminations:
 - an open-end termination in a Telephone Company switch of an FX line, including CCSA and CCSAequivalent ONALs; or
 - (2) an analog channel termination that is used for radio or television program transmission; or
 - (3) a termination used for TELEX service; or
 - (4) a termination that by the nature of its operating characteristics could not make use of Telephone Company common lines such as, terminations which are restricted through hardware or software; or

- 7. Special Access Service (Cont'd)
 - 7.3 Surcharge for Special Access Service (Cont'd)
 - 7.3.2 Application (Cont'd)
 - (B) (Cont'd)
 - (5) a termination that interconnects either directly or indirectly to the local exchange network where the usage is subject to Carrier Common Line charges such as, where the Special Access Service accesses only FGA and no local exchange lines, or Special Access Service between customer points of termination, or Special Access Service connecting CCSA or CCSA-type equipment (inter-machine trunks); or
 - (6) a termination that the customer certifies to the Telephone Company is not connected to a PBX or other device which interconnects the Special Access Service to a local exchange subscriber line.

7.3.3 Exemption of Special Access Service

- (A) Special Access Services which are terminated as set forth in 7.3.2 (B) preceding will be exempted from the Special Access Surcharge if the customer provides the Telephone Company with written exemption certification. The certification must be provided to the Telephone Company as follows:
 - at the time the Special Access Service is ordered or installed;
 - at such time as the service is reterminated to a device which does not interconnect the service to local exchange facilities; or
 - at such time as the service becomes associated with a Switched Access Service that is subject to Carrier Common Line Charges.

- 7. Special Access Service (Cont'd)
 - 7.3 Surcharge for Special Access Service (Cont'd)
 - 7.3.3 Exemption of Special Access Service (Cont'd)
 - (B) The exemption certification is to be provided by the customer ordering the service. The certification must be signed by the customer or authorized representative and include the category of exemption, as set forth in 7.3.2 (B) preceding, for each termination, and the date which the exemption is effective.
 - (C) The customer shall also notify the Telephone Company when an exempted Special Access Service is changed or reterminated such that the exemption is no longer applicable.
 - (D) The Telephone Company will work cooperatively with the customer to resolve any questions regarding the exemption certification. In addition, the Telephone Company must withhold exemption of the service until the questions are resolved.

7.3.4 Rate Regulations

(A) The surcharge will apply as set forth in 7.3.2(A) preceding, except that a surcharge will be assessed on a per voice grade equivalent basis for Special Access Services derived from High Capacity Special Access Services as illustrated in the following example:

Special Access Service	Voice Grade Equivalent		Surcharge	Monthly Charge
DS1	24	Х	\$25 =	\$600.00

The preceding example illustrates the maximum number of surcharges applicable to a DS1. If the customer claims exemption(s) as set forth in 7.3.3 preceding or, is not utilizing all available voice grade equivalents and has spare capacity, the number of surcharges would be reduced accordingly.

In the case of multipoint Special Access Services, one Special Access Surcharge will apply for each termination of a Special Access Channel at an end user's premises.

- 7. Special Access Service (Cont'd)
 - 7.3 Surcharge for Special Access Service (Cont'd)
 - 7.3.4 Rate Regulations (Cont'd)
 - (B) The Telephone Company will bill the appropriate Special Access Surcharge to the ordering customer for each interstate Special Access Service installed unless exemption certification is provided as set forth in 7.3.3 preceding.
 - (C) If a written certification is not received at the time the Special Access Service is obtained, the Surcharge will be applied. Exempt status will become effective on the certification date indicated by the customer, subject to the regulations set forth in (D) following.
 - (D) Crediting the Surcharge

The Telephone Company will cease billing the Special Access Surcharge when certification, as set forth in 7.3.3. preceding, is received. If the status of the Special Access Service was changed prior to receipt of the exemption certification, the Telephone Company will credit the customer's account, not to exceed ninety (90) days, based on the effective date of the change as specified by the customer in the letter of certification.

7. Special Access Service (Cont'd)

7.4 Metallic Service

7.4.1 Basic Channel Description

A Metallic channel is an unconditioned two-wire channel arranged to transmit direct current and capable of transmitting low speed varying signals at rates up to 30 baud. This channel is provided by metallic or equivalent facilities. Metallic channels are provided between customer designated premises or between a customer designated premises and a Telephone Company hub or hubs where bridging functions are performed. Interoffice metallic facilities will be limited in length to a total of five miles per channel.

Metallic Special Access Services are typically used for applications such as alarm, pilot wire protective relaying, and dc tripping protective relaying. These examples of applications are not intended to limit a customer's use of the channel nor to imply that the channel is limited to a particular use.

Rates and charges for Special Access Metallic Service are as set forth in 17.3.2 following.

7.4.2 <u>Technical Specifications Packages and Network Channel</u> Interfaces

Technical Specifications Packages are set forth in 15.2.1(A) following. Compatible network channel interfaces are set forth in 15.2.2(C)(1) following.

7.4.3 Optional Features and Functions

Central Office Bridging Capability

- (A) Three Premises Bridging Provision of tip-to-tip and ring-to-ring connection in a central office of a metallic pair to a third customer designated premises.
- (B) Series Bridging of up to 26 customer designated premises.

The table set forth in 15.2.1(A) following shows the technical specifications packages with which the optional features and functions are available.

- 7. Special Access Service (Cont'd)
 - 7.4 Metallic Service
 - 7.4.1 Basic Channel Description (Cont'd)
 - (C) DSL Access Service Connection
 - (1) The DSL Access Service Connection function provides for the interconnection of a customer's Ethernet-based local area network (LAN) with ADSL Access Service as described in Section 8.1, following and Technical Reference ANSI T1.413-1998, and with SDSL Access Service as described in Section 8.2, following. This function provides the ability to transmit data at speeds of up to 10 Mbps (i.e., 10BASE-T) or 100 Mbps (i.e., 100BASE-T) over distances no greater than 300 feet as specified in Technical Reference IEEE Std. 802.3, Part 3, Clause 14 for 10BASE-T and Clauses 21 and 29 for 100BASE-T.

Rates and charges for the 10BASE-T and 100BASE-T DSL Access Service Connection functions are as set forth in Section 17.3.2(C) (2), following. Each 10BASE-T function requires two unconditioned two-wire Metallic Service Channel Terminations to be terminated at the DSL Access Service Connection Point. Each 100BASE-T function requires two unconditioned two-wire Metallic Service Channel Terminations to be terminated at the DSL Access Service Connection Point.

7. Special Access Service (Cont'd)

7.5 Telegraph Grade Service

7.5.1 Basic Channel Description

Telegraph Grade channel is an unconditioned channel capable of transmitting binary signals at rates of 0-75 baud or 0-150 baud. This channel is furnished for half- duplex or duplex operation. Telegraph Grade channels are provided between customer designated premises or between a customer designated premises and a Telephone Company hub or hubs.

Telegraph Grade Special Access Services are typically Used for applications such as teletypewriter, telegraph grade control/remote metering, telegraph grade channel, telegraph grade extension, and telegraph grade entrance facilities. These examples of applications are not intended to limit a customer's use of the channel nor to imply that the channel is limited to a particular use.

Rates and charges for Special Access Telegraph Grade Service are as set forth in 17.3.3 following.

7.5.2 <u>Technical Specifications Packages and Network Channel</u> Interfaces

Technical Specifications Packages are set forth in 15.2.1(B) following. Compatible network channel interfaces are set forth in 15.2.2(C)(2) following.

7.5.3 Optional Features and Functions

Telegraph Bridging (two-wire and four-wire)

The table set forth in 15.2.1(B) following shows the technical specifications packages with which the optional features and functions are available.

7. Special Access Service (Cont'd)

7.6 Voice Grade Service

7.6.1 Basic Channel Description

A Voice Grade channel is a channel which provides voice frequency transmission capability in the nominal frequency range of 300 to 3000 Hz and must be terminated as two-wire or four-wire. Voice Grade channels are provided between customer designated premises, between a customer designated premises and a Telephone Company hub or hubs, or between a customer designated premises and a WATS Serving Office (WSO).

Voice Grade Special Access Services are typically used For voice and voiceband data applications. Typical examples of voice grade circuits are Foreign Exchange lines (station end only), multipoint private line, voice trunk type, twopoint voice grade data (one-way or simultaneous two-way), multipoint voice grade data, and voice grade telephoto or facsimile. These examples of applications are not intended to limit a customer's use of the channel nor to imply that the channel is limited to a particular use.

Rates and charges for Special Access Voice Grade Service are as set forth in 17.3.4 following.

7.6.2 <u>Technical Specifications Packages and Network Channel</u> Interfaces

Technical Specifications Packages are set forth in 15.2.1(C) following. Compatible network channel interfaces are set forth in 15.2.2(C)(3) following.

7.6.3 Optional Features and Functions

- (A) Central Office Bridging Capability
 - (1) Voice Bridging (two-wire and four-wire)
 - (2) Data Bridging (two-wire and four-wire)
 - (3) Telephoto Bridging (two-wire and four-wire)
 - (4) DATAPHONE Select-A-Station Bridging with sequential arrangement ports or addressable arrangement ports

- 7. Special Access Service (Cont'd)
 - 7.6 Voice Grade Service (Cont'd)
 - 7.6.3 Optional Features and Functions (Cont'd)
 - (A) Central Office Bridging Capability (Cont'd)
 - (5) Telemetry and Alarm Bridging

Split Band, Active Bridging Passive Bridging Summation, Active Bridging

The rates for these options are set forth in 17.3.4(C)(1)(e) following.

(B) Central Office Multiplexing

Voice to Telegraph Grade. An arrangement that converts a Voice Grade channel to Telegraph Grade channels using frequency division multiplexing.

The rate for this option is set forth in 17.3.4(C)(5) following.

- (C) Conditioning
- Conditioning provides more specific transmission characteristics for Voice Grade services. The rates for these options are set forth in 17.3.4(C) following.
- For two-point services, the parameters apply to each service as measured end-to-end. For multipoint services, the parameters apply as measured on each midlink or as measured on each end link. C-Type conditioning and Data Capability must be combined on the same service.

- 7. Special Access Service (Cont'd)
 - 7.6 Voice Grade Service (Cont'd)
 - 7.6.3 Optional Features and Functions (Cont'd)
 - (C) Conditioning (Cont'd)
 - (1) C-Type Conditioning

C-Type Conditioning is provided for the additional control of attenuation distortion and envelope delay distortion on data services.

(2) Improved Attenuation Distortion*

Improved Attenuation Distortion upgrades the frequency versus loss limits of the channel. This option is available only when ordered in combination with C-Type Conditioning.

(3) Improved Envelope Delay Distortion*

Improved Envelope Delay Distortion upgrades the frequency versus delay response limits of the channel. This option is available only when ordered in combination with C-Type Conditioning.

* Improved Attenuation Distortion and Improved Envelope Delay Distortion will continue to be provided to all customers who were provided with either or both of these optional features in conjunction with C-Type Conditioning prior to August 18, 1999.

Issued: May 23, 2002

- 7. Special Access Service (Cont'd)
 - 7.6 Voice Grade Service (Cont'd)
 - 7.6.3 Optional Features and Functions (Cont'd)
 - (C) Conditioning (Cont'd)
 - (4) Data Capability (D Conditioning)

Data Capability provides transmission characteristics suitable for data communications. Specifically, Data Capability provides for the control of Signal to C-Notched Noise Ratio and intermodulation distortion. It is available for two-point services or three-point multipoint services.

The rate for this option is set forth in 17.3.4(C)(2) following.

When a service equipped with Data Capability is used for voice communications, the quality of the voice transmission must not be satisfactory.

(5) <u>Telephoto Capability</u>

Telephoto Capability provides transmission characteristics suitable for telephotographic communications. Specifically, Telephoto Capability is provided for the control of attenuation distortion and envelope delay distortion on telephotographic services. The rate for this option is set forth in 17.3.4(C) (2) following.

(6) Sealing Current Conditioning

Sealing Current Conditioning is provided to help maintain continuity on dry metallic loops. It is usually associated with four-wire DA or NO type network channel interfaces.

7. Special Access Service (Cont'd)

- 7.6 Voice Grade Service (Cont'd)
 - 7.6.3 Optional Features and Functions (Cont'd)
 - (D) Customer Specified Premises Receive Level

This option allows the customer to specify the receive level at the Point of Termination. The level must be within a specific range on effective four-wire transmission. The rate for this option is set forth in 17.3.4(C)(4) following.

- (E) Improved Return Loss
 - (1) On Effective Four-Wire Transmission at Four-Wire Point of Termination (applicable to each two-wire port): Provides for a fixed 600 ohm impedance, variable level range and simplex reversal. Telephone Company equipment is required at the customer's premises where this option is ordered. The rate for this option is set forth in 17.3.4 (C) (3) following.
 - (2) On Effective Two-Wire Transmission at Two-Wire Point of Termination: Provides for more stringent Echo Control specifications. In order for this option to be applicable, the transmission path must be four-wire at one POT and two-wire at the other POT. Placement of Telephone Company equipment must be required at the customer's premises with the two-wire POT.The rate for this option is set forth in 17.3.4 (C) (3) following.

7. Special Access Service (Cont'd)

- 7.6 Voice Grade Service (Cont'd)
 - 7.6.3 Optional Features and Functions (Cont'd)
 - (F) Signaling Capability

Signaling Capability provides for the ability to transmit signals from one customer premises to another customer premises on the same service. The rate for this option is set forth in 17.3.4(C)(6) following.

The following network channel interfaces for Voice Grade service do not require signaling capability: AH, DA, DB, DD, DE, DS, NO, PR and TF.

The following network channel interfaces for Voice Grade service require signaling capability: AB, AC, CT, DX, DY, EA, EB, EC, EX, GO, GS, LA, LB, LC, LO, LR, LS, RV and SF. The signaling capability charge will not apply when used in the provision of WATS access service.

(G) Selective Signaling Arrangement

An arrangement that permits code selective ringing for up to ten codes on a multipoint service. The rate for this option is set forth in 17.3.4(C)(7) following.

- 7. Special Access Service (Cont'd)
 - 7.6 Voice Grade Service (Cont'd)
 - 7.6.3 Optional Features and Functions (Cont'd)
 - (H) Transfer Arrangement

An arrangement that affords the customer an additional measure of flexibility in the use of an access channel(s). The arrangement can be utilized to transfer a leg of a Special Access Service to another channel that terminates in either the same or a different customer premises. A key activated or dial-up control service is required to operate the transfer arrangement. A spare channel, if required, is not included as part of the option. The rate for this option is set forth in 17.3.4(C)(8) following.

(I) <u>Public Packet Switching Network (PPSN) Interface</u> Arrangement

An arrangement that provides the interface requirements that permit a Voice Grade service to interface with a Public Packet Switching Network packet switch located in a Telephone Company premises. The interface is compatible with X.25 and X.75 packet switching protocols as defined by the CCITT. This option is provided on an Individual Case Basis as set forth in 17.3.4 (C) (9) following.

(J) Four-Wire/Two-Wire Conversions

When a customer requests that an effective four-wire channel be terminated with a two-wire channel interface at the customer designated premises, a four-wire to two-wire conversion is required. The customer will be charged the four-wire Channel Termination rate as set forth in 17.3.4(A) following when an effective fourwire is specified in the order for service. The rate for the conversion is included as part of the basic four-wire Channel Termination rate.

7. Special Access Service (Cont'd)

- 7.6 Voice Grade Service (Cont'd)
 - 7.6.3 Optional Features and Functions (Cont'd)
 - (K) Improved Two-Wire Voice Transmission
 - (1) Loss Deviation

The maximum Loss Deviation of the 1004 Hz loss relative to the Expected Measured Loss (EML) is – 4.0 dB to +4.0 dB.

(2) Attenuation Distortion

The maximum Attenuation Distortion in the 404 to 280 Hz frequency band relative to loss at 1004 Hz is -2.0 dB to +6.0 dB.

(3) <u>C-Message Noise</u>

The maximum C-Message Noise for the transmission path at the route miles listed is less than:

Route Miles	<u>C-Message Noise</u>
less than 50	35 dBrnco
51 to 100	37 dBrnco
101 to 200	40 dBrnco
201 to 400	43 dBrnco
401 to 1000	45 dBrnco

(4) <u>Return Loss</u>

The Return Loss, expressed as Echo Return Loss (ERL) and Singing Return Loss (SRL), is equal to or greater than:

ERL	13.0	dB
SRL	6.0	dB

The rate for the provision of Improved Two-Wire Voice Transmission is included as part of the basic Channel Termination rate.

7. Special Access Service (Cont'd)

7.7 Program Audio Service

7.7.1 Basic Channel Description

A Program Audio channel is a channel with bandwidth measured in Hz for the transmission of a complex signal voltage. The actual bandwidth is a function of the channel interface selected by the customer. Only one-way transmission is provided. Program Audio channels are provided between customer designated premises or between a customer designated premises and a Telephone Company hub or hubs.

Program Audio Special Access services are typically used in full-time and part-time applications for radio broadcasting, noncommercial educational audio, and wired music. These examples of applications are not intended to limit a customer's use of the channel nor to imply that the channel is limited to a particular use.

Rates and charges for Special Access Program Audio Service are as set forth in 17.3.5 following.

7.7.2 <u>Technical Specifications Packages and Network Channel</u> Interfaces

Technical Specifications Packages are set forth in 15.2.1(D) following. Compatible network channel interfaces are set forth in 15.2.2(C)(4) following.

7.7.3 Optional Features and Functions

(A) Central Office Bridging Capability

Distribution Amplifier

(B) Gain Conditioning

Control of 1004 Hz AML at initiation of service to 0 dB $_{\rm .}$ 0.5 dB.

7. Special Access Service (Cont'd)

- 7.7 Program Audio Service (Cont'd)
 - 7.7.3 Optional Features and Functions (Cont'd)
 - (C) Stereo

Provision of a pair of gain/phase equalized channels for stereo applications. (An additional Program Audio channel must be ordered separately.)

The table set forth in 15.2.1(D) following shows the technical specifications packages with which the optional features and functions are available.

7. Special Access Service (Cont'd)

- 7.8 Video Service
 - 7.8.1 Basic Channel Description

A Video channel is a channel with one-way transmission capability for a standard 525 line/60 field monochrome, or National Television Systems Committee color, video signal and one or two associated 5 or 15 kHz audio signal(s). The associated audio signal(s) must be either diplexed or provided as one or two separate channels. The provision and the bandwidth of the associated audio signal(s) is a function of the channel interface selected by the customer. Video channels are provided between customer designated premises or between a customer designated premises and a Telephone Company hub or hubs.

Rates and charges for Special Access Video Service are as set forth in 17.3.6 following.

7.8.2 <u>Technical Specifications Packages and Network Channel</u> Interfaces

Technical Specifications Packages are set forth in 15.2.1(E) following. Compatible network channel interfaces are set forth in 15.2.2(C)(5) following.

The following network channel interfaces (NCIs) define the bandwidth and the provision of the audio signal(s) associated with a Video channel:

NCI	Audio Bandwidth	Provision
2TV6-1 2TV6-2 2TV7-1 2TV7-2 4TV6-5 4TV6-15 4TV7-5 4TV7-15 6TV6-5 6TV6-15 6TV7-5	15kHz 15kHz 15kHz 15kHz 5kHz 15kHz 5kHz 15kHz 5kHz 15kHz 5kHz	1 Channel, diplexed 2 Channels, diplexed 1 Channel, diplexed 2 Channels, diplexed 1 Channel, separate 1 Channel, separate 1 Channel, separate 2 Channels, separate 2 Channels, separate 2 Channels, separate
6TV7-15	15kHz	2 Channels, separate

7. Special Access Service (Cont'd)

7.9 Digital Data Service

7.9.1 Basic Channel Description

A Digital Data channel is a channel for duplex four-wire transmission of synchronous serial data at the rate of 2.4, 4.8, 9.6, 19.2, 56.0 or 64.0* Kbps. The actual bit rate is a function of the channel interface selected by the customer. The channel provides a synchronous service with timing provided by the Telephone Company through the Telephone Company's facilities to the customer in the received bit stream. Digital Data channels are provided as either hubbed or non-hubbed services between customer designated premises or between a customer designated premises and a Telephone Company hub or hubs. The hubs providing hubbed digital service and the wire centers providing non-hubbed digital service are identified by The Telephone Company

The customer must provide the Channel Service Unit-type equipment or other Network Channel Terminating Equipment associated with the Digital Data channel at the customer premises.

The Telephone Company will provide a channel capable of meeting a monthly average performance equal to or greater than 99.875% error-free seconds (if provided through a Digital Data hub) while the channel is in service, if it is measured through a CSU equivalent which is designed, manufactured, and maintained to conform with the specifications contained in Technical Reference PUB 62310.

Rates and charges for Special Access Digital Data Service are as set forth in 17.3.7 following.

7.9.2 <u>Technical Specifications Packages and Network Channel</u> Interfaces

Technical Specifications Packages are set forth in 15.2.1(F) following. Compatible channel interfaces are set forth in 15.2.2(C)(6) following.

* When 64.0 Kbps service is multiplexed on a DS1 High Capacity service, the DS1 must be equipped to provide Clear Channel Capability.

7. Special Access Service (Cont'd)

- 7.9 Digital Data Service (Cont'd)
 - 7.9.2 <u>Technical Specifications Packages and Network Channel</u> Interfaces (Cont'd)

The following network channel interfaces (NCIs) define the bit rates that are available for a Digital Data channel:

NCI	Bit Rate
DU-24	2.4 Kbps
DU-48	4.8 Kbps
DU-96	9.6 Kbps
DU-19	19.2 Kbps
DU-56	56.0 Kbps
DU-64	64.0 Kbps

7.9.3 Optional Features and Functions

The Optional Features and Functions described in (A), (B), and (C) following are only available where Digital Data Service is provided via a hub. The Optional Features and Functions described in (D) following are available where Digital Data Service is provided on a non-hubbed basis.

(A) Central Office Bridging Capability

Bridging is not available on a 64.0 Kbps channel.

(B) Transfer Arrangement

An arrangement that affords the customer an additional measure of protection and/or flexibility in the use of their access channel(s) on a 1xN basis. The arrangement can be utilized to transfer a leg of a Special Access Service to either a spare or working channel that terminates in either the same or a different customer designated premises. This arrangement is only available at a Telephone Company designated hub. A key activated or dial-up control service is required to operate the transfer arrangement. A spare channel, if required, is not included as a part of the option.

7. Special Access Service (Cont'd)

- 7.9 Digital Data Service (Cont'd)
 - 7.9.3 Optional Features and Functions (Cont'd)
 - (C) <u>Public Packet Switching Network (PPSN) Interface</u> Arrangement

An arrangement that provides the interface requirements that permit a Digital Data Service to interface with a Public Packet Switching Network packet switch located in a Telephone Company premises. The interface is compatible with X.25 and X.75 packet switching protocols as defined by the CCITT.

The table set forth in 15.2.1(F) following shows the technical specifications packages with which the optional features and functions are available.

(D) Public Packet Data Service Interface Arrangement

An arrangement that provides for the interface requirements that permit a Digital Data Service to interface with a Public Packet Data switch located in a Telephone Company premises. The interface is compatible with Frame Relay packet switching protocols. The interface is only available for 56.0 kbps and 64.0 kbps rates.

The table set forth in 15.2.1(F) following shows the technical specifications packages with which the optional features and functions are available.

7. Special Access Service (Cont'd)

7.10 High Capacity Service

7.10.1 Basic Channel Description

A High Capacity channel is a channel for the transmission of nominal 64.0 Kbps* or 1.544, 3.152, 6.312, 44.736, or 274.176 Mbps isochronous serial data. The actual bit rate is a function of the channel interface selected by the customer. High Capacity channels are provided between customer designated premises or between a customer designated premises and a Telephone Company hub or hubs, subject to the availability of facilities.

The customer must provide the Network Channel Terminating Equipment associated with the High Capacity channel at the customer's premises.

A channel with technical specifications package HC1 will be capable of an error-free second performance of 98.75% over a continuous 24 hour period as measured at the 1.544 Mbps rate through a CSU equivalent which is designed, manufactured, and maintained to conform with the specifications.

Rates and charges for Special Access High Capacity Service are as set forth in 17.3.8 following.

* Available only as a channel of a 1.544 Mbps facility to a Telephone Company Digital Data hub or as a cross connect of two 2.4, 4.8, 9.6, 56.0 or 64.0 Kbps channels of two 1.544 Mbps facilities to a Digital Data hub(s). The customer must provide system and channel assignment data.

7. Special Access Service (Cont'd)

- 7.10 High Capacity Service (Cont'd)
 - 7.10.2 <u>Technical Specifications Packages and Network Channel</u> Interfaces

Technical Specifications Packages are set forth in 15.2.1(G) following. Compatible channel interfaces are set forth in 15.2.2(C)(7) following.

The following network channel interfaces (NCIs) define the bit rates that are available for a High Capacity channel:

NCI	Bit	t Rate	2
DS-15*	1.544	Mbps	(DS1)
DS-27	274.176	Mbps	(DS4)
DS-31	3.152	Mbps	(DS1C)
DS-44	44.736	Mbps	(DS3)
DS-63	6.312	Mbps	(DS2)

* A 64.0 Kbps channel is available as a channel(s) of a 1.544 Mbps channel to a Telephone Company hub.

Issued: May 23, 2002

7. Special Access Service (Cont'd)

- 7.10 High Capacity Service (Cont'd)
 - 7.10.3 Optional Features and Functions
 - (A) Automatic Loop Transfer

The Automatic Loop Transfer provides protection on a lxN basis against failure of the facilities between a customer designated premises and the wire center serving that premises. Protection is furnished through the use of a switching arrangement that automatically switches to a spare channel line when a working line fails. The spare channel is not included as a part of the option. This option requires compatible equipment at both the serving wire center and the customer designated premises. The customer is responsible for providing the equipment at its designated premises.

(B) Transfer Arrangement

An arrangement that affords the customer an additional measure of flexibility in the use of their access channel(s). The arrangement can be utilized to transfer a leg of a Special Access Service to either a spare or working channel that terminates in either the same or a different customer designated premises. A key activated or dial-up control service is required to operate the transfer arrangement. A spare channel, if required, is not included as part of the option.

- 7. Special Access Service (Cont'd)
 - 7.10 High Capacity Service (Cont'd)
 - 7.10.3 Optional Features and Functions (Cont'd)
 - (C) Central Office Multiplexing
 - (1) DS4 to DS1

An arrangement that converts a 274.176 Mbps channel to 168 DS1 channels using digital time division multiplexing.

(2) DS3 to DS1

An arrangement that converts a 44.736 Mbps channel to 28 DS1 channels using digital time division multiplexing.

(3) DS2 to DS1

An arrangement that converts a 6.312 Mbps channel to four DS1 channels using digital time division multiplexing.

(4) DS1C to DS1

An arrangement that converts a 3.152 Mbps channel to two DS1 channels using digital time division multiplexing.

(5) DS1 to Voice

An arrangement that converts a 1.544 Mbps channel to 24 channels for use with Voice Grade Services. A channel(s) of this DS1 to the Hub can also be used for a Digital Data Service.

(6) DS1 to DS0

An arrangement that converts a 1.544 Mbps channel to 23 64.0 Kbps channels utilizing digital time division multiplexing.

- 7. Special Access Service (Cont'd)
 - 7.10 High Capacity Service (Cont'd)
 - 7.10.3 Optional Features and Functions (Cont'd)
 - (C) Central Office Multiplexing (Cont'd)
 - (7) DSO to Subrate

An arrangement that converts a 64.0 Kbps channel to subspeeds of up to twenty 2.4 Kbps, ten 4.8 Kbps, or five 9.6 Kbps channels using digital time division multiplexing.

The table set forth in 15.2.1(G) following shows the technical specifications packages with which the optional features and functions are available.

- (D) Clear Channel Capability (CCC)
 - (1) CCC is an arrangement that allows a customer to transport 1.536 Mbps information rate signals over a 1.544 Mbps High Capacity channel or over a 1.544 Mbps High Capacity channel derived from a multiplexed 44.736 Mbps High Capacity channel with no constraint on the quantity or sequence of one and zero bits. This arrangement requires the customer signal at the channel interface to conform to Bipolar with Eight Zero Substitution (B8ZS) line code.
 - (2) CCC is provided, subject to availability of facilities, on DS1/1.544 Mbps High Capacity channels between two customer designated premises and on multiplexed DS3/44.736 Mbps High Capacity channels or multiplexed DS1/1.544 Mbps High Capacity channels* between a Telephone Company hub office and a customer designated premises. The wire centers providing CCC are identified by the Telephone Company.
 - (3) The CCC optional feature must be ordered at the same time the High Capacity service is ordered or it must be ordered as an addition to an existing High Capacity Service. The customer must agree to out-of-service periods required to add this feature to an existing High Capacity Service. The charges for the CCC optional feature are as set forth in 7.2.2(C)(3) preceding.
- Available only on a DS1-to-Digital multiplexed configuration.

- 7. Special Access Service (Cont'd)
 - 7.10 <u>High Capacity Service</u> (Cont'd)
 - 7.10.3 Optional Features and Functions (Cont'd)
 - (E) Shared SONET Ring Interoffice Transport
 - (1)Shared SONET Ring Interoffice Transport (SSRIT) is a non-chargeable optional feature which provides interoffice transmission of a DS3 High Capacity Service over a SONET-based facility deployed in a ring configuration. Shared SONET Ring Interoffice Transport provides increased reliability and functionality using a self-healing ring topology designed to continually monitor service quality, detect any failure within the system, and automatically self-heal within 50 milliseconds around the point of failure by switching to a protect path to ensure the flow of services between locations within the self-healing ring.
 - (2) Shared SONET Ring Interoffice Transport is provided for the interoffice portion of DS3 High Capacity Service, subject to availability of SONET ring facilities. The wire centers offering Shared SONET Ring Interoffice Transport are identified by the Telephone Company.
 - (3) The Shared SONET Ring Interoffice Transport optional feature must be ordered at the same time the DS3 High Capacity service is ordered or it must be ordered as an addition to an existing DS3 High Capacity Service. The customer must agree to out-of-service periods required to add this feature to an existing DS3 High Capacity Service. The charges for the Shared SONET Ring Interoffice Transport optional feature are as set forth in 7.2.2. (C) (3) preceding.

- 7. Special Access Service (Cont'd)
 - 7.10 <u>High Capacity Service</u> (Cont'd)
 - 7.10.3 Optional Features and Functions (Cont'd)

(F) RESERVED FOR FUTURE USE

7. Special Access Service (Cont'd)

7.11 Synchronous Optical Channel Service

- 7.11.1 Basic Channel Description
 - A Synchronous Optical Channel Service channel provides dedicated transport utilizing Synchronous Optical Network (SONET) transmission standards. Synchronous Optical Channel Service provides optical network capability to customers requiring connections at transmission rates of 155.52 Mbps (OC3) and 622.08 Mbps (OC12). Synchronous Optical Channel Service is provided between two customer designated premises (CDP) through one or more Telephone Company wire centers or between a CDP and a wire center equipped for Add/Drop Multiplexing (ADM). In addition, customers at an ADM equipped wire center must add or drop bandwidth capacity from the synchronous optical channel for delivery to a customer designated premises, WATS office, Public Packet Data Network Service, or another wire center.

Each channel will be configured with one working and one protect fiber pair within the same sheath between the CDP and the serving wire center of the CDP which provides redundancy to protect the customer's service. Should a failure occur, the SONET technology will automatically switch the customer's transmission to the dedicated protect fiber pair.

The customer must provide node and port equipment at the CDP which allows the high speed optical carrier channel to be converted to an electrical signal at a lower speed. The provision of such equipment by the customer is subject to compatibility with the Telephone Company's equipment in the serving wire center.

The OC3 channel is available in a non-concatenated format (OC3) which provides three individual signals. The OC3 channel is also available in a concatenated format (OC3c) which provides a single signal appropriate for data transmissions.

7. Special Access Service (Cont'd)

- 7.11 Synchronous Optical Channel Service (Contd)
 - 7.11.1 Basic Channel Description (Cont d)

A term discount is available for Synchronous Optical Channel Service rate elements and optional features and functions. The term discount period for any applicable DS3 Capacity Discount Plan with an associated Term Discount Plan must be reestablished or upgraded at the time of conversion to Synchronous Optical Channel Service. Section 7.2.8(B) preceding specifies the conditions under which a term discount is applicable.

Synchronous Optical Channel Service is available at most of the Telephone Company wire centers.

Rates and charges for Synchronous Optical Channel Service are as set forth in 17.3.11 following.

Any customer converting from an existing DS3 Capacity Discount Plan to Synchronous Optical Channel Service will not incur nonrecurring charges provided the conditions specified in 7.2.8(A)(2) preceding are met.

7. Special Access Service (Cont'd)

- 7.11 Synchronous Optical Channel Service (Cont'd)
 - 7.11.2 Network Channel Interfaces

Compatible channel interfaces for Synchronous Optical Channel Service are as set forth in 15.2.2(C)(8) following.

The following network channel interfaces (NCIs) define the bit rates that are available for a synchronous optical channel:

NCI	Bit Rate	
FCF-B	155.52 Mbps	(OC3, OC3c)
FCF-D	622.08 Mbps	(OC12)

7.11.3 Optional Features and Functions

(A) Customer Node

A Customer Node charge applies when the Telephone Company provides terminal equipment at the customer designated premises for termination of a Synchronous Optical Channel Service Channel Termination. The Customer Node charge is determined by the level of optical service (i.e., OC3, OC3c or OC12) delivered to the premises. Each Customer Node must be configured with one or more Customer Premises Ports.

Rates and charges for the Customer Node are as set forth in 17.3.11(E)(1) following.

7. Special Access Service (Cont'd)

- 7.11 Synchronous Optical Channel Service (Cont'd)
 - 7.11.3 Optional Features and Functions (Cont'd)
 - (B) Customer Premises Port

Customer Premises Port charges apply in conjunction with the Customer Node charge. Each Customer Premises Port provides the interface to derive a lower capacity service at the customer premises. The type and quantity of ports is determined by the customer and is based on the type of Customer Node selected and the number of DS1, DS3, STS-1 and/or OC3/OC3c channels ordered. Customer Premises Ports are available at the following speeds:

Customer Premises Port	Speed
OC3, OC3c	155.52 Mbps
STS-1	51.84 Mbps
DS3	44.736 Mbps
DS1	1.544 Mbps

Rates and charges for the Customer Premises Port are as set forth in 17.3.11(E)(2) following.

(C) Add/Drop Multiplexing

An Add/Drop Multiplexing Central Office Port charge applies to the interface provided at a Telephone Company wire center for the purpose of adding or dropping lower capacity services from Synchronous Optical Channel Service Channel Termination or Channel Mileage transport facilities. Central Office Ports are available at the following speeds:

Central Office Port	Speed
0C3, 0C3c	155.52 Mbps
DS3	44.736 Mbps
DS1	1.544 Mbps

The OC3/OC3c Central Office Port is only available with an Add/Drop Multiplexer operating at OC12.

- 7. Special Access Service (Cont'd)
 - 7.11 Synchronous Optical Channel Service (Cont'd)
 - 7.11.3 Optional Features and Functions (Cont'd)
 - (C) Add/Drop Multiplexing (Cont'd)

When an OC3 channel is derived from an OC12 service and is further demultiplexed to obtain DS3 service, a DS3 port charge will apply in addition to the OC3 port charge.

> When a DS3 channel is derived from an OC3 or OC12 service and is further de-multiplexed to obtain DS1 service, a DS3 to DS1 Multiplexing charge as set forth in 17.3.8(D)(1) will apply in addition to the DS3 port charge.

When a DS1 channel is derived from an OC3 service, a DS1 port charge will apply.

When a DS1 channel is further de-multiplexed to a lower level signal, a DS1 to Voice Grade Multiplexing charge as set forth in 17.3.8(D)(1) will also apply.

Rates and charges for the Central Office Port are as set forth in 17.3.11(E)(2) following.

- 7. Special Access Service (Cont'd)
 - 7.11 Synchronous Optical Channel Service (Cont'd)
 - 7.11.3 Optional Features and Functions (Cont'd)
 - (D) Shared SONET Ring Interoffice Transport
 - (1)Shared SONET Ring Interoffice Transport (SSRIT) is a non-chargeable optional feature which provides interoffice transmission of a Synchronous Optical Channel Service over a SONET-based facility deployed in a ring configuration. Shared SONET Ring Interoffice Transport provides increased reliability and functionality using a self-healing ring topology designed to continually monitor service quality, detect any failure within the system, and automatically self-heal within 50 milliseconds around the point of failure by switching to a protect path to ensure the flow of services between locations within the self-healing ring.
 - (2) Shared SONET Ring Interoffice Transport is provided for the interoffice portion of Synchronous Optical Channel Service, subject to availability of SONET ring facilities. The wire centers offering Shared SONET Ring Interoffice Transport are identified by the Telephone Company
 - (3) The Shared SONET Ring Interoffice Transport optional feature must be ordered at the same time the Synchronous Optical Channel Service is ordered or it must be ordered as an addition to an existing Synchronous Optical Channel Service. The customer must agree to out-of-service periods required to add this feature to an existing Synchronous Optical Channel Service. The charges for the Shared SONET Ring Interoffice Transport optional feature are as set forth in 7.2.2. (C) (3) preceding.

Issued: May 23, 2002

7. <u>Special Access Service</u> (Cont'd)

- 7.11 Synchronous Optical Channel Service (Cont'd)
 - 7.11.3 Optional Features and Functions (Cont'd)
 - (E) RESERVED FOR FUTURE USE

7. <u>Special Access Service</u> (Cont'd)

7.12 Individual Case Filings

Certain services set forth in Special Access Service, Section 7. are provided on an Individual Case Basis. Rates and charges for Special Access Service provided on an Individual Case Basis are set forth in 17.3.9 following.

8. Digital Subscriber Line Access Services

Digital Subscriber Line Access Services provide transmission services over local exchange service copper facilities that can be used for simultaneous voice and data communications. Service is provided, where available, between customer designated premises and designated Telephone Company Serving Wire Centers.

8.1 Asymmetric Digital Subscriber Line Access Service

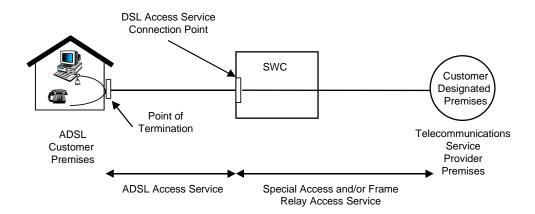
8.1.1 <u>General</u>

- Asymmetric Digital Subscriber Line (ADSL) Access Service enables data traffic generated by a customer-provided modem to be transported to a DSL Access Service Connection Point using the Telephone Company's local exchange service facilities. A DSL Access Service Connection Point is an interconnection point designated by the Telephone Company that aggregates data traffic from and to Telephone Company ADSL-equipped Serving Wire Centers (SWCs). The DSL Access Service Connection Point may be located within the operating territory of the Telephone Company or in the operating territory of another telephone company, provided both telephone companies agree to such an arrangement.
- When the DSL Access Service Connection Point is located within the Telephone Company's operating territory, the customer's ADSL Access Service must be connected to a telecommunications service provider's (TSP's) customer designated premises using either the Telephone Company's Special Access or Frame Relay Access Services.
- When the DSL Access Service Connection Point is located within the operating territory of another telephone company, the customer's ADSL Access Service must be connected to a TSP's customer designated premises using either equivalent frame relay access service provided by the distant telephone company, or a combination of DSL Extended Transport provided by the Telephone Company and equivalent special access service provided by the distant telephone company.

8. Digital Subscriber Line Access Services (Cont'd)

- 8.1 Asymmetric Digital Subscriber Line Access Service (Cont'd)
 - 8.1.1 <u>General</u> (Cont'd)

A generic view of how ADSL Access Service would be interconnected with a TSP's network is depicted in the figure following. In the first example, the customer's ADSLequipted Service Connection Point



8. Digital Subscriber Line Access Services (Cont'd)

- 8.1 Asymmetric Digital Subscriber Line Access Service (Cont'd)
 - 8.1.1 <u>General</u> (Cont'd)
 - If the DSL Access Service Connection Point is located outside the Telephone Company's operating territory, the ADSL Access Service customer orders ADSL Access Service pursuant to the provisions specified in this section. In order to connect its customer designated premises to the DSL Access Service Connection Point using special access service, the ADSL Access Service customer's TSP orders DSL Extended Transport from the Telephone Company as specified in this section and equivalent special access service from the distant telephone company.

8.1.2 Limitations

Unless otherwise specified in 8.1.6, following, ADSL Access Service is available at a maximum upstream speed of 512 kbps (i.e., from the customer's equipment up to the DSL Access Service Connection Point) and a maximum downstream speed of 1.544 Mbps

8. Digital Subscriber Line Access Services (Cont'd)

8.1 <u>Asymmetric Digital Subscriber Line Access Service</u> (Cont'd)

- 8.1.2 Limitations (Cont'd)
 - (from the DSL Access Service Connection Point down to the customer's equipment). These peak speeds are not guaranteed by the Telephone Company due to factors that may affect the actual speeds delivered, including the ADSL Access Service customer's distance from the Telephone Company Serving Wire Center, condition of the facilities, and any capacity limitations in the TSP's network design. The Telephone Company does not provide customer premises equipment (CPE) in conjunction with the ADSL Access Service offering. ASDL Access Service may not be used in conjunction with multi-point Special Access Service Configurations as described in Section 7.1.3, preceding.

ADSL Access Service will be furnished where suitable facilities exist as determined by the Telephone Company. The Telephone Company will identify its ADSL-equipped Serving Wire Centers, DSL Access Service Connection Point Serving Wire Centers, and, if applicable, DSL Transport Hub Serving Wire Centers.

ADSL Access Service will be provided over existing Telephone Company local exchange service lines. Rates and regulations for ADSL Access Service are in addition to any rates and regulations that apply for the associated local exchange service line provided under the terms and conditions in the Telephone Company's general and/or local exchange service tariffs. The Telephone Company will automatically disconnect ADSL Access Service when the associated local exchange service line is disconnected for any reason.

Rates and regulations for Special Access Service and Frame Relay Access Service provided under this tariff will apply for the access service(s) provided between the TSP's customer designated premises and the DSL Access Service Connection Point, as described in Section 7, preceding, and Section 16, following.

8. Digital Subscriber Line Access Services (Cont'd)

8.1 <u>Asymmetric Digital Subscriber Line Access Service</u> (Cont'd)

8.1.3 Undertaking of the Telephone Company

The Telephone Company will provide ADSL Access Service at rates and charges as set forth in Section 17.4.9(A) and/or 17.4.9(C), as follows:

- (A) The Telephone Company will determine if the associated local exchange service line is suitable for use with ADSL Access Service. Service will not be provided on lines that the Telephone Company determines are not suitable for ADSL Access Service or on lines that produce interference with other services provided by the Telephone Company.
- (B) The Telephone Company, after determining if the local exchange service line is suitable for ADSL Access Service, will notify the customer if any additional CPE is necessary to support ADSL Access Service.
- (C) The Telephone Company will provision and maintain ADSL Access Service from the DSL Access Service Connection Point to the Point of Termination at the ADSL Access Service customer's premises.
- (D) The Telephone Company will notify the ADSL Access Service customer's TSP when DSL Extended Transport, as described in 8.1.5(D), following, is required.

8. Digital Subscriber Line Access Services (Cont'd)

8.1 Asymmetric Digital Subscriber Line Access Service (Cont'd)

8.1.4 Obligations of the Customer

In addition to the regulations described in other sections of this tariff, the following provisions apply to ADSL Access Service:

The customer is responsible for providing the (A) Telephone Company with the necessary information to provision ADSL Access Service (e.g., customer name, telephone number and premises address; billing name and address when different from the customer name and premise address; its Internet Protocol (IP) address; and the contact name and telephone number of the TSP with which the customer's ADSL Access Service will interconnect).

- (B) The customer is responsible for providing and maintaining all required customer provided equipment (CPE), which is compatible with ADSL Access Service and complies with the standards specified in Technical Reference ANSI T1.413-1998, except as otherwise specified in 8.1.6, following.
- Where required, the ADSL Access Service (C) customer's TSP will order DSL Extended Transport from each Telephone Company designated DSL Transport Hub to its associated DSL Access Service Connection Point as described in 8.1.5(D), following.

8. Digital Subscriber Line Access Services (Cont'd))

8.1 <u>Asymmetric Digital Subscriber Line Access Service</u> (Cont'd)

8.1.5 Rate Regulations

- This section contains the regulations governing the rates and charges that apply for ADSL Access Service. Regulations governing the rates and charges for the Special Access and Frame Relay Access Services provided under this tariff used in conjunction with ADSL Access Service are as specified in Section 7, preceding, and Section 16, following.
 - (A) Minimum Period

The minimum period for which ADSL Access Service is provided to a customer and for which charges are applicable is one month.

(B) Moves

A move involves a change in the physical location of one of the following:

- The Point of Termination at the ADSL Access Service customer designated premises
- The ADSL Access Service customer designated premises

The provisions for moves of ADSL Access Service are the same as those described in Section 7.2.3, preceding, except that an Access Order Charge will not apply.

8. <u>Digital Subscriber Line Access Services</u> (Cont'd)

- 8.1 Asymmetric Digital Subscriber Line Access Service (Cont'd)
 - 8.1.5 Rate Regulations (Cont'd)
 - (C) Temporary Suspension of Service

When the associated local exchange service line over which ADSL Access Service is provided is temporarily suspended, the ADSL Access Service and one-half of the ADSL Line Charge monthly rate will be temporarily suspended for the time period that the associated local exchange service is suspended.

(D) DSL Extended Transport

The DSL Extended Transport is required when: 1) the Telephone Company providing ADSL Access Service locates its DSL Access Service Connection Point outside its operating territory in the operating territory of another telephone company and 2) the ADSL Access Service customer's TSP connects its customer designated premises to the DSL Access Service Connection Point using Special Access Service described in Section 7, preceding, or equivalent special access service provided by the distant telephone company.

DSL Extended Transport provides the TSP with a virtual circuit path capable of supporting a peak data speed of up to 1.544 Mbps between a Telephone Company-designated DSL Transport Hub and its associated DSL Access Service Connection Point location. The Telephone Company must designate at least one DSL Transport Hub SWC location within its operating territory when it locates a DSL Access Service Connection Point outside its operating territory. The DSL Transport Hub aggregates ADSL and/or SDSL Access Services data traffic within the operating territory of the Telephone Company providing the DSL Access Service.

Issued: May 23, 2002

8. <u>Digital Subscriber Line Access Services</u> (Cont'd)

- 8.1 <u>Asymmetric Digital Subscriber Line Access Service</u> (Cont'd)
 - 8.1.5 <u>Rate Regulations</u> (Cont'd)
 - (D) DSL Extended Transport (Cont'd)

DSL Extended Transport is used to transmit ADSL and/or SDSL data traffic. The TSP is responsible for determining and ordering the number of DSL Extended Transport virtual circuit paths it requires to meet its end users' data transmission needs. The TSP must place an order for at least one DSL Extended Transport virtual circuit path, where required, when it places the order for Special Access Service (or equivalent special access service) to connect its customer designated premises to the DSL Access Service Connection Point. An Access Order Charge applies per order for the installation of DSL Extended Transport.

DSL Extended Transport is only available between DSL Transport Hub SWC and DSL Access Service Connection Point SWC locations. The mileage to be used to determine the monthly charges for each DSL Extended Transport virtual circuit path is calculated using the airline distance between each DSL Transport Hub and its associated DSL Access Service Connection Point. To determine the applicable monthly charges, first compute the mileage using the V&H coordinates method. When the calculation results in a fraction of a mile, always round up to the next whole mile before determining the total mileage and applying the rates. Once the total mileage for each path is determined, multiply the number of miles times the DSL Extended Transport per mile rates specified in Section 17.4.9(F), following.

8. <u>Digital Subscriber Line Access Services</u> (Cont'd)

8.1 <u>Asymmetric Digital Subscriber Line Access Service</u> (Cont'd)

8.1.5 Rate Regulations (Cont'd)

(D) DSL Extended Transport (Cont'd)

Example:

- TSP orders two DSL Extended Transport paths between a DSL Transport Hub and the associated DSL Access Service Connection Point.
- Total mileage between the SWCs is calculated at 28.4 miles.

Monthly charges for DSL Extended Transport are determined as follows:

- Fractional mileage rounded up to the next whole mile equals 29 miles.
- First 25 miles x \$0.00 per mile equals \$0.00 per path.
- Next four miles x \$15.31 per mile equals \$61.24 per path.
- Total mileage charges for DSL Extended Transport in this example equal \$122.48 per month (i.e., \$61.24 x two paths).

8. Digital Subscriber Line Access Services (Cont'd)

- Asymmetric Digital Subscriber Line Access Service (Cont'd) 8.1
 - 8.1.5 Rate Regulations (Cont'd)
 - (E) Rate Categories

There are three types of rates and charges applicable to ADSL Access Service. These are a monthly rate, a nonrecurring charge and a network reconfiguration charge.

The monthly rate for the ADSL Line Charge applies each month or fraction thereof for each local exchange service line equipped with ADSL Access Service. The monthly rate for DSL Extended Transport applies each month or fraction thereof for each 1.544 Mbps virtual circuit path between the DSL Transport Hub and the associated DSL Access Service Connection Point.

A nonrecurring charge applies per local exchange service line for the installation of ADSL Access Service.

All changes to existing ADSL Access Service, (e.g., a change of TSP and restoral of the ADSL Access Service following a disconnect for non-payment of charges and/or a disconnect of the associated local exchange service in a non-reason, other than changes and/or a disconnect of the associated local exchange activities, will be treated as a discontinuance of the existing service and an installation of a new service. A nonrecurring installation charge will apply per ADSL Access Service line for this work activity.

A DSL Network Reconfiguration Charge applies

when the ADSL Access Service customer's TSP requests the Telephone Company to modify the Telephone Company's returns to 1, accommodate a change in the ADSL Access Service customer's existing IP address or 2) limit network to: 1) accommodate a change in the ADSL Access Service customer's existing IP address or 2) lim: the data speed delivered over the customer's existing ADSL Access Service line. This charge applies for each request per ADSL Access Service line. The Telephone Company will bill the DSL Network Reconfiguration Charge to the ADSL Access Service customer's TSP.

8. Digital Subscriber Line Access Services (Cont'd)

- 8.1 Asymmetric Digital Subscriber Line Access Service (Cont'd)
 - 8.1.5 <u>Rate Regulations</u> (Cont'd)
 - (E) <u>Rate Categories</u> (Cont'd)

The following administrative changes will be made without charge to the customer:

- Change of customer premises address when the change of address is not a result of a physical relocation of equipment,
- Change in billing data (name, address or contact name or telephone),
- Change of billing account number,
- Change of agency authorization that requires no changes to the Telephone Company's network,
- Change of customer contact name or telephone number, and
 - Change of jurisdiction.

Rates and charges for ADSL Access Service are as set forth in Section 17.4.9(A), following, or in Section 17.4.9(C), following, when the customer purchases ADSL Access Service under the DSL Access Services Discount Pricing Arrangement described in Section 8.3, following. The DSL Network Reconfiguration Charge is as set forth in Section 17.4.9(D), following. The rate for DSL Extended Transport is as set forth in Section 17.4.9(F), following.

8. Digital Subscriber Line Access Services (Cont'd)

8.2 Symmetric Digital Subscriber Line Access Service

8.2.1 General

Symmetric Digital Subscriber Line (SDSL) Access Service provides the customer the ability to transmit data to (upstream rate) and receive data from (downstream rate) a DSL Access Service Connection Point at the same speed using the Telephone Company's existing local exchange copper facilities. A DSL Access Service Connection Point is an interconnection point designated by the Telephone Company that aggregates data traffic from and to Telephone Company SDSL-equipped Serving Wire Centers (SWCs). The DSL Access Service Connection Point may be located within the operating territory of the Telephone Company or in the operating territory of another telephone company, provided both telephone companies agree to such an arrangement.

When the DSL Access Service Connection Point is located within the Telephone Company's operating territory, the customer's SDSL Access Service must be connected to a telecommunications service provider's (TSP's) customer designated premise using either the Telephone Company's Special Access or Frame Relay Access Services.

When the DSL Access Service Connection Point is located in the operating territory of another telephone company, the customer's SDSL Access Service must be connected to TSP's customer designated premises using either equivalent frame relay access service provided by the distant telephone company, or a combination of DSL Extended Transport provided by the Telephone Company and equivalent special access service provided by the distant telephone company.

8. Digital Subscriber Line Access Services (Cont'd)

- 8.2 Symmetric Digital Subscriber Line Access Service
 - 8.2.1 General (Cont'd)

SDSL Access Service is available as two service options, i.e., SDSL Voice-Data and SDSL Data-Only.

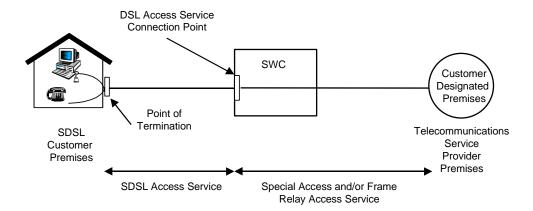
- (A) The SDSL Voice-Data option provides transmission of data signals at a peak data transmission speed of 768 kbps using the Telephone Company's existing local exchange service line. This option may be used for simultaneous voice and data communications.
- (B) The SDSL Data-Only option provides transmission of data signals at peak transmission speeds of 144 kbps or 768 kbps using the Telephone Company's existing local exchange copper facilities. This option does not provide the ability to transmit voice communications.

8. Digital Subscriber Line Access Services (Cont'd)

- 8.2 Symmetric Digital Subscriber Line Access Service (Cont'd)
 - 8.2.1 General (Cont'd)

A generic view of how SDSL Access Service would be interconnected with a TSP's network is depicted in the figure following. In the first example, the customer's SDSL-equipped Serving Wire Center and associated DSL Access Service Connection Point are located in the same office within the Telephone Company's operating territory. The SDSL Access Service customer orders SDSL Access Service pursuant to the provisions specified in this section. The SDSL Access Service customer's TSP orders Special Access Service and/or Frame Relay Access Service pursuant to the provisions specified in Section 7, preceding and Section 16,

SD:



8. Digital Subscriber Line Access Services (Cont'd)

- 8.2 Symmetric Digital Subscriber Line Access Service (Cont'd)
 - 8.2.1 <u>General</u> (Cont'd)

If the DSL Access Service Connection Point is located outside the Telephone Company's operating territory, the SDSL Access Service customer orders SDSL Access Service pursuant to the provisions specified in this section. In order to connect its customer designated premises to the DSL Access Service Connection Point using special access service, the SDSL Access Service customer's TSP orders DSL Extended Transport from the Telephone Company as specified in this section and equivalent special access service from the distant telephone company.

8. Digital Subscriber Line Access Services (Cont'd)

- 8.2 Symmetric Digital Subscriber Line Access Service (Cont'd)
 - 8.2.2 Limitations

SDSL Access Service is available as two service options as described above. Peak speeds are not guaranteed by the Telephone Company due to factors that may affect the actual speeds delivered, including the SDSL Access Service customer's distance from the Telephone Company Serving Wire Center, condition of the existing copper facilities, and any capacity limitations in the TSP's network design.

The Telephone Company does not provide customer premises equipment (CPE) in conjunction with the SDSL Access Service offering.

SDSL Access Service may not be used in conjunction with multi-point Special Access Service configurations as described in Section 7.1.3, preceding.

SDSL Access Service will be furnished where suitable facilities exist as determined by the Telephone Company. The Telephone Company will identify its SDSL-equipped Serving Wire Centers, DSL Access Service Connection Point Serving Wire Centers, and, if applicable, DSL Transport Hub Serving Wire Centers.

SDSL Access Service will be provided over existing Telephone Company local exchange service facilities. When the customer orders the SDSL Voice-Data option, the rates and regulations for SDSL Access Service are in addition to any rates and regulations that apply for the associated local exchange service line provided under the terms and conditions in the Telephone Company's general and/or local exchange service tariffs. The Telephone Company will automatically disconnect the SDSL Access Service Voice-Data option when the associated local exchange service line is disconnected for any reason.

8. Digital Subscriber Line Access Services (Cont'd)

- 8.2 Symmetric Digital Subscriber Line Access Service (Cont'd)
 - 8.2.2 <u>Limitations</u> (Cont'd)

Rates and regulations for Special Access Service and Frame Relay Access Service provided under this tariff will apply for the access service(s) provided between the TSP's customer designated premises and the DSL Access Service Connection Point, as described in Section 7, preceding, and Section 16, following.

8.2.3 Undertaking of the Telephone Company

The Telephone Company will provide SDSL Access Service at the rates and charges set forth in 17.4.9(B) and/or 17.4.9(C) as follows:

- (A) The Telephone Company will determine if the associated local exchange service line or copper facilities are suitable for use with the SDSL Access Service option ordered by the customer. Service will not be provided on facilities that the Telephone Company determines are not suitable for SDSL Access Service or on facilities that produce interference with other services provided by the Telephone Company.
- (B) The Telephone Company, after determining if the facilities are suitable for SDSL Access Service, will notify the customer if the customer's CPE is compatible with the equipment deployed in the Telephone Company's Serving Wire Center and if any additional CPE is necessary to support SDSL Access Service.
- (C) The Telephone Company will provision and maintain SDSL Access Service from the DSL Access Service Connection Point to the Point of Termination at the SDSL Access Service customer's premises.
- (D) The Telephone Company will notify the SDSL Access Service customer's TSP when DSL Extended Transport, as described in 8.2.5 (D), following, is required.

8. Digital Subscriber Line Access Services (Cont'd)

- 8.2 Symmetric Digital Subscriber Line Access Service (Cont'd)
 - 8.2.4 Obligations of the Customer

In addition to the regulations described in other sections of this tariff, the following provisions apply to SDSL Access Service:

- (A) The customer is responsible for providing the Telephone Company with the necessary information to provision SDSL Access Service (e.g., customer name, telephone number and premises address; billing name and address when different from the customer name and premises address; its Internet Protocol (IP) address; and the contact name and telephone number of the TSP with which the customer's SDSL Access Service will interconnect).
- (B) The customer is responsible for providing and maintaining all required customer provided equipment (CPE), which is compatible with SDSL Access Service.
- (C) Where required, the SDSL Access Service customer's TSP will order DSL Extended Transport from each Telephone Company designated DSL Transport Hub to its associated DSL Access Service Connection Point as described in 8.2.5 (D), following.

8. Digital Subscriber Line Access Services (Cont'd)

8.2 Symmetric Digital Subscriber Line Access Service (Cont'd)

8.2.5 Rate Regulation

This section contains the regulations governing the rates and charges that apply for SDSL Access Service. Regulations governing the rates and charges for the Special Access and Frame Relay Access Services provided under tariff used in conjunction with SDSL Access Service are as specified in Section 7, preceding, and Section 16, following.

(A) Minimum Period

The minimum period for which SDSL Access Service is provided to a customer and for which charges are applicable is one month.

(B) Moves

A move involves a change in the physical location of one of the following:

 The Point of Termination at the SDSL Access Service customer designated premises
 The SDSL Access Service customer designated premises

The provisions for moves of SDSL Access Service are the same as those described in 7.2.3, preceding, except that an Access Order Charge will not apply to move orders for the SDSL Access Service Voice-Data option.

(C) Temporary Suspension of Service

When the associated local exchange service line over which the SDSL Voice-Data option is provided is temporarily suspended, the SDSL Access Service and one-half of the SDSL Line Charge monthly rate will be temporarily suspended for the time period that the associated local exchange service is suspended.

8. Digital Subscriber Line Access Services (Cont'd)

- 8.2 Symmetric Digital Subscriber Line Access Service (Cont'd)
 - 8.2.5 Rate Regulations (Cont'd)
 - (D) DSL Extended Transport

DSL Extended Transport is required when: 1) the Telephone Company providing SDSL Access Service locates its DSL Access Service Connection Point outside its operating territory in the operating territory of another telephone company and 2) the SDSL Access Service customer's TSP connects its customer designated premises to the DSL Access Service Connection Point using Special Access Service described in Section 7, preceding, or equivalent special access service provided by the distant telephone company.

DSL Extended Transport provides the TSP with a virtual circuit path capable of supporting a peak data speed of up to 1.544 Mbps between a Telephone Company-designated DSL Transport Hub and its associated DSL Access Service Connection Point location. The Telephone Company must designate at least one DSL Transport Hub SWC location within its operating territory when it locates a DSL Access Service Connection Point outside its operating territory. The DSL Transport Hub aggregates ADSL and/or SDSL Access Services data traffic within the operating territory of the Telephone Company providing the DSL Access Service.

- 8. Digital Subscriber Line Access Services (Cont'd)
 - 8.2 Symmetric Digital Subscriber Line Access Service (Cont'd)
 - 8.2.5 <u>Rate Regulations</u> (Cont'd)
 - (D) DSL Extended Transport (Cont'd)

DSL Extended Transport is used to transmit ADSL and/or SDSL data traffic. The TSP is responsible for determining and ordering the number of DSL Extended Transport virtual circuit paths it requires to meet its end users' data transmission needs. The TSP must place an order for at least one DSL Extended Transport virtual circuit path, where required, when it places the order for Special Access Service (or equivalent special access service) to connect its customer designated premises to the DSL Access Service Connection Point. An Access Order Charge applies per order for the installation of DSL Extended Transport

DSL Extended Transport is only available between DSL Transport Hub SWC and DSL Access Service Connection Point SWC locations. The mileage to be used to determine the monthly charges for each DSL Extended Transport virtual circuit path is calculated using the airline distance between each DSL Transport Hub and its associated DSL Access Service Connection Point. To determine the applicable monthly charges, first compute the mileage using the V&H coordinates method. When the calculation results in a fraction of a mile, always round up to the next whole mile before determining the total mileage and applying the rates. Once the total mileage for each path is determined, multiply the number of miles times the DSL Extended Transport per mile rates specified in Section 17.4.9(F), following.

Issued: May 23, 2002

8. Digital Subscriber Line Access Services (Cont'd)

- 8.2 Symmetric Digital Subscriber Line Access Service (Cont'd)
 - 8.2.6 <u>Rate Regulations</u> (Cont'd)
 - (C) <u>DSL Extended Transport</u> (Cont'd)

Example:

- TSP orders two DSL Extended Transport paths between a DSL Transport Hub and the associated DSL Access Service Connection Point.
- Total mileage between the SWCs is calculated at 28.4 miles.

Monthly charges for DSL Extended Transport are determined as follows:

- Fractional mileage rounded up to the next whole mile equals 29 miles.
- First 25 miles x \$0.00 per mile equals \$0.00 per path.
- Next four miles x \$15.31 per mile equals \$61.24 per path.
- Total mileage charges for DSL Extended Transport in this example equal \$122.48 per month (i.e., \$61.24 x two paths).

8. Digital Subscriber Line Access Services (Cont'd)

8.2 Symmetric Digital Subscriber Line Access Service (Cont'd)

8.2.5 Rate Regulations (Cont'd)

(E) Rate Categories

There are three types of rates and charges applicable to SDSL Access Service. These are a monthly rate, a nonrecurring charge and a network reconfiguration charge.

- The monthly rate for the SDSL Line Charge applies each month or fraction thereof for each SDSL Voice-Data option and SDSL Data-Only option ordered by the customer. The monthly rate for DSL Extended Transport applies each month or fraction thereof for each 1.544 Mbps virtual circuit path between the DSL Transport Hub and the associated DSL Access Service Connection Point.
- A nonrecurring charge applies for each SDSL Voice-Data and SDSL Data-Only option ordered by the customer for the installation of SDSL Access Service.
- All changes to existing SDSL Access Service (e.g., a change of service option, change of service level speed, change of TSP, and restoral of the SDSL Access Service following a disconnect for non-payment of charges and/or a disconnect of the associated local exchange service line for any reason) other than changes involving DSL network reconfigurations and administrative activities, will be treated as a discontinuance of the existing service and an installation of a new service. A nonrecurring installation charge will apply per SDSL Access Service line for this work activity.
- A DSL Network Reconfiguration Charge applies when the SDSL Access Service customer's TSP requests the Telephone Company to modify the Telephone Company's network to: 1) accommodate a change in the SDSL Access Service customer's existing IP address or 2) limit the data speed delivered over the customer's existing SDSL Access Service line. This charge applies for each request per SDSL Access Service line. The Telephone Company will bill the DSL Network Reconfiguration Charge to the SDSL Access Service customer's TSP.

8. Digital Subscriber Line Access Services (Cont'd)

- 8.2 Symmetric Digital Subscriber Line Access Service (Cont'd)
 - 8.2.5 Rate Regulations (Cont'd)
 - (E) Rate Categories (Cont'd)

The following administrative changes will be made without charge to the customer:

- Change of customer premises address when the change of address is not a result of physical relocation of equipment,
- Change in billing data (name, address or contact name or telephone),
- Change of billing account number,
- Change of agency authorization that requires no changes to the Telephone Company's network,
- Change of customer contact name or telephone number, and
- Change of jurisdiction.

Rates and charges for SDSL Access Service are as set forth in Section 17.4.9(B), following, or in Section 17.4.9(C), following, when the customer purchases SDSL Access Service under the DSL Access Services Discount Pricing Arrangement described in 8.3, following. The DSL Network Reconfiguration Charge is as specified in Section 17.4.9(D), following. The rate for DSL Extended Transport is as set forth in Section 17.4.9(F), following.

8. Digital Subscriber Line Access Services (Cont'd)

8.3 DSL Access Services Discount Pricing Arrangement

8.3.1 General

The telecommunications services offered under the DSL Access Services Discount Pricing Arrangement (DPA) are provided at wholesale rates to the customer under the conditions listed below.

- (A) The customer purchases ADSL and/or SDSL Access Service as described in 8.1 and 8.2, preceding, for the purpose of combining these telecommunications services with its own information service(s) to create a new retail service for sale to its end user customer(s).
- (B) In addition to the obligations specified in 8.1.4 and 8.2.4, preceding, the customer assumes the following obligations:
 - (1) The customer will deal directly with its end user customers with respect to all matters pertaining to the service provided, including marketing, sales, ordering, installation, maintenance, trouble reporting, repair, billing and collections. The customer will not direct its end users to contact the Telephone Company for any aspect of the service the customer provides.
 - (2) The customer will submit orders for ADSL and/or SDSL Access Service to the Telephone Company in a format and manner designated by the Telephone Company.
 - (3) The customer will obtain the appropriate authorization to allow the Telephone Company to provision ADSL or SDSL Voice-Data Access Service over the customer's end user's existing telephone exchange service line.

8. Digital Subscriber Line Access Services (Cont'd)

- 8.3 DSL Access Services Discount Pricing Arrangement (Cont'd)
 - 8.3.1 General (Cont'd)

When the customer purchases ADSL and/or SDSL Access Service under the DSL Access Services DPA, the rates and charges in Section 17.4.9(C), following, will apply in lieu of the rates and charges specified in Section 17.4.9(A), following, for ADSL Access Service and/or in Section 17.4.9(B), following, for SDSL Access Service. The DSL Access Services DPA is only available from those Telephone Companies listed in Section 17.6, following.

Services provided under the DSL Access Services DPA are available under a Monthly Plan at the rates and charges specified in Section 17.4.9(C)(1), following, or under a Term Plan described in 8.3.2, following, at the rates and charges specified in Section 17.4.9(C)(2), following.

A monthly charge applies for each ADSL and/or SDSL Access Service line covered under the DPA. A nonrecurring charge applies for the installation of each ADSL and/or SDSL Access Service line under the DPA. A DSL Network Reconfiguration Charge would apply for each requested reconfiguration for each ADSL and/or SDSL Access Service line covered under the DPA.

The Telephone Company will bill the customer an Access Order Charge, per order, to convert in-service ADSL and/or SDSL Access Service lines originally purchased under the provisions specified in 8.1 and/or 8.2, preceding, to the DSL Access Services DPA, provided the customer obtains written authorization from its end users authorizing such conversions, where necessary. Per line nonrecurring charges specified in Section 17.4.9(C), following, do not apply to conversion of in-service ADSL and/or SDSL Access Lines to a DPA.

8. Digital Subscriber Line Access Services (Cont'd)

8.3 DSL Access Services Discount Pricing Arrangement (Cont'd)

8.3.2 Term Plan

(A) Description

- The Term Plan provides the customer with reduced rates based on the length of the customer's term commitment and its selected pricing option. The Term Plan is available for terms of one or three years with a choice of two pricing options. The Telephone Company will establish a Term Plan for each Serving Wire Center (SWC) based on the customer's order notifying the Telephone Company which ADSL and/or SDSL-equipped SWC(s) the customer wants included in the plan(s) and the selected term commitment and pricing option for each SWC. An Access Order Charge applies for each order to establish the initial Term Plan(s).
- When the customer subscribes to a Term Plan, all in-service ADSL and/or SDSL Access Service lines provided out of and subsequently installed at the included SWC will be billed the rates and charges specified in Section 17.4.9(C) (2), following, for the length of the term commitment. In addition to the applicable ADSL and/or SDSL Line Charges, the customer will be billed a recurring monthly Term Plan Charge for each SWC included in a Term Plan, as specified in Section 17.4.9(C) (2) (a), following, based on its selected pricing option.
- If the Telephone Company decreases the rates specified in Section 17.4.9(C)(2), following, during the term of a commitment period, the decreased rates will automatically be applied for the remainder of the current commitment period.

8. Digital Subscriber Line Access Services (Cont'd)

8.3 DSL Access Services Discount Pricing Arrangement (Cont'd)

8.3.2 Term Plan (Cont'd)

(A) Description (Cont'd)

At the end of the Term Plan, the customer may elect to establish a new Term Plan commitment, convert to the rates available under the Monthly Plan, or discontinue service. If the customer does not make an election by the end of the Term Plan, the rates for all ADSL and/or SDSL Access Service lines will automatically be converted to the rates available under the Monthly Plan specified in Section 17.4.9(C)(1), following. An Access Order Charge will not apply to any election made by the customer at the end of the Term Plan.

A Term Plan is subject to payment for early termination as described in (D), following.

(B) Upgrades in Term Plan

A customer may terminate a Term Plan without the application of a termination liability charge when the customer replaces its original Term Plan commitment with a new Term Plan commitment provided the length and pricing option of the new Term Plan commitment is equal to or greater than the length and pricing option of the original Term Plan commitment. An Access Order Charge will not apply when the customer replaces an existing Term Plan with a new Term Plan commitment under this provision.

(C) Termination without Liability

A customer may terminate a Term Plan without the application of a termination liability charge if the Telephone Company increases the Term Plan monthly rates described in Section 17.4.9(C)(2), following, during the term of the existing commitment. The customer has 90 days following such rate increase to notify the Telephone Company in writing of its intent to terminate its Term Plan under this section; otherwise, the increased rates will apply for the remainder of the commitment period.

8. Digital Subscriber Line Access Services (Cont'd)

8.3 DSL Access Services Discount Pricing Arrangement (Cont'd)

8.3.2 Term Plan (Cont'd)

(D) Termination with Liability

If the customer elects to terminate its Term Plan(s) prior to the end of the commitment period for any reason other than specified in (B) or (C), preceding, a termination liability charge will apply. For each Term Plan terminated prior to the end of the commitment period, the Telephone Company will bill the customer a charge equal to the monthly Term Plan Charge for its selected pricing option as specified in Section 17.4.9(C)(2)(a), following, multiplied by the number of months remaining in the commitment period.

Monthly Plan rates as described in Section 17.4.9(C)(1), following, will apply to all in-service ADSL and/or SDSL Access Lines following the early termination of a Term Plan.

9. Directory Assistance Service

The Telephone Company will provide Directory Assistance (DA) Service to a customer from Directory Assistance Service locations (DA locations). DA locations are either primary or subtending. Primary DA locations are those to which terminating DA calls for the NPA first complete. Primary DA locations either process the telephone number request or, if necessary, forward the call to a subtending DA location for processing. DA service rates are assessed by the primary DA location only. Subtending DA locations are compensated by contractual arrangements between Telephone Companies.

9.1 General Description

Telephone Company provided DA Service is available to customers for their use in furnishing DA services to end users. It provides for the use of Directory Access Service between the premises of the ordering customer and the DA location(s), use of DA access equipment, and use of DA operators to provide telephone numbers.

> Directory Access Service will be provided between the customer designated premises and the DA location by the Telephone Company. Rates and charges for Directory Assistance Service are set forth in 17.2.4 following.

9. Directory Assistance Service (Cont'd)

- 9.1 General Description (Cont'd)
 - 9.1.1 Description and Provision of Directory Assistance Service

A Telephone Company DA operator, when furnished a name and locality, will provide or attempt to provide the telephone number listed in the Telephone Company DA records associated with the name given, at the rates and charges as set forth in 17.2.5 following. The Telephone Company's contact with the customer's end user shall be limited to that effort necessary to process a customer's end user's request for a telephone number; and the Telephone Company will not transfer, forward or redial a customer's end user call to any other location for any purpose other than the provision of DA Service.

Each Directory Access Service will consist of the following:

- An Interface Group equipped with an available Premises Interface as set forth in 15.3.1 following at the customer's designated premises.
- Directory Transport between the premises of the ordering customer and the DA location.

When required by the Telephone Company, a separate Directory Access Service trunk group will be provided for DA Service for each NPA. Separate trunk groups will be required when the Telephone Company notifies the customer that the mechanized search of its data base and its mechanized operator practices require a mechanized identification of the NPA code for which the customer's end user desires DA information.

Further, when an access tandem is available and is requested, the Directory Access Service will be provided, at customer choice:

- as a separate Directory Access Service trunk group, or
- in combination with Feature Group B, C or D Switched Access Service.

9. Directory Assistance Service (Cont'd)

9.1 General Description (Cont'd)

9.1.2 Ordering Options and Conditions

(A) Ordering

Except as set forth following, Directory Assistance Service provided under a Special Order is subject to the ordering conditions as set forth in Section 5. preceding. The customer shall determine and order the busy hour minutes of capacity and interface type of Directory Access Services it needs for DA Service.

When DA Service is initially ordered, the customer shall order the service for at least six months. Thereafter, additional service may be ordered for a minimum of six months. Not later than three months prior to the end of the six month period, the customer shall notify the Telephone Company if the service is to be discontinued at the end of the six month period. If no notice is received from the customer, the Telephone Company will automatically extend the service for another six months and all appropriate charges as set forth in 17.2.5 following will apply for another six months.

9. Directory Assistance Service (Cont'd)

- 9.1 General Description (Cont'd)
 - 9.1.2 Ordering Options and Conditions (Cont'd)
 - (B) Cancellation of a Special Order

A customer may cancel a Special Order for DA Service on any date prior to the service date. The cancellation date is the date the Telephone Company receives written or verbal notice from the customer that the Special Order is to be cancelled. The verbal notice must be followed by written confirmation within 10 days.

When a customer cancels a Special Order for DA Service after the order date but prior to the start of service, the appropriate application of charges as set forth in Section 5. preceding apply for the Directory Access Service cancelled. In addition, a charge equal to any unrecoverable capital costs incurred by the Telephone Company will apply to the customer.

(C) Changes to Special Orders

When a customer requests changes to a pending order for DA Service, such changes will be undertaken if they can be accommodated by the Telephone Company. The appropriate application of charges as set forth in Section 5. preceding apply for the Directory Access Service changed. In addition, a charge equal to any other costs incurred by the Telephone Company because of the change will apply.

9. Directory Assistance Service (Cont'd)

- 9.1 General Description (Cont'd)
 - 9.1.3 Rate Categories

There are two rate categories which apply to Directory Assistance Service:

- Directory Assistance Service Call
- Directory Transport Service
- (A) Directory Assistance Service Call

The Directory Assistance Service Call rate category provides for the use of general DA Services such as operators and DA access equipment necessary to provide DA Service to a customer.

(B) Directory Transport Service

Directory Transport Service provides the transmission facilities and transport termination between the premises of the ordering customer and the DA location. For purposes of determining Directory Transport Mileage, distance will be measured from the wire center that normally serves the customer premises to the DA location(s).

Directory Transport is a two-way voice frequency transmission path composed of Switched Access Local Transport facilities as set forth in 6.1.3 preceding. The two-way voice frequency path transports calls in the terminating direction (from the premises of the ordering customer to the DA location). The following rate elements, which are more fully described in 6.1.3(A) preceding, are applicable.

9. Directory Assistance Service (Cont'd)

- 9.1 General Description (Cont'd)
 - 9.1.3 Rate Categories (Cont'd)
 - (B) Directory Transport Service (Cont'd)
 - Entrance Facility for the transport of the DA call from the customer's premises to the serving wire center of that premises.
 - Direct Trunked Transport (i.e., Direct Trunked Facility and Direct Trunked Termination) for the transport of the DA call from the customer's serving wire center to the DA location without switching at a tandem or from the serving wire center to the tandem.
 - Tandem Switched Transport (i.e., Tandem Switched Facility, Tandem Switched Termination, and Tandem Switching) for the transport of the DA call from the tandem to the DA location.
 - Transport Interconnection Charge for the Local Transport costs that are not recovered by the Entrance Facility, Direct Trunked Transport, Tandem Switched Transport, Multiplexing, or dedicated signaling (i.e., SS7) rates.
 - <u>Multiplexing</u> DS3 to DS1 Multiplexing charges apply when a High Capacity DS3 Entrance Facility or Direct Trunked Facility is connected with High Capacity DS1 Direct Trunked Transport. The DS3 to DS1 multiplexer will convert a 44.736 Mbps channel to 28 DS1 channels using digital time division multiplexing.

9. Directory Assistance Service (Cont'd)

- 9.1 General Description (Cont'd)
 - 9.1.3 Rate Categories (Cont'd)
 - (B) Directory Transport Service (Cont'd)

DS1 to Voice Grade Multiplexing charges apply when a High Capacity DS1 Entrance Facility or Direct Trunked Facility is connected with Voice Grade Direct Trunked Transport. A DS1 to Voice Grade Multiplexing charge does not apply when a High Capacity DS1 Direct Trunked Facility is terminated at an electronic end office and only Switched Access Service is provided over the DS1 facility (i.e., Voice Grade Special Access channels are not derived). The DS1 to voice multiplexer will convert a 1.544 Mbps channel to 24 Voice Grade channels.

Multiplexing is only available at wire centers identified by the Telephone Company.

The customer will specify whether the Directory Access Service is to be routed directly to a DA location or through an access tandem switch appropriately equipped for DA measurement and served by DA trunks to the DA location when such an access tandem switch is available. The combination of Feature Group B, C or D Switched Access Service with DA Service will only be provided at such available and appropriately equipped access tandem switches.

- 9. Directory Assistance Service (Cont'd)
 - 9.1 General Description (Cont'd)
 - 9.1.3 Rate Categories (Cont'd)
 - (B) Directory Transport Service (Cont'd)

When Directory Transport is provided using a Direct Trunked Transport to the DA location, no address signaling is provided. When Directory Transport is provided with the use of an access tandem switch, wink start-start pulsing signaling is provided at the access tandem switch. When access tandem routing is provided, the customer shall address each call to the DA location using NPA + 555 + 1212 or when required by the Telephone Company, 555-1212. Only NPA codes handled by the DA location served by the access tandem switch will be processed.

Directory Transport is provided with one of the Local Transport Interface Groups as set forth in 15.1.1 following.

9.1.4 Special Facilities Routing

A customer may request that Directory Access Service be provided via Special Facilities Routing. The regulations, rates and charges for Special Facility Routing (Avoidance, Diversity and Cable Only) are as set forth in Section 11. following.

- 9. Directory Assistance Service (Cont'd)
 - 9.1 General Description (Cont'd)
 - 9.1.5 Design Layout Report

The Telephone Company will provide to the customer the makeup of the facilities and services provided under this section as Directory Access Service. This information will be provided in the form of a Design Layout Report similar to that set forth in 6.1.5 preceding. Design Layout Reports for Directory Access Service will be provided only when specifically requested by the customer. The Design Layout Report will be provided to the customer at no charge, and will be reissued or updated whenever the facilities provided for the customer's use are materially changed.

- 9.2 Undertaking of the Telephone Company
 - 9.2.1 Number of Telephone Number Requests

A maximum of two (2) requests for telephone numbers will be accepted per call to Directory Assistance and DA operators will not transfer, forward or redial the call to another location for any purpose other than the provision of DA Service.

9.2.2 Telephone Number Availability

A telephone number which is not listed in DA records will not be available to the customer's end user.

9. <u>Directory Assistance Service</u> (Cont'd)

- 9.2 Undertaking of the Telephone Company (Cont'd)
 - 9.2.3 Selection of DA Locations

The Telephone Company will specify the DA location which provides the DA Service for each numbering plan area code (NPA).

When it becomes necessary to change a DA location, as determined by the Telephone Company, the Telephone Company will notify the involved customers six months prior to the change. For such changes, the regulations as set forth in 2.1.7 preceding apply.

9.2.4 Transmission Specifications

Each Directory Assistance Service transmission path is provided with standard transmission specifications, either Type A or B, as set forth respectively in 15.1.2(E) and (F) following. The specifications associated with the parameters are guaranteed to the DA location. The standard for a particular transmission path is dependent upon the following:

- Whether Directory Access Service is provided in combination with Feature Group B, C or D Switched Access Service, or
- When not provided in combination with Switched Access Service, whether routed direct or via an access tandem switch.

The available transmission specifications are set forth in 15.3.2 following.

9. Directory Assistance Service (Cont'd)

- 9.2 Undertaking of the Telephone Company (Cont'd)
 - 9.2.5 Testing
 - (A) Acceptance Testing

The acceptance testing capabilities for Directory Access Service traffic routed through an access tandem are the same as those for the associated Feature Group C or D end office switching. The acceptance testing for Directory Access Service traffic routed directly, or routed in separate trunk groups through an access tandem, to the DA location, will be the same as that for Switched Access Service as set forth in 6.2.4 preceding.

(B) Routine Testing

Routine testing capabilities for Directory Access Service traffic routed through an access tandem are the same as those for the associated Feature Group C or D end office switching. Routine testing capabilities for Directory Access Service traffic routed directly, or routed in a separate trunk group through an access tandem, to the DA location, will be as set forth in 13.3.1(A) (3) following (Additional Manual Testing).

9.2.6 Determination of Number of Transmission Paths

The number of Directory Transport transmission paths provided is based on the customer's order and is determined by the Telephone Company in a manner similar to Switched Access Service transmission paths as set forth in 6.2.5 preceding.

9.2.7 Supervisory Signaling

Trunk side switching is provided at the DA Service access location. The DA Service access location will provide trunk answer and disconnect supervisory signaling.

9. Directory Assistance Service (Cont'd)

9.3 Obligations of the Customer

In addition to the obligations of the customer as set forth in Section 2. preceding, the customer has certain specific obligations concerning the use of Directory Assistance Service. These obligations are as follows:

9.3.1 Jurisdictional Reports

Directory Transport may, at the option of the customer, be provided for both interstate and intrastate communications. When the customer requests such mixed access, the interstate Directory Transport charges will be determined by the Telephone Company using the data furnished by the customer as set forth in 2.3.11 preceding.

9.3.2 Supervisory Signaling

The customer facilities at the premises of the ordering customer shall provide the necessary on-hook and off-hook supervision.

9. Directory Assistance Service (Cont'd)

- 9.3 Obligations of the Customer (Cont'd)
 - 9.3.3 Ordering of Separate Trunk Groups

When requested by the Telephone Company, the customer shall order a separate trunk group for DA Service for each NPA. The conditions when the customer will be requested to order separate trunk groups for each NPA are set forth in 9.1.1 preceding.

9.3.4 Notice of Discontinuance of Service

DA Service is ordered and renewed for a minimum period of six months at a time, as set forth in 9.1.2(A) preceding. Not later than three months prior to the end of any six month period, the customer shall notify the Telephone Company if the service is to be discontinued at the end of that period.

9. Directory Assistance Service (Cont'd)

9.4 Rate Regulations

This section contains the specific regulations governing rates and charges that apply for Directory Assistance Service.

9.4.1 Nonrecurring Charges

Nonrecurring charges for DA Service are one-time charges that apply for a specific work activity (i.e., installation, change to an existing service and DA Service rearrangements).

(A) Installation of Service

Nonrecurring Local Transport Installation and Direct Trunked Transport Activation charges as set forth in 17.2.1(A) and (E) following are applied as set forth in 6.4.1(B)(1) preceding to each Directory Access Service installed.

(B) DA Service Rearrangements

All changes to existing services other than changes involving administrative activities will be treated as a discontinuance of the existing service and an installation of a new service.

9. Directory Assistance Service (Cont'd)

9.4 Rate Regulations (Cont'd)

9.4.2 Directory Assistance Service Call Charge

The Directory Assistance service call charge, as set forth in 17.2.5(A) following, applies for each call to DA Service. A call is a call which has been answered by a DA operator. The charge applies whether or not the DA operator provides the requested telephone number. The number of calls answered by DA operators will be accumulated by Telephone Company measuring equipment. A credit for the provision of an incorrect telephone number will be applied as set forth in 9.4.8 following.

9.4.3 Directory Transport Service

The premium Local Transport charges set forth in 17.2 following are also applicable to Directory Transport Service and will be assessed on the same basis as the Switched Access Local Transport rate elements set forth in 6.1.3(A) preceding:

- Entrance Facility
- Direct Trunked Transport
- Tandem Switched Transport
- Multiplexing
- Transport Interconnection Charge

9. Directory Assistance Service (Cont'd)

9.4 Rate Regulations (Cont'd)

9.4.4 Minimum Periods

The minimum period for which DA Service and the Directory Access Service is provided and for which charges apply is six months. A minimum period of six months applies for each additional period of service ordered or extended.

If DA Service is discontinued prior to the end of each six month period, the charges that apply for the remaining months are the non-recoverable costs. Such costs include the non-recoverable cost of equipment and material ordered, provided or used, plus the nonrecoverable cost of installation and removal including the costs of engineering, labor supervision, transportation, rights-of-way and other associated costs less estimated net salvage.

The minimum period for which High Capacity DS3 Entrance Facilities or High Capacity DS3 Direct Trunked Transport is provided is twelve months.

9.4.5 <u>Minimum Monthly Charge</u>

DA service is subject to a minimum monthly charge. The minimum monthly charge is calculated as follows:

The minimum monthly charge for Directory Assistance Service calls is the charge as set forth in 17.2.5(A) following for the actual usage for the month.

For Directory Transport rate element, the minimum monthly charge the customer will be assessed will be the usage charges based on actual usage. For flat rated Directory Transport rate elements, the minimum monthly charge is the sum of the recurring charges prorated to the number of days or major fraction of days based on a 30 day month. Rates for Directory Transport are set forth in 17.2.2 following.

9. Directory Assistance Service (Cont'd)

- 9.4 Rate Regulations (Cont'd)
 - 9.4.6 DA Service Rearrangements

Nonrecurring charges apply for service rearrangements. Service rearrangements and the regulations concerning the application of associated nonrecurring charges are as set forth in 6.4.1(B)(3) preceding.

9.4.7 Moves

A move involves a change in the physical location of the point of termination at the customer designated premises or of the customer designated premises. Moves will be treated as set forth in 6.4.4 preceding and all associated nonrecurring charges will apply. Minimum period requirements will be established at the new location as set forth in 6.4.4 preceding. The customer will also remain responsible for satisfying all outstanding minimum period charges for the discontinued service.

- 9.4.8 <u>Credit Allowance for Service Outages and Incorrect</u> <u>Numbers</u>
 - (A) When the DA location or DA operator equipment or terminals are out of service due to a Telephone Company equipment failure a credit allowance is provided. When an incorrect number is provided and a customer DA call has been answered by a DA operator, a credit allowance is provided. The credit allowance provided is equal to the rate for a Directory Assistance Service Call as set forth in 17.2.5(A) following. The credit will be applied to the customer's charges.

1

9. Directory Assistance Service (Cont'd)

- 9.4 Rate Regulations (Cont'd)
 - 9.4.8 Credit Allowance for Service Outages and Incorrect Numbers (Cont'd)
 - (B) In addition to the credit as set forth in (A) preceding, when a DA operator or DA equipment provides an incorrect number for a call and the customer reports such occurrences to the Telephone Company, a credit allowance for the Switched Access portion of the call in the originating LATA of such DA call will apply. The credit will be as set forth in (C) following. When the customer reports such a call and the number requested, the number provided and the reason the number provided is incorrect, the number of calls for which a credit will apply will be developed by the Telephone Company in cooperation with the customer.
 - (C) When a DA call is not completed due to the failure of Directory Access Service to DA locations, DA access equipment or DA operator activities, a credit allowance for the Switched Access Service portion in the originating LATA of such DA call will apply. When the customer reports such a call and DA number dialed, time of the call and the date of the call, the number of calls for which a credit will apply will be developed by the Telephone Company in cooperation with the customer. The credit will be as set forth in 17.2.5(C) following. Credit allowances for other service interruptions will be provided as set forth in 2.4.4 preceding.

- 10. Special Federal Government Access Services
 - 10.1 General

RESERVED FOR FUTURE USE.

10. Special Federal Government Access Services (Cont'd)

10.2 Emergency Conditions

RESERVED FOR FUTURE USE

10.3 Facility Availability

In order to insure communications during periods of emergency, the Telephone Company will, within the limits of good management, make available the necessary facilities to restore service in the event of damage or to provide temporary emergency service.

In order to meet the requirements of agencies or branches of the Federal Government, the Telephone Company may utilize Government-owned facilities, when necessary to provide service.

10.4 Federal Government Regulations

In accordance with Federal Government Regulations, all service provided to the Federal Government will be billed in arrears. However, this provision does not apply to other customers that obtain services under the provisions of this tariff to provide their services to the Federal Government.

10. Special Federal Government Access Services (Cont'd)

10.5 Service Offerings to the Federal Government

The following unique services are provided to a customer for use only by agencies or branches of the Federal Government, other authorized users and state emergency operations centers. The rates and charges for these services shall be developed on an individual case basis and shall be consistent with the rates and charges for services offered in other sections of this tariff.

- 10.5.1 Type and Description
 - (A) Voice Grade Special Access Services
 - (1) Voice Grade Secure Communications Type I

Approximate bandwidth of 10-50,000 Hz. Furnished for two-point secure communications on two-wire or four-wire metallic facilities between a customer designated premises and an end user's premises. Services are conditioned as follows:

T-3 Conditioning - The absolute loss (referenced to 1 milliwatt) with respect to frequency shall not exceed:

15 dB at 10 Hz 13 dB at 100 Hz 9 dB at 1,000 Hz 20 dB at 10,000 Hz 30 dB at 50,000 Hz

Additional conditioning (available in one or two directions on four-wire facilities only) to provide the following characteristics:

The absolute loss (referenced to one milliwatt) with respect to frequency shall not exceed:

0 dB at 1,000 Hz + 1 dB between 1,000 Hz and 40,000 Hz + 2 dB between 10 Hz and 50,000 Hz (+ means more loss)

10. Special Federal Government Access Services (Cont'd)

- 10.5 <u>Service Offerings to the Federal Government</u> (Cont'd)
 - 10.5.1 Type and Description (Cont'd)
 - (A) Voice Grade Special Access Services (Cont'd)
 - (1) <u>Voice Grade Secure Communications Type I</u> (Cont'd)

The net loss of the conditioned service (with or without additional conditioning) shall not vary by more than four dB at 1,000 Hz from the levels specified preceding. Voice frequency signaling or supervisory tones can be transmitted.

(2) Voice Grade Secure Communications Type II

Approximate bandwidth 10-50,000 Hz. Furnished on four-wire metallic facilities for duplex operation for two-point secure communications between a customer designated premises and an end user's premises. Services are conditioned as follows:

G-1 Conditioning - The absolute loss with respect to frequency and the net loss variation shall be the same as Voice Grade Secure Communications Type I services without additional conditioning. Voice frequency signaling or supervisory tones can be transmitted.

10. Special Federal Government Access Services (Cont'd)

- 10.5 <u>Service Offerings to the Federal Government</u> (Cont'd)
 - 10.5.1 <u>Type and Description</u> (Cont'd)
 - (A) Voice Grade Special Access Services (Cont'd)
 - (3) Voice Grade Secure Communications Type III

Approximate bandwidth 10-50,000 Hz. Furnished on four-wire metallic facilities for duplex operation for two-point secure communications between a customer designated premises and an end user's premises. Services are conditioned as follows:

G-2 Conditioning - The absolute loss with respect to frequency and the net loss variation from the customer designated premises to the end user's premises shall be the same as Voice Grade Secure Communications Type I services without additional conditioning; from the end user's premises to the customer designated premises shall be the same as Voice Grade Secure Communications Type I services with additional conditioning. Voice frequency signaling or supervisory tones can be transmitted.

(4) Voice Grade Secure Communications Type IV

Approximate bandwidth 10-50,000 Hz. Furnished on four-wire metallic facilities for duplex operation for two-point secure communication between two customer designated premises. Services are conditioned as follows:

G-3 Conditioning - The absolute loss with respect to frequency and the net loss variation shall be the same in both directions of transmission as Voice Grade Secure Communications Type I services with additional conditioning. Voice frequency signaling or supervisory tones can be transmitted.

- 10. Special Federal Government Access Services (Cont'd)
 - 10.5 Service Offerings to the Federal Government (Cont'd)
 - 10.5.1 Type and Description (Cont'd)
 - (B) Wideband Digital Special Access Service

Service arrangements for secured communications to accommodate the transmission of binary digital baseband signals in a random polar format.

(1) Wideband Secure Communications Type I

For transmission at the rate of 18,750 bits per second.

(2) Wideband Secure Communications Type II

For transmission at the rate of 50,000 bits per second.

(3) Wideband Secure Communications Type III

To accommodate the transmission of restored polar two-level facsimile signals with a minimum signal element width of twenty micro-seconds at a rate of 50,000 bits per second.

To accommodate the transmission of binary digital baseband signals in a random polar format at the rate of 50,000 bits per second.

10.5.2 Mileage Application

Mileage, when used for rate application between the serving wire centers of two customer designated premises, shall be determined by the V and H Coordinates Method as administered and set forth in 7.2.5 preceding.

10. Special Federal Government Access Services (Cont'd)

10.6 Rates and Charges

10.6.1 General

The rates and charges for special offerings to the Federal Government, such as those set forth in 10.5 preceding, are developed on an individual case basis and are set forth in 17.4.5 following.

10.6.2 Voice Grade Special Access

The provision of T-3 and G conditioned services contemplates station and tandem switching operations, using customer provided equipment, as well as Special Access Service. Separate narrowband or voice grade services, where required by the customer provided equipment or switching operation, are furnished in accordance with the applicable sections of this tariff.

10.6.3 Move Charges

- (A) When a service without a termination charge associated with that service, as set forth in 17.4.5 following, is moved to a different building, the nonrecurring charge applies; when moved to a new location in the same building, a charge of one-half of the nonrecurring charge applies.
- (B) When service with a termination charge associated with that service, as set forth in 17.4.5 following, is moved and reinstalled at a new location, the customer may elect:
 - to pay the unexpired portion of the termination charge for the service, if any, with the application of a nonrecurring charge and the establishment of a new termination charge for such service at the new location, or
 - to continue service subject to the unexpired portion of the termination charge, if any, and pay the estimated costs of moving such service, provided that the customer requests these charges be quoted prior to ordering the service move. Charges for moving such service will be based on estimated costs attributable to the move.

10. <u>Special Federal Government Access Services</u> (Cont'd)

- 10.6 Rates and Charges (Cont'd)
 - 10.6.3 Move Charges (Cont'd)
 - (B) (Cont'd)

Move charges include the estimated costs of removal, restoration of services or facilities necessitated by the move, transportation, storage, reinstallation, engineering, labor, supervision, materials, administration, and any other specific items of cost directly attributable to the move.

11. Special Facilities Routing of Access Services

11.1 Description

The services provided under this tariff are provided over such routes and facilities as the Telephone Company may elect. Special Facilities Routing is involved when, in order to comply with requirements specified by the customer, the Telephone Company provides Switched Access Service, Special Access Service or Special Federal Government Access Service in a manner which includes one or more of the following conditions:

11.1.1 Diversity

Two or more circuits must be provided over not more than two different physical routes.

11.1.2 Avoidance

A circuit(s) must be provided on a route which avoids specified geographical locations.

- 11.1.3 Diversity and Avoidance Combined
- 11.1.4 Cable-Only Facilities
 - Certain Voice Grade services are provided on Cable-Only Facilities to meet the particular needs of a customer.
 - Service is provided subject to the availability of Cable-Only facilities. In the event of service failure, restoration will be made through the use of any available facilities as selected by the Telephone Company.
 - Avoidance and Diversity are available on Switched Access Service as set forth in Section 6. preceding; Metallic, Telegraph Grade and Voice Grade Special Access Services as set forth respectively in 7.4, 7.5 and 7.6 preceding and Special Federal Government Access Services as set forth in 10.5 preceding. Cable-Only Facilities are available for Switched Access Service as set forth in Section 6. preceding; Voice Grade Special Access Services as set forth in 7.6 preceding and Special Federal Government Access Services as set forth in 10.5 preceding.

11. Special Facilities Routing of Access Services (Cont'd)

11.1 Description (Cont'd)

11.1.4 Cable-only Facilities (Cont'd)

In order to avoid the compromise of special routing information, the Telephone Company will provide the required routing information for each specially routed service to only the ordering customer. If requested by the customer, this information will be provided when service is installed and prior to any subsequent changes in routing.

The rates and charges for Special Facilities Routing of Access Services are developed on an individual case basis. Such rates and charges for Special Facilities Routing of Access Services are as set forth in 17.4.6 following and are in addition to all other rates and charges that may be applicable for services provided under other sections of this tariff.

12. Specialized Service or Arrangements

12.1 General

Specialized Service or Arrangements may be provided by the Telephone Company, at the request of a customer, on an Individual Case Basis if such service or arrangements meet the following criteria:

- The requested service or arrangements are not offered under other sections of this tariff.
- The facilities utilized to provide the requested service or arrangements are of a type normally used by the Telephone Company in furnishing its other services.
- The requested service or arrangements are provided within a LATA.
- The requested service or arrangements are compatible with other Telephone Company services, facilities, and its engineering and maintenance practices.
- This offering is subject to the availability of the necessary Telephone Company personnel and capital resources.

Rates and charges and additional regulations if applicable, for Specialized Service or Arrangements are provided on an Individual Case Basis and are as set forth in 17.4.7 following.

12.2 Terms and Conditions

RESERVED FOR FUTURE USE

- 12. Specialized Service or Arrangements (Cont'd)
 - 12.2 <u>Terms and Conditions</u> (Cont'd) RESERVED FOR FUTURE USE

13. Additional Engineering, Additional Labor and Miscellaneous Services

13.1 addresses Additional Engineering. 13.2 addresses Additional Labor (which is comprised of Overtime Installation, Overtime Repair, Standby, Testing and Maintenance with Other Telephone Companies, and Other Labor). 13.3 addresses Miscellaneous Services (which are comprised of Testing Services, Maintenance of Service and Telecommunications Service Restoration Priority). 13.4 addresses Presubscription.

In this section, normally scheduled working hours are an employee's scheduled work period in any given calendar day (e.g., 8:00 a.m. to 5:00 p.m.) for the application of rates based on working hours.

A Miscellaneous Service Order charge as described in 5.4.2 preceding may be applicable to services ordered from this section.

13.1 Additional Engineering

Additional Engineering, including engineering reviews as set forth in 5.4.3 preceding, will be undertaken only after the Telephone Company has notified the customer that additional engineering charges apply as set forth in 17.4.2 following, and the customer agrees to such charges.

Additional Engineering will be provided by the Telephone Company at the request of the customer only when:

- (A) A customer requests additional technical information after the Telephone Company has already provided the technical information normally included on the Design Layout Report (DLR) as set forth in 6.1.5 and 7.1.6 preceding.
- (B) Additional Engineering time is incurred by the Telephone Company to engineer a customer's request for a customized service as set forth in 7.1.2 preceding.
- (C) A customer requested Design Change requires the expenditure of Additional Engineering time. Such Additional Engineering time is incurred by the Telephone Company for the engineering review as set forth in 5.4.3 preceding. The charge for additional engineering time relating to the engineering review, which is undertaken to determine if a design change is indeed required, will apply whether or not the customer authorizes the Telephone Company to proceed with the Design Change. In this case the Design Change charge, as set forth in 17.4.1(B) following, does not apply unless the customer authorizes the Telephone Company to proceed with the Design Change.

13. Additional Engineering, Additional Labor and Miscellaneous Services (Cont'd)

13.2 Additional Labor

Additional Labor is that labor requested by the customer on a given service and agreed to by the Telephone Company as set forth in 13.2.1 through 13.2.5 following. The Telephone Company will notify the customer that Additional Labor charges as set forth in 17.4.3 following will apply before any additional labor is undertaken. A call-out of a Telephone Company employee at a time not consecutive with the employee's scheduled work period is subject to a minimum charge of four hours. When provisioning or restoring Telecommunications Service Priority services, the Telephone Company will, when possible, notify the customer of the applicability of these Additional Labor charges.

13.2.1 Overtime Installation

Overtime installation is that Telephone Company installation effort outside of normally scheduled working hours.

13.2.2 Overtime Repair

Overtime repair is that Telephone Company effort performed outside of normally scheduled working hours.

13.2.3 Standby

Standby includes all time in excess of one-half (1/2) hour during which Telephone Company personnel standby to make installation acceptance tests or cooperative tests with a customer to verify facility repair on a given service.

13.2.4 Testing and Maintenance with Other Telephone Companies

Additional testing, maintenance or repair of facilities which connect other telephone companies is that which is in addition to the normal effort required to test, maintain or repair facilities provided solely by the Telephone Company.

13.2.5 Other Labor

Other labor is that additional labor not included in 13.2.1 through 13.2.4 preceding and labor incurred to accommodate a specific customer request that involves only labor which is not covered by any other section of this tariff.

- 13. Additional Engineering, Additional Labor and Miscellaneous Services (Cont'd)
 - 13.3 Miscellaneous Services
 - 13.3.1 Testing Services

Testing Services offered under this section of the tariff are optional and subject to rates and charges as set forth in 17.4.4 following. A call-out of a Telephone Company employee at a time not consecutive with the employee's scheduled work period is subject to a minimum charge of four hours. Other testing services, as described in 6.2.4 and 7.1.7 preceding, are provided by the Telephone Company in association with Access Services and are furnished at no additional charge.

Testing Services are normally provided by Telephone Company personnel at Telephone Company locations; however, provisions are made in (B)(2) following for a customer to request Telephone Company personnel to perform Testing Services at the customer designated premises.

The offering of Testing Services under this section of the tariff is made subject to the availability of the necessary qualified personnel and test equipment at the various test locations mentioned in (A) and (B) following.

(A) Switched Access Service

Testing Services for Switched Access are comprised of (a) tests which are performed during the installation of a Switched Access Service, (i.e., Acceptance Tests), (b) tests which are performed after customer acceptance of such access services and which are without charge (i.e., routine testing) and (c) additional tests which are performed during or after customer acceptance of such access services and for which additional charges apply, (i.e., Additional Cooperative Acceptance Tests and in-service tests).

- 13. Additional Engineering, Additional Labor and Miscellaneous Services (Cont'd)
 - 13.3 Miscellaneous Services (Cont'd)
 - 13.3.1 Testing Services (Cont'd)
 - (A) Switched Access Service (Cont'd)

Routine tests are those tests performed by the Telephone Company on a regular basis, as set forth in 6.2.4 preceding which are required to maintain Switched Access Service. Additional in-service tests may be done on an automatic basis (no Telephone Company or customer technicians involved), on a manual basis [Telephone Company technician(s) involved at Telephone Company office(s) and Telephone Company or customer technician(s) involved at the customer designated premises].

Testing services are ordered to the Dial Tone Office for FGA, to the access tandem or end office for FGB (wherever the FGB service is ordered) and to the end office for FGs C and D. Testing Services for Directory Assistance Service not routed through an access tandem is ordered to a Directory Assistance Location for each NPA.

(1) Additional Cooperative Acceptance Testing

Additional Cooperative Acceptance Testing of Switched Access Service involves the Telephone Company provision of a technician at its office(s) and the customer provision of a technician at its premises, with suitable test equipment to perform the required tests.

Additional Cooperative Acceptance Tests may, for example, consist of the following tests:

- Impulse Noise
- Phase Jitter
- Signal to C-Notched Noise Ratio
- Intermodulation (Nonlinear) Distortion
- Frequency Shift (Offset)
- Envelope Delay Distortion
- Dial Pulse Percent Break

- 13. Additional Engineering, Additional Labor and Miscellaneous Services (Cont'd)
 - 13.3 Miscellaneous Services (Cont'd)
 - 13.3.1 Testing Services (Cont'd)
 - (A) Switched Access Service (Cont'd)
 - (2) Additional Automatic Testing

Additional Automatic Testing (AAT) of Switched Access Services (Feature Groups B, C and D), is a service where the customer provides remote office test lines and 105 test lines with associated responders or their functional equivalent. The customer may order, at additional charges, gain-slope and C-notched noise testing and may order the routine tests (1004 Hz loss, C-Message Noise and Balance) on an as- needed or more than routine schedule.

The Telephone Company will provide an AAT report that lists the test results for each trunk tested. Trunk test failures requiring customer participation for trouble resolution will be provided to the customer on an as-occurs basis.

The Additional Tests, (i.e., gain slope, Cnotched noise, 1004 Hz loss, C-message noise and balance) may be ordered by the customer at additional charges, 60 days prior to the start of the customer prescribed schedule. The rates for Additional Automatic Tests are as set forth in 17.4.4(B) following.

- 13. Additional Engineering, Additional Labor and Miscellaneous Services (Cont'd)
 - 13.3 Miscellaneous Services (Cont'd)
 - 13.3.1 <u>Testing Services</u> (Cont'd)
 - (A) Switched Access Service (Cont'd)
 - (3) Additional Manual Testing

Additional Manual Testing (AMT) of Switched Access Services (Feature Groups A, B, C, and D and Directory Access Service not routed through an access tandem), is a service where the Telephone Company provides a technician at its office(s) and the Telephone Company or customer provides a technician at the customer designated premises, with suitable test equipment to perform the required tests. Such additional tests will normally consist of gain-slope and Cnotched noise testing. However, the Telephone Company will conduct any additional tests which the IC may request.

The Telephone Company will provide an AMT report listing the test results for each trunk tested. Trunk test failures requiring customer participation for trouble resolution will be provided to the customer on a per occurrence basis.

The Additional Manual Tests may be ordered by the customer at additional charges, 60 days prior to the start of the testing schedule as mutually agreed to by the customer and the Telephone Company.

The rates for Additional Manual Testing are as set forth in 17.4.4(C) following.

- 13. Additional Engineering, Additional Labor and Miscellaneous Services (Cont'd)
 - 13.3 Miscellaneous Services (Cont'd)
 - 13.3.1 Testing Services (Cont'd)
 - (A) Switched Access Service (Cont'd)
 - (4) Obligations of the Customer
 - (A) The customer shall provide the Remote Office Test Line priming data to the Telephone Company, as appropriate, to support routine testing as set forth in 6.2.4 (B) preceding or AAT as set forth in 13.3.1 (A) (2) preceding.
 - (B) The customer shall make the facilities to be tested available to the Telephone Company at times mutually agreed upon.

- 13. Additional Engineering, Additional Labor and Miscellaneous Services (Cont'd)
 - 13.3 Miscellaneous Services (Cont'd)
 - 13.3.1 Testing Services (Cont'd)
 - (B) Special Access Service

The Telephone Company will provide assistance in performing specific tests requested by the customer.

(1) Additional Cooperative Acceptance Testing

When a customer provides a technician at its premises or at an end user's premises, with suitable test equipment to perform the requested tests, the Telephone Company will provide a technician at its office for the purpose of conducting Additional Cooperative Acceptance Testing on Voice Grade Services. At the customer's request, the Telephone Company will provide a technician at the customer's premises or at the end user premises. These tests may, for example, consist of the following:

- Attenuation Distortion (i.e., frequency response)
- Intermodulation Distortion (i.e., harmonic distortion)
- Phase Jitter
- Impulse Noise
- Envelope Delay Distortion
- Echo Control
- Frequency Shift

- 13. Additional Engineering, Additional Labor and Miscellaneous Services (Cont'd)
 - 13.3 Miscellaneous Services (Cont'd)
 - 13.3.1 Testing Services (Cont'd)
 - (B) <u>Special Access Service</u> (Cont'd)
 - (2) Additional Manual Testing

The Telephone Company will provide a technician at its premises, and the Telephone Company or customer will provide a technician at the customer's designated premises with suitable test equipment to perform the requested tests.

(3) Obligation of the Customer

When the customer subscribes to Testing Service as set forth in this section, the customer shall make the facilities to be tested available to the Telephone Company at times mutually agreed upon.

- 13. Additional Engineering, Additional Labor and Miscellaneous Services (Cont'd)
 - 13.3 Miscellaneous Services (Cont'd)
 - 13.3.2 Maintenance of Service
 - (A) When a customer reports a trouble to the Telephone Company for clearance and no trouble is found in the Telephone Company's facilities, the customer shall be responsible for payment of a Maintenance of Service charge as set forth in 17.4.4 (F) following for the period of time from when Telephone Company personnel are dispatched, at the request of the customer, to the customer designated premises to when the work is completed. Failure of Telephone Company personnel to find trouble in Telephone Company facilities will result in no charge if the trouble is actually in those facilities, but not discovered at the time.
 - (B) The customer shall be responsible for payment of a Maintenance of Service charge when the Telephone Company dispatches personnel to the customer designated premises, and the trouble is in equipment or communications systems provided by other than the Telephone Company or in detariffed CPE provided by the Telephone Company.

In either (A) or (B) preceding, no credit allowance will be applicable for the interruption involved if the Maintenance of Service Charge applies.

13.3.3 Telecommunications Service Priority - TSP

(A) Priority installation and/or restoration of National Security Emergency Preparedness (NSEP) telecommunications services shall be provided in accordance with Part 64.401, Appendix A, of the Federal Communications Commission's (FCC's) Rules and Regulations.

- 13. Additional Engineering, Additional Labor and Miscellaneous Services (Cont'd)
 - 13.3 Miscellaneous Services (Cont'd)
 - 13.3.3 Telecommunications Service Priority TSP (Cont'd)
 - (A) (Cont'd)

The TSP System is a service, developed to meet the requirements of the Federal Government, as specified in the Service Vendor's Handbook and Service User's Manual which provides the regulatory, administrative and operational framework for the priority installation and/or restoration of NSEP telecommunications services. These include both Switched and Special Access Services. The TSP System applies only to NSEP telecommunications services, and requires and authorizes priority action by the Telephone Company providing such services.

For Switched Access Service, the TSP System's applicability is limited to those services which the Telephone Company can discreetly identify for priority provisioning and/or restoration.

(B) A Telecommunications Service Priority charge applies as set forth in 17.4.4 when a request to provide or change a Telecommunications Service Priority is received subsequent to the issuance of an Access Order to install the service.

Additionally, a Miscellaneous Service Order Charge as set forth in 17.4.1 will apply to Telecommunications Service Priority requests that are ordered subsequent to the initial installation of the associated access service.

A Telecommunications Service Priority charge does not apply when a Telecommunications Service Priority is discontinued or when ordered coincident with an Access Order to install or change service.

In addition, Additional Labor rates as set forth in 17.4.3 may be applicable when provisioning or restoring Switched or Special Access Services with Telecommunications Service Priority.

When the customer requests an audit or a reconciliation of the Telephone Company's Telecommunications Service Priority records, a Miscellaneous Service Order Charge as set forth in 17.4.1(D) and Additional Labor rates as set forth in 17.4.3 are applicable.

- 13. Additional Engineering, Additional Labor and Miscellaneous Services (Cont'd)
 - 13.3 Miscellaneous Services (Cont'd)
 - 13.3.4 Miscellaneous Equipment
 - (A) Controller Arrangement

This arrangement enables the customer to control up to 48 transfer functions at a Telephone Company central office via a remote keyboard terminal capable of either 300 or 1200 bps operation. Included as part of the Controller Arrangement is a dial-up data station located at the Telephone Company Central Office to provide access to the Controller Arrangement. This dial-up data station consists of a 212A DATAPHONE data set and an appropriate Telephone Company provided channel.

The Controller Arrangement must be located in the same Telephone Company central office as the transfer functions which it controls.

Charges for the Controller Arrangement are set forth in 17.4.4(H) following.

- 13. Additional Engineering, Additional Labor and Miscellaneous Services (Cont'd)
- 13.4 RESERVED FOR FUTURE USE

- 13. Additional Engineering, Additional Labor and Miscellaneous Services (Cont'd)
 - 13.4 RESERVED FOR FUTURE USE (Cont'd)

- 13. Additional Engineering, Additional Labor and Miscellaneous Services (Cont'd)
 - 13.4 RESRVED FOR FUTURE USE (Cont'd)

- 13. Additional Engineering, Additional Labor and Miscellaneous Services (Cont'd)
 - 13.5 Verification of Orders for Long Distance Telemarketing

No IC shall submit to the Telephone Company a Primary Interexchange Carrier (PIC) change order generated by telemarketing unless and until the order has first been confirmed in accordance with one of the following procedures:

- (A) The IC obtains the billed party's (e.g., an end user or the designator of the PIC for a pay telephone) written authorization to submit the PIC change order. The written authorization shall take the form of a letter of agency which:
 - shall be a separate document whose sole purpose is to authorize an interexchange carrier to initiate a primary interexchange carrier change.
 - shall be signed and dated by the billed party of the telephone line(s)requesting the primary interexchange carrier change.
 - shall not be combined with inducements of any kind on the same document.
 - shall not suggest or require that the billed party take some action in order to retain the billed party's current interexchange carrier.
 - shall have all portions translated into another language if any portion of the letter of agency is translated into another language.

- 13. Additional Engineering, Additional Labor and Miscellaneous Services (Cont'd)
 - 13.5 Verification of Orders for Long Distance Telemarketing (Cont'd)
 - (A) (Cont'd)

may be combined with checks that contain only the required letter of agency language that follows and the necessary information to make the check a negotiable instrument. At a minimum, the letter of agency should be printed with a type of sufficient size and readable type to be clearly legible and must contain clear and unambiguous language that confirms:

- -- The billed party's billing name and address and each telephone number to be covered by the PIC change order; and
- -- The billed party s decision to change the PIC to the IC; and
- -- The billed party's intention to designate the interexchange carrier to act as it's agent for the PIC change; and
- ___ The billed party s understanding that only one interexchange carrier may be designated as the billed party s interstate primary interexchange carrier for any one telephone number. To the extent that a jurisdiction allows the selection of additional primary interexchange carriers, the letter of agency must contain separate statements regarding these choices. Any carrier designated as a primary interexchange carrier must be the carrier directly setting the rates for the billed party. One interexchange carrier can be both the billed party \Box s interstate primary interexchange carrier and a billed party s intrastate primary interexchange carrier; and
- -- The billed party's understanding that they may incur a charge for changing the primary interexchange carrier; or

- 13. Additional Engineering, Additional Labor and Miscellaneous Services (Cont'd)
 - 13.5 Verification of Orders for Long Distance Telemarketing (Cont'd)
 - (B) The IC obtains the billed party's electronic authorization to submit the PIC change order. The billed party will place a call, from the telephone number(s) on which the PIC is to be changed, to a toll free telephone number that is dedicated to the IC's PIC verification process. The verification number will connect the billed party to a voice response unit that records the originating ANI and the required information described in (A) preceding; or
 - (C) An appropriately qualified and independent third party, operating in a location physically separate from the telemarketing representative, obtains the billed party's oral authorization to submit the PIC change order. This authorization must confirm the order and include appropriate verification data (e.g., the billed party's date of birth or social security number); or
 - (D) Within three business days of the billed party's request for a PIC change, the IC must send them an information package by first class mail which includes:
 - a statement that the enclosed information is being sent to confirm a telemarketing order placed by the billed party within the previous week,
 - the name of the current and soliciting ICs,
 - the terms, conditions or charges for the PIC change,
 - the name of the person who ordered the change,
 - the name, address and telephone number of both the customer and the soliciting IC,
 - a statement advising the billed party that, absent their response, the change will be implemented 14 days from the date the information package was mailed to them,
 - the name, address and telephone number of a contact point at the FCC for consumer complaints.

13. Additional Engineering, Additional Labor and Miscellaneous Services (Cont'd)

13.5 Verification of Orders for Long Distance Telemarketing (Cont'd)

The IC must provide a postpaid postcard which the billed party can use to deny, cancel or confirm the order. The IC must wait 14 days after the information package is mailed to the billed party before submitting the PIC change order to the Telephone Company.

13.6 Unauthorized PIC Change

If an IC requests a Primary Interexchange Carrier (PIC) change on behalf of a billed party (e.g., an end user or the designator of the PIC for a pay telephone), and the billed party subsequently denies requesting the change, and the IC is unable to substantiate the change with a letter of authorization signed by the billed party; then:

- The billed party will be reassigned to its previously selected IC. No charge will apply to the billed party for this reassignment.
- The Unauthorized Presubscription Change Charge as set forth in 17.4.4(J) will apply to the IC that requested the unauthorized PIC change. This charge is applied in addition to the \$5.00 PIC change charge.
- 13.7 Presubscription Exceptions

When centralized Equal Access is provided in cooperation with Minnesota Independent Equal Access Corporation, the following presubscription exceptions apply:

- The initial Telephone Company notification to end users of the availability of Equal Access in their particular area will be provided between 105 and 270 days prior to the conversion of the serving end office to Feature Group D.
- The second notification for the selection of presubscribed IC will be between 65 and 230 days prior to the conversion to Equal Access in a serving end office.

13. Additional Engineering, Additional Labor and Miscellaneous Services (Cont'd)

- 13.7 Presubscription Exceptions (Cont'd)
 - All end users will be notified by the Telephone Company of the actual conversion date to Equal Access between one and three weeks prior to such conversion. This notification will also show the end user's selected or assigned IC and will advise the end user that if they desire to change their presubscribed IC they may contact the Telephone Company prior to the conversion of their end office and the change will be made at no charge.
- 13.8 Blocking Service
 - 13.8.1 International Blocking Service

The Telephone Company will provide International Blocking Service to customers who obtain local exchange service from the Telephone Company under its general or local exchange tariffs and to customers who obtain Feature Group A Switched Access service under this tariff. This service is only provided at appropriately equipped Telephone Company end offices. Those offices providing International Blocking Service are identified by the Telephone Company.

On each line or trunk for which International Blocking Service is ordered, the Telephone Company will block all direct dialed international calls that use the call sequence of 011+ or 101XXXX-011+. When capable, the Telephone Company will route the blocked calls to a recorded message.

An International Blocking Service charge as set forth in 17.4.4(K) following is applicable for each new or existing exchange line or trunk or Feature Group A Switched Access line to which International Blocking Service is added or removed. This charge does not apply when blocking is removed from an exchange line or trunk or Feature Group A Switched Access line at the same time that it is disconnected.

- 13. Additional Engineering, Additional Labor and Miscellaneous Services (Cont'd)
 - 13.8 Blocking Service (Cont'd)
 - 13.8.1 International Blocking Service (Cont'd)

A Miscellaneous Service Order Charge as set forth in 17.4.1(D) will apply to orders adding or removing International Blocking Service that are placed subsequent to the initial installation of the associated exchange line(s) or trunk(s) or Feature Group A Switched Access line(s). This charge does not apply when blocking is removed from an exchange line or trunk or Feature Group A Switched Access line at the same time that it is disconnected.

13.8.2 900 Blocking Service

The Telephone Company will provide 900 Blocking Service to customers who obtain local exchange service from the Telephone Company under its general or local exchange tariffs and to customers who obtain Feature Group A Switched Access service under this tariff. This service is only provided at appropriately equipped end offices.

On each line or trunk for which 900 Blocking Service is ordered, the Telephone Company will block all direct dialed calls placed to a 900 number. When capable, the Telephone Company will route the blocked calls to a recorded message.

A Blocking Service charge as set forth in 17.4.4(K) following is applicable when ordered by the end user customer with the following exceptions:

- Blocking access to 900 Service is offered to all subscribers at no charge from November 1, 1993 through December 31, 1993.
- Blocking access to 900 Service is offered to all subscribers at no charge at the time telephone service is established at a new number and for 60 days thereafter.

The Blocking Service charge is applied for each line, trunk or Feature Group A Switched Access service to which 900 Blocking Service is added or removed. Requests by subscribers to remove 900 Blocking Service must be in writing. This charge does not apply when blocking is removed from an exchange line or trunk or Feature Group A Switched Access line at the same time that it is disconnected.

- 13. Additional Engineering, Additional Labor and Miscellaneous Services (Cont'd)
 - 13.9 Billing Name and Address Service
 - 13.9.1 General Description
 - (A) Billing Name and Address (BNA) Service is the provision by the Telephone Company to an interstate service provider who is a customer of the Telephone Company of the complete billing name, street address, city or town, state and zip code for a telephone number or calling card account number assigned by the Telephone Company. An interstate service provider is defined as an interexchange carrier, an operator service provider, an enhanced service provider or any other provider of interstate telecommunications services.
 - (B) BNA Service is provided only for the purposes of allowing customers to bill their end users for telephone services provided by the customer, order entry and customer service information, fraud prevention identification of end users who have moved to a new address, any purpose associated with equal access requirement, and information associated with Local Exchange Carrier (LEC) calling calls card calls, collect and third party calls.

BNA information may not be resold or used for any other purpose including, but not limited to, marketing or merchandising activities.

(C) BNA information associated with listed/published telephone numbers will be provided. Requests for BNA information associated with nonpublished and unlisted telephone numbers will be provided, unless the subscriber to a nonpublished or unlisted telephone number has affirmatively that requested its BNA not be disclosed.

13.9.2 Undertaking of the Telephone Company

- (A) A standard format for the receipt of BNA requests and the provision of BNA information will be established by the Telephone Company.
- (B) Standard response to BNA requests will be by First Class Mail. Standard format will be on paper. Optional Magnetic Tape formatting will be offered where available.
- (C) Where facilities are available, the customer may request an optional specialized output format required to meet a specific customer need.

- 13. Additional Engineering, Additional Labor and Miscellaneous Services (Cont'd)
 - 13.9 Billing Name and Address Service (Cont'd)
 - 13.9.2 Undertaking of the Telephone Company (Cont'd)
 - (D) The Telephone Company will make every effort to provide accurate and complete BNA data. The Telephone Company makes no warranties, expressed or implied, as to the accuracy or completeness of this information.
 - (E) The Telephone Company will not disclose BNA information to parties other than interstate service providers and their authorized billing agents as defined in 13.9.1(A) preceding. BNA disclosure is limited to those purposes as defined in 13.9.1(B) preceding.
 - (F) The Telephone Company reserves the right to request from an interstate service provider who has placed an order for BNA service, the source data upon which the interexchange carrier has based the order. This request is made to ensure that the BNA information is to be used only for purposes as described in 13.9.1(B) preceding. The Telephone Company will not process the order until such time as the interstate service provider supplies the requested data.

13.9.3 Obligations of the Customer

- (A) The customer shall order BNA Service on a separate BNA Order. The order must identify both the customer's authorized representative and the address to which the information is to be sent.
- (B) The customer shall treat all BNA information as confidential. The customer shall insure that BNA information is used only for the purposes as described in 13.9.1(B) preceding.
- (C) The customer shall not publicize or represent to others that the Telephone Company jointly participates with the customer in the development of the customer's end user records it assembles through the use of BNA Service.
- (D) Upon request, the customer will provide to the Telephone Company the source data upon which the customer has based an order for BNA service. The Telephone Company will not process the order until such time as the customer provides the requested data.

- 13. Additional Engineering, Additional Labor and Miscellaneous Services (Cont'd)
 - 13.9 Billing Name and Address Service (Cont'd)
 - 13.9.4 Rate Regulations
 - (A) For each order for BNA information received by the Telephone Company, a BNA Order Charge applies. In addition, a charge applies for each customer specific record provided. The BNA Order Charge and the Per Record Charge are specified in 17.4.4 following.
 - (B) Where available, the customer may order the response formatted on Magnetic Tape. The Optional Magnetic Tape Charge is specified in 17.4.4 following and is in addition to the BNA Order Charge and the BNA Record Charge.
 - (C) Where available, the customer may order an output format other than a standard paper format in order to meet a customer's specific requirement. This option is subject to an hourly programming charge as specified in 17.4.4 following and is in addition to the BNA Order Charge and the BNA Record Charge.

13.10 Originating Line Screening (OLS) Service

The Telephone Company will provide OLS Service to aggregators and other customers who obtain local exchange service from the Telephone Company under its general and/or local exchange tariff. OLS service enables customers to determine whether there are billing restrictions on exchange service lines from which a call originates. OLS service delivers codes on operator assisted calls made from aggregator locations to identify calls originating from privately owned payphones, inmate locations, and hotels/motels, etc.

OLS Service is provided at no charge when ordered with the installation of new local exchange service. However, when an OLS code is added to an existing exchange service line, a charge is applied as set forth in 17.4.4. This charge is applied for each exchange service line to which an OLS code is assigned. The customer must specify the number of exchange service lines and each individual telephone number equipped.

13. Additional Engineering, Additional Labor and Miscellaneous Services (Cont'd)

13.10 Originating Line Screening (OLS) Service (Cont'd)

A Miscellaneous Service Order Charge as set forth in 17.4.1(D) will apply to orders adding OLS codes that are placed subsequent to the initial installation of the associated exchange service line. This charge does not apply when OLS codes are removed from an exchange service line at the same time that the exchange service line is disconnected.

OLS codes may be delivered using Line Information Database (LIDB) or Flexible Automatic Number Identification (Flex ANI) technology.

13.11 Nonchargeable Confirmation Services

13.11.1 Billed Number Screening (BNS)

At the request of the customer, the Telephone Company business office will confirm BNS codes associated with a line to which a call is to be billed.

13.11.2 Originating Line Screening (OLS)

At the request of the customer, the Telephone Company business office will confirm OLS codes associated with an exchange service line from which a call originates.

13.12 Coin Supervision Additive Service

The Telephone Company will provide Coin Supervision Additive Service to Payphone Service Providers (PSPs) who order local exchange service lines for the provision of pay telephone service and where the pay telephone equipment connected to the local exchange service lines requires central office coin supervision capability. The local exchange service lines used for the provision of pay telephone service are obtained from and subject to the terms and conditions under the Telephone Company s general and/or local tariffs.

13. Additional Engineering, Additional Labor and Miscellaneous Services (Cont'd)

13.12 Coin Supervision Additive Service (Cont'd)

Coin Supervision Additive Service provides the capability of central office line equipment to pass signals and/or tones from a local exchange service line to a trunk terminating at the PSPDs operator service provider. These signals enable an operator service provider to recognize coin deposits and return coins to the pay telephone user. Coin Supervision Additive Service also permits a suitably equipped operator service provider to automatically ring back the originating local exchange service line upon completion of a call.

A Coin Supervision Additive Service charge as set forth in 17.4.4 following is assessed monthly to the PSP for each local exchange service line for which Coin Supervision Additive Service is provided.

14. Exceptions to Access Service Offerings

The services offered under the provisions of this tariff are subject to availability as set forth in 2.1.4 preceding. In addition, the following exceptions apply:

(Paragraphs 14.1 through 14.5 following are reserved for future listings as a result of a subsequent survey. In the meantime, in planning an end-to-end service, the customer should contact the Telephone Company in each customer designated premises city to assure itself that all of the service or service components required for a given customer service are currently available.)

14.1 The following service(s) is (are) not offered in the operating territory of listed Issuing Carriers.

(Reserved for future use.)

14.2 The following offering(s) is (are) limited to existing locations. No inside moves, rearrangements or additions will be permitted.

(Reserved for future use.)

14.3 The following offering(s) is (are) limited to existing locations. Inside moves or rearrangements may be undertaken. However, no additions will be permitted.

(Reserved for future use.)

14.4 The following offering(s) is (are) limited to existing locations where additional units may be added for growth. Inside moves or rearrangements may be undertaken.

(Reserved for future use.)

14.5 The following offering(s) is (are) limited to existing locations where additional units may be added for growth. However inside moves or rearrangements will not be permitted.

(Reserved for future use.)

15. Access Service Interfaces and Transmission Specifications

15.1 contains Switched Access Service Options (which are comprised of Interface Groups, Supervisory Signaling, Entry Switch Receive Level and Local Transport Termination) and Transmission Specifications. 15.2 describes Special Access Service Network Channel (NC) codes and Network Channel Interface (NCI) codes. 15.3 contains Interface Group, Premises Interface Code and Standard Transmission Specifications applicable to Directory Access Service.

15.1 Switched Access Service

Ten Interface Groups are provided for terminating the Local Transport Entrance Facility at the customer's designated premises. Each Interface Group provides a specified premises interface (e.g., two-wire, four-wire, DS1, etc.). Where transmission facilities permit, and at the option of the customer, the Entrance Facility may be provided with optional features as set forth in 15.1.1 following.

As a result of the customer's access order and the type of Telephone Company transport facilities serving the customer designated premises, the need for signaling conversions or two-wire to four- wire conversions, or the need to terminate digital or high frequency facilities in channel bank equipment may require that Telephone Company equipment be placed at the customer designated premises. For example, if a voice frequency interface is ordered by the customer and the Telephone Company facilities serving the customer designated premises are digital, then Telephone Company channel bank equipment must be placed at the customer designated premises in order to provide the voice frequency interface ordered by the customer.

15.1.1 Local Transport Interface Groups

Interface Groups are combinations of technical parameters which describe the Telephone Company handoff at the point of termination at the customer designated premises. The technical specifications concerning the available interface groups are set forth in (A) through (D) following.

- 15. Access Service Interfaces and Transmission Specifications (Cont'd)
 - 15.1 Switched Access Service (Cont'd)
 - 15.1.1 Local Transport Interface Groups (Cont'd)

Interface Group 1 is provided with Type C Transmission Specifications, as set forth in 15.1.2(C) following, and Interface Groups 2 through 10 are provided with Type A or B Transmission Specifications, as set forth respectively in 15.1.2(E) and (F) following, depending on the Feature Group and whether the Access Service is routed directly or through an access tandem. All Interface Groups are provided with Data Transmission Parameters.

Only certain premises interfaces are available at the customer designated premises. The premises interfaces associated with the Interface Groups may vary among Feature Groups.

(A) Interface Group 1

Interface Group 1, except as set forth in the following, provides two-wire voice frequency transmission at the point of termination at the customer designated premises. The interface is capable of transmission of voice and associated telephone signals within the frequency bandwidth of approximately 300 to 3000 Hz.

Interface Group 1 is not provided in association with FGC and FGD when the first point of switching is an access tandem. In addition, Interface Group 1 is not provided in association with FGB, FGC or FGD when the first point of switching provides only four-wire terminations.

15. Access Service Interfaces and Transmission Specifications (Cont'd)

- 15.1 Switched Access Service (Cont'd)
 - 15.1.1 Local Transport Interface Groups (Cont'd)
 - (A) Interface Group 1 (Cont'd)

The transmission path between the point of termination at the customer designated premises and the customer's serving wire center may be comprised of any form or configuration of plant capable of and typically used in the telecommunications industry for the transmission of voice and associated telephone signals within the frequency bandwidth of 300 to 3000 Hz.

The interface is provided with loop supervisory signaling. When the interface is associated with FGA, such signaling will be loop start or ground start signaling. When the interface is associated with FGB, FGC or FGD, such signaling, except for two-way calling which is E&M signaling, will be reverse battery signaling.

(B) Interface Group 2

Interface Group 2 provides four-wire voice frequency transmission at the point of termination at the customer designated premises. The interface is capable of transmission of voice and associated telephone signals within the frequency bandwidth of approximately 300 to 3000 Hz.

The transmission path between the point of termination at the customer designated premises and the customer's serving wire center may be comprised of any form or configuration of plant capable of and typically used in the telecommunications industry for the transmission of voice and associated telephone signals within the frequency bandwidth of approximately 300 to 3000 Hz.

- 15. Access Service Interfaces and Transmission Specifications (Cont'd)
 - 15.1 Switched Access Service (Cont'd)
 - 15.1.1 Local Transport Interface Groups (Cont'd)
 - (B) Interface Group 2 (Cont'd)

The interface is provided with loop supervisory signaling. When the interface is associated with FGA, such signaling will be loop start or ground start signaling. When the interface is associated with FGB, FGC or FGD, such signaling, except for two-way calling which is E&M signaling, will be reverse battery signaling.

(C) Interface Groups 3 through 5

Interface Groups 3 through 5 provide analog transmission at the point of termination at the customer designated premises. The various interfaces are capable of transmitting electrical signals at the frequencies illustrated following, with the capability to channelize voice frequency transmission paths. Certain frequencies within the bandwidth of the Interface Groups are reserved for Telephone Company use, e.g., pilot and carrier group alarm tones. Before the first point of switching, the Telephone Company will provide multiplex equipment to derive the transmission paths of frequency bandwidth of approximately 300 to 3000 Hz.

The interfaces are provided with individual transmission path SF supervisory signaling.

Interface Group Identification No.	Transmission Frequency Bandwidth	Analog Hierarchy Level	Maximum No. of Channelized Voice Freq. Trans. Paths
3	60 - 108 kHz	Group	12
4	312 - 552 kHz	Supergroup	60
5	564 - 3084 kHz	Mastergroup	600

15. Access Service Interfaces and Transmission Specifications (Cont'd)

- 15.1 Switched Access Service (Cont'd)
 - 15.1.1 Local Transport Interface Groups (Cont'd)
 - (D) Interface Groups 6 through 10

Interface Groups 6 through 10 provide digital transmission at the point of termination at the customer designated premises. The various interfaces are capable of transmitting electrical signals at the nominal bit rates illustrated following, with the capability to channelize voice frequency transmission paths. Before the first point of switching, when analog switching utilizing analog terminations is provided, the Telephone Company will provide multiplex and channel bank equipment to derive transmission paths of a frequency bandwidth of approximately 300 to 3000 Hz. When digital switching or analog switching with digital carrier terminations is provided, the Telephone Company will provide, a DS1 signal(s) in D3/D4 format.

The interfaces are provided with individual transmission path bit stream supervisory signaling.

Interface Group	Nominal Bit	Digital	Max. No. of Channelized
Identification No.	Rate (Mbps)	Hierarchy Level	Voice Freq. Trans. Paths
ć	1 5 4 4	2.21	
6	1.544	DS1	24
7	3.152	DS1C	48
8	6.312	DS2	96
9	44.736	DS3	672
10	274.176	DS4	4032

15. Access Service Interfaces and Transmission Specifications (Cont'd)

- 15.1 Switched Access Service (Cont'd)
 - 15.1.1 Local Transport Interface Groups (Cont'd)
 - (E) Local Transport Optional Features

Where transmission facilities permit, the Telephone Company will, at the option of the customer, provide the following features in association with Local Transport. An Access Order Charge as specified in 17.4.1(A) following is applicable on a per order basis when nonchargeable optional features are added subsequent to the installation of service (with the exception of the addition of 64 Clear Channel Capability to an existing service).

When the 64 Clear Channel Capability optional feature is installed on an existing facility, the addition will be treated as a discontinuance and start of service and all associated nonrecurring charges will aplly.

- Customer Specified Entry Switch Receive Level

Customer Specified Entry Switch Receive Level allows the customer to specify the receive transmission level at the first point of switching. The range of transmission levels which may be specified is described in Technical Reference GR-334-CORE. This feature is available with Interface Groups 2 through 10 for Feature Groups A and B.

Customer Specification of Local Transport Termination

Customer Specification of Local Transport Termination allows the customer to specify, for Feature Group B routed directly to an end office or access tandem, a four-wire termination of the Local Transport at the first point of switching in lieu of a Telephone Company selected two-wire termination. This option is available only when the Feature Group B arrangement is provided with Type B Transmission Specifications.

- Supervisory Signaling

Supervisory Signaling allows the customer to order an optional supervisory signaling arrangement for each transmission path provided where the transmission parameters permit, and where signaling conversion is required by the customer to meet its signaling capability.

15. Access Service Interfaces and Transmission Specifications (Cont'd)

15.1 Switched Access Service (Cont'd)

15.1.1 Local Transport Interface Groups (Cont'd)

(E) Local Transport Optional Features (Cont'd)

64 Clear Channel Capability

64 Clear Channel Capability allows the

customer to transport voice or data signals over a 64 Kbps channel with no constraints on the quantity or sequence of ones and zero bits. This option employs the Bipolar 8 Zero Suppression (B8ZS) technique to permit customers to use the full 64 Kpbs bandwidth of a DSO channel. It is only available in suitably equipped electronic end offices. 64 Clear Channel Capability, as described in Technical Reference GR-334-CORE, is available with Interface Groups 6 and 9 for Feature Groups C and D with Signaling System 7 (SS&) signaling.

The Interface Groups, as described in (A) through (D) preceding, represent industry standard arrangements. Where transmission parameters permit, the customer may select the following optional signaling arrangements in place of the signaling arrangements standardly associated with the Interface Groups.

- For Interface Groups 1 and 2 associated with FGB, FGC or FGD

DX Supervisory Signaling, E&M Type I Supervisory Signaling, E&M Type II Supervisory Signaling, or E&M Type III Supervisory Signaling

For Interface Group 2 associated with FGB,
 FGC or FGD and in addition to the preceding

SF Supervisory Signaling, or Tandem Supervisory Signaling

- For Interface Groups 3 through 5

Optional Supervisory Signaling Not Available

- For Interface Groups 6 through 10

These Interface Groups may, at the option of the customer, be provided with individual transmission path SF supervisory signaling where such signaling is available in Telephone Company

15. Access Service Interfaces and Transmission Specifications (Cont'd)

15.1 Switched Access Service (Cont'd)

15.1.1 Local Transport Interface Groups (Cont'd)

(E) Local Transport Optional Features (Cont'd)

central offices. Generally such signaling is available only where the first point of switching provides an analog (i.e., non-digital) interface to the transport termination.

These optional Supervisory Signaling arrangements not available in combination with the SS7 optional feature as described in 6.8.2(C)(2) preceding.

Additionally, in (F) following, there is a matrix of available Premises Interface Codes as a function of Interface Group, Telephone Company Switch Supervisory Signaling and Feature Group.

(F) Available Premises Interface Codes

Following is a matrix showing premises interface codes which are available for each Interface Group. Their availability is a function of the Telephone Company switch supervisory signaling and Feature Group. For explanations of these codes, see the Parameter Codes and Options as set forth in 15.2.2(A) following.

Interface Group	Telephone Company Switch Supervisory Signaling	Premises Interface Code	Fea A	ature B	e Gro C	oup D
1	LO LO GO GO LO, GO LO, GO LO, GO LO, GO RV, EA, EB, EC RV, EA, EB, EC RV RV RV SS7	2LS2 2LS3 2GS2 2GS3 2DX3 4EA3-E 4EA3-M 6EB3-E 6EB3-M 2DX3 4EA3-E 4EA3-M 6EB3-E 6EB3-M 6EC3 2RV3-0 2RV3-T 2NO2	X X X X X X X X X X	X X X X X X X X	X X X X X X X X X X X X	X X X X X X X X X X X X
2	LO, GO LO, GO LO LO LO	4SF2 4SF3 4LS2 4LS3 6LS2	X X X X X			

15. Access Service Interfaces and Transmission Specifications (Cont'd)

15.1 Switched Access Service (Cont'd)

15.1.1 Local Transport Interface Groups (Cont'd)

(F) Available Premises Interface Codes (Cont'd)

Interface	Telephone Company	Premises	Fea	ture	Gro	oup
Group	Switch Supervisory Signaling	Interface Code	A	В	С	D
2 (Cont'd)	GO	4GS2	Х			
	GO	4GS3	Х			
	GO	6GS2	Х			
	LO, GO	4DX2	Х			
	LO, GO	4DX3	Х			
	LO, GO	6EA2-E X				
	LO, GO	6EA2-M X				
	LO, GO	8EB2-E X				
	LO, GO	8EB2-M X				
	LO, GO	6EX2-B X				
	RV, EA, EB, EC	4SF2		Х	Х	Х
	RV, EA, EB, EC	4SF3		X		
	RV, EA, EB, EC	4DX2		X	Х	Х
	RV, EA, EB, EC	4DX3		X	21	21
	RV, EA, EB, EC	6DX2		21	Х	
	RV, EA, EB, EC	6EA2-E X		Х	X	
	RV, EA, EB, EC	6EA2-M X		X	X	
	RV, EA, EB, EC	8EB2-E X		X	X	
	RV, EA, EB, EC	8EB2-M X		X	X	
	EA, EB, EC	8EC2-MX		Δ	X	
	RV	4RV2-0 X		Х	X	
	RV	4RV2-0 X 4RV2-T X		X	X	
	RV	4RV3-0 X		X	X	
	RV	4RV3-T X		X	X	
	SS7	4NO2		Λ	X	Х
	557	4102			Λ	Λ
3	LO, GO	4ан5-в х				
	RV, EA, EB, EC	4АН5-В Х		Х	Х	
	SS7	4AH5-B			Х	Х
4	LO, GO	4AH6-C X				
	RV, EA, EB, EC	4AH6-C X		Х	Х	
	SS7	4AH6-C			Х	Х
5	LO, GO	4AH6-D X				
J	•	4AH6-D X 4AH6-D X		Х	v	
	RV, EA, EB, EC SS7	4AH6-D X 4AH6-D		Λ	X X	Х
		AUI0-D			Λ	Δ

15. Access Service Interfaces and Transmission Specifications (Cont'd)

15.1 Switched Access Service (Cont'd)

15.1.1 Local Transport Interface Groups (Cont'd)

(F) Available Premises Interface Codes (Cont'd)

Interface	Telephone Company	Premises	Feat	ure	Grou	up
Group	Switch Supervisory Signaling	Interface Code	A	В	С	D
6	LO, GO LO, GO RV, EA, EB, EC RV, EA, EB, EC SS7	4DS9-15 X 4DS9-15L X 4DS9-15 X 4DS9-15L X 4DS9-15		X X	X X X	X
7	LO, GO LO, GO RV, EA, EB, EC RV, EA, EB, EC SS7	4DS9-31 X 4DS9-31L X 4DS9-31 4DS9-31L 4DS9-31		X X	X X X	X X X
8	LO, GO LO, GO RV, EA, EB, EC RV, EA, EB, EC SS7	4DS0-63 X 4DS0-63L X 4DS0-63 X 4DS0-63L X 4DS0-63		X X	X X X	Х
9	LO, GO LO, GO RV, EA, EB, EC RV, EA, EB, EC SS7	4DS6-44 X 4DS6-44L X 4DS6-44 X 4DS6-44L 4DS6-44		X X	X X X	X X
10	LO, GO LO, GO RV, EA, EB, EC RV, EA, EB, EC SS7	4DS6-27 X 4DS6-27L X 4DS6-27 X 4DS6-27L X 4DS6-27L X 4DS6-27		X X	X X X	X

15. Access Service Interfaces and Transmission Specifications (Cont'd)

15.1 Switched Access Service (Cont'd)

15.1.2 Standard Transmission Specifications

Descriptions of the transmission specifications available with each Feature Group as a function of the Interface Group selected by the customer, are set forth in (A) through (D) following. Descriptions of each of the these Standard Transmission Specifications and the two Data Transmission Parameters mentioned are set forth respectively in (E) through (G) and 15.1.3(A) and (B) following:

(A) Feature Group A

FGA is provided with either Type B or Type C Transmission Specifications. The specifications for the associated parameters are guaranteed to the first point of switching. Type C Transmission Specifications are provided with Interface Group 1 and Type B is provided with Interface Groups 2 through 10. Type DB Data Transmission Parameters are provided with FGA to the first point of switching.

(B) Feature Group B

FGB is provided with either Type B or Type C Transmission Specifications. The specifications for the associated parameters are guaranteed to the end office when routed directly or to the first point of switching when routed via an access tandem. Type C Transmission Specifications are provided with Interface Group 1 and Type B is provided with Interface Groups 2 through 10. Type DB Data Transmission Parameters are provided with FGB to the first point of switching.

- 15. Access Service Interfaces and Transmission Specifications (Cont'd)
 - 15.1 Switched Access Service (Cont'd)
 - 15.1.2 Standard Transmission Specifications (Cont'd)
 - (C) Feature Group C

FGC is provided with either Type B or Type C Transmission Specifications as follows:

- When routed directly to the end office either Type B or Type C is provided.
- When routed to an access tandem only Type B is provided.
- Type B or Type C is provided on the transmission path from the access tandem to the end office.

Type C Transmission Specifications are provided with Interface Group 1 when routed directly to an end office. Type B is provided with Interface Groups 2 through 10, whether routed directly to an end office or to an access tandem.

Type DB Data Transmission Parameters are provided with FGC for the transmission path between the customer designated premises and the end office when directly routed to the end office, and between the customer designated premises and the access tandem and between the access tandem and the end office when routed via an access tandem.

15. Access Service Interfaces and Transmission Specifications (Cont'd)

15.1 Switched Access Service (Cont'd)

15.1.2 Standard Transmission Specifications (Cont'd)

(D) Feature Group D

- FGD is provided with either Type A, Type B or Type C Transmission Specifications as follows:
 - When routed to the end office either Type B or C is provided.
 - When routed to an access tandem only Type A is provided.
 - Type A is provided on the transmission path from the access tandem to the end office.
- Type C Transmission Specifications are provided with Interface Group 1. Type A and Type B Transmission Specifications are provided with Interface Groups 2 through 10.

Type DB Data Transmission Parameters are provided with FGD for the transmission path between the customer designated premises and the end office when directly routed to the end office. Type DA Data Transmission Parameters are provided for the transmission path between the customer designated premises and the access tandem and between the access tandem and the end office when routed via an access tandem.

(E) Type A Transmission Specifications

Type A Transmission Specifications is provided with the following parameters:

(1) Loss Deviation

The maximum Loss Deviation of the 1004 Hz loss relative to the Expected Measured Loss(EML) is $\ldots 2.0~\rm dB.$

- 15. Access Service Interfaces and Transmission Specifications (Cont'd)
 - 15.1 Switched Access Service (Cont'd)
 - 15.1.2 Standard Transmission Specifications (Cont'd)
 - (E) Type A Transmission Specifications (Cont'd)
 - (2) Attenuation Distortion

The maximum Attenuation Distortion in the 404 to 2804 Hz frequency band relative to the loss at 1004 Hz is -1.0 dB to +3.0 dB.

(3) C-Message Noise

The maximum C-Message Noise for the transmission path at the route miles listed is less than or equal to:

less than 50 32 dBrnC0 51 to 100 34 dBrnC0 101 to 200 37 dBrnC0 201 to 400 40 dBrnC0
401 to 100042 dBrnCO

(4) C-Notch Noise

The maximum C-Notch Noise, utilizing a -16 dBmO holding tone, is less than or equal to 45 dBrnCO.

15. Access Service Interfaces and Transmission Specifications (Cont'd)

- 15.1 Switched Access Service (Cont'd)
 - 15.1.2 Standard Transmission Specifications (Cont'd)
 - (E) Type A Transmission Specifications (Cont'd)
 - (5) Echo Control

Echo Control, identified as Equal Level Echo Path Loss, and expressed as Echo Return Loss and Singing Return Loss, is dependent on the routing, i.e., whether the service is routed directly from the customer's point of termination (POT) to the end office or via an access tandem. It is equal to or greater than the following:

	Echo <u>Return Loss</u>	Singing <u>Return Loss</u>
POT to Access Tandem POT to End Office	21 dB	14 dB
- Direct - Via Access Tandem	N/A 16 dB	N/A 11 dB

(6) <u>Standard Return Loss</u>

Standard Return Loss expressed as Echo Return Loss and Singing Return Loss on two-wire ports of a four-wire point of termination shall be equal to or greater than:

Echo Return Loss Singing Return Loss

5 dB

2.5 dB

15. Access Service Interfaces and Transmission Specifications (Cont'd)

- 15.1 Switched Access Service (Cont'd)
 - 15.1.2 Standard Transmission Specifications (Cont'd)
 - Type B Transmission Specifications (F)

Type B Transmission Specifications are provided with the following parameters:

Loss Deviation (1)

> The maximum Loss Deviation of the 1004 Hz loss relative to the Expected Measured Loss (EML) is +/-2.5 dB.

Attenuation Distortion (2)

> The maximum Attenuation Distortion in the 404 to 2804 Hz frequency band relative to loss at 1004 Hz is -2.0 dB to +4.0 dB.

(3) C-Message Noise

> The maximum C-Message Noise for the transmission path at the route miles listed is less than or equal to:

Route Miles	<u>C-Message No</u> Type Bl	<u>oise*</u> Type B2
less than 50 51 to 100 101 to 200 201 to 400 401 to 1000	32 dBrnCO 33 dBrnCO 35 dBrnCO 37 dBrnCO 39 dBrnCO 45	40 dBrnCO 43 dBrnCO

(4) C-Notch Noise

> The maximum C-Notch Noise, utilizing a -16 dBm0 holding tone is less than or equal to 47 dBrnCO.

* For Feature Groups C and D only Type B2 will be provided. For Feature Groups A and B, Type B1 or B2 will be provided as set forth in Technical Reference GR-334-CORE.

Issued: May 23, 2002

- 15. Access Service Interfaces and Transmission Specifications (Cont'd)
 - 15.1 Switched Access Service (Cont'd)
 - 15.1.2 Standard Transmission Specifications (Cont'd)
 - (F) Type B Transmission Specifications (Cont'd)
 - (5) <u>Echo Control</u>

Echo Control, identified as Impedance Balance for FGA and FGB and Equal Level Echo Path Loss for FGC and FGD, and expressed as Echo Return Loss (ERL) and Singing Return Loss (SRL), is dependent on the routing, i.e., whether the service is routed directly from the customer's point of termination (POT) to the end office or via an access tandem. The ERL and SRL also differ by Feature Group, type of termination, and type of transmission path. They are greater than or equal to the following:

	Echo	Singing
	Return Loss	Return Loss
 POT to Access Tandem Terminated in 4-Wire trunk Terminated in 2-Wire trunk 	21 dB 16 dB	14 dB 11 dB
POT to End Office - Direct - Via Access Tandem	16 dB	11 dB
. For FGB access . For FGC access	8 dB	4 dB
(Effective 4-Wire trans- mission path at end office . For FGC access (Effective 2-Wire trans- mission path	e) 16 dB	11 dB
at end office	e) 13 dB	6 dB

- 15. Access Service Interfaces and Transmission Specifications (Cont'd)
 - 15.1 Switched Access Service (Cont'd)
 - 15.1.2 Standard Transmission Specifications (Cont'd)
 - (F) Type B Transmission Specifications (Cont'd)
 - (6) Standard Return Loss

5 dB

Standard Return Loss, expressed as Echo Return Loss and Singing Return Loss, on two-wire ports of a four-wire point of termination shall be equal to or greater than:

Echo Return Loss Singing Return Loss

2.5 dB

(G) Type C Transmission Specifications

Type C Transmission Specifications are provided with the following parameters:

(1) Loss Deviation

The maximum Loss Deviation of the 1004 Hz loss relative to the Expected Measured Loss (EML) is +/- 3.0 dB.

(2) Attenuation Distortion

The maximum Attenuation Distortion in the 404 to 2804 Hz frequency band relative to loss at 1004 Hz is -2.0 dB to +5.5 dB.

15. Access Service Interfaces and Transmission Specifications (Cont'd)

- 15.1 Switched Access Service (Cont'd)
 - 15.1.2 Standard Transmission Specifications (Cont'd)
 - (G) Type C Transmission Specifications (Cont'd)
 - (3) C-Message Noise

The maximum C-Message Noise for the transmission path at the route miles listed is less than or equal to:

	C-Message	Noise*
Route Miles	Туре С1	Туре С2
less than 50	32 dBrnCO	38 dBrnCO
51 to 100	33 dBrnCO	39 dBrnCO
101 to 200	35 dBrnCO	41 dBrnCO
201 to 400	37 dBrnCO	43 dBrnCO
401 to 1000	39 dBrnCO	45 dBrnCO

(4) C-Notch Noise

The maximum C-Notch Noise, utilizing a -16 dBm0 holding tone is less than or equal to 47 dBrnCO.

* For Feature Groups C and D only Type C2 will be provided. For Feature Groups A and B, Type C1 or C2 will be provided as set forth in Technical Reference GR-334-CORE.

Issued: May 23, 2002

15. Access Service Interfaces and Transmission Specifications (Cont'd)

- 15.1 Switched Access Service (Cont'd)
 - 15.1.2 Standard Transmission Specifications (Cont'd)
 - (G) Type C Transmission Specifications (Cont'd)
 - (5) Echo Control

Echo Control, identified as Return Loss and expressed as Echo Return Loss and Singing Return Loss is dependent on the routing, i.e., whether the service is routed directly from the customer's point of termination (POT) to the end office or via an access tandem. It is equal to or greater than the following:

	Echo <u>Return Loss</u>	Singing <u>Return Loss</u>
POT to Access Tandem	13 dB	6 dB
POT to End Office - Direct - Via Access Tandem (for FGB only)	13 dB 8 dB	6 dB 4 dB

15.1.3 Data Transmission Parameters

Two types of Data Transmission Parameters, i.e., Type DA and Type DB, are provided for the Feature Group arrangements. Type DB is provided with Feature Groups A, B and C and also with Feature Group D when Feature Group D is directly routed to the end office. Type DA is only provided with Feature Group D and only when routed via an access tandem. Following are descriptions of each.

- (A) Data Transmission Parameters Type DA
 - (1) Signal to C-Notched Noise Ratio

The Signal to C-Notched Noise Ratio is equal to or greater than 33 dB.

- 15. Access Service Interfaces and Transmission Specifications (Cont'd)
 - 15.1 Switched Access Service (Cont'd)
 - 15.1.3 Data Transmission Parameters (Cont'd)
 - (A) Data Transmission Parameters Type DA (Cont'd)
 - (2) Envelope Delay Distortion

The maximum Envelope Delay Distortion for the frequency bands and route miles specified is:

604 to 2804 Hz

less than 50 route miles	500 microseconds
equal to or greater than	
50 route miles	900 microseconds

1004 to 2404 Hz

less than 50 route miles	200	microseconds
equal to or greater than		
50 route miles	400	microseconds

(3) Impulse Noise Counts

The Impulse Noise Counts exceeding a 65 dBrnCO threshold in 15 minutes is no more than 15 counts.

(4) Intermodulation Distortion

The Second Order (R2) and Third Order (R3) Intermodulation Distortion products are equal to or greater than:

Second	d Order	(R2)	33	dB
Third	Order	(R3)	37	dB

15. Access Service Interfaces and Transmission Specifications (Cont'd)

- 15.1 Switched Access Service (Cont'd)
 - 15.1.3 Data Transmission Parameters (Cont'd)
 - (A) Data Transmission Parameters Type DA (Cont'd)
 - (5) Phase Jitter

The Phase Jitter over the 4-300 Hz frequency band is less than or equal to 5^{\forall} peak-to-peak.

(6) Frequency Shift

The maximum Frequency Shift does not exceed -2 to $+2~\mathrm{Hz}\,.$

- (B) Data Transmission Parameters Type DB
 - (1) Signal to C-Notched Noise Ratio

The Signal to C-Notched Noise Ratio is equal to or greater than 30 dB.

(2) Envelope Delay Distortion

The maximum Envelope Delay Distortion for the frequency bands and route miles specified is:

604 to 2804 Hz

less than 50 route miles	800 microseconds
equal to or greater than	
50 route miles	1000 microseconds

1004 to 2404 Hz

less than 50 route miles	320 microseconds
equal to or greater than	
50 route miles	500 microseconds

- 15. Access Service Interfaces and Transmission Specifications (Cont'd)
 - 15.1 <u>Switched Access Service</u> (Cont'd)
 - 15.1.3 Data Transmission Parameters (Cont'd)
 - (B) Data Transmission Parameters Type DB (Cont'd)
 - (3) Impulse Noise Counts

The Impulse Noise Counts exceeding a 67 dBrnCO threshold in 15 minutes is no more than 15 counts.

(4) Intermodulation Distortion

The Second Order (R2) and Third Order (R3) Intermodulation Distortion products are equal to or greater than:

Second Order (R2) 31 dB Third Order (R3) 34 dB

(5) Phase Jitter

The Phase Jitter over the 4-300 Hz frequency band is less than or equal to $7\square$ peak-to-peak.

(6) Frequency Shift

The maximum Frequency Shift does not exceed -2 to $+2\ \text{Hz}\,.$

15. Access Service Interfaces and Transmission Specifications (Cont'd)

15.2 Special Access Service

This section explains and lists the codes that the customer must specify when ordering Special Access Service, Switched Access Entrance Facilities, and Voice Grade and High Capacity Direct Trunked Transport. These codes provide a standardized means to relate the services being ordered to Special Access Service offerings contained in Section 7. preceding.

When ordering, the type of Special Access Service or Switched Access Entrance Facility or Direct Trunked Transport is described by two code sets, the Network Channel (NC) code and the Network Channel Interface (NCI) codes.

The Network Channel (NC) code consists of two elements. Element one is a Channel Service Code (character positions 1 and 2) that describes the channel service type in an abbreviated form. Element two is an Optional Feature Code (character positions 3 and 4) that identifies option codes available for each channel service code, such as Cconditioning or Improved Return Loss.

The Network Channel Interface (NCI) is used to identify interface specifications associated with a particular channel. This code describes the total wires, protocol, impedance, protocol options and transmission level point(s) reflecting physical and electrical characteristics between the Telephone Company and the customer.

On the following 3 pages are examples which explain the specific characters of the codes and which reference matrices and charts used in developing the codes. Included in the matrices are Service Designator (SD) codes which are used to identify variations of service within service types (e.g., TG1 = Telegraph). The SD and NC codes are displayed as components of the matrices designated as Technical Specifications packages in (A) through (G) following. Through the use of these matrices, SD codes may be converted to NC codes for service ordering purposes.

A chart is also provided in 15.2.2(A) following which contains information necessary to develop NCI codes.

15. Access Service Interfaces and Transmission Specifications (Cont'd)

15.2 Special Access Service (Cont'd)

Comprehensive lists of allowed Network Channel (NC) and Network Channel Interface (NCI) codes are contained in Special Report SR-STS-000307. However, not all services contained in this Special Report may be offered by the Telephone Company at this time.

Lastly, 15.2.2 following provides a list of compatible Network Channel Interfaces inasmuch as the Network Channel Interfaces associated with a given service need not always be the same, but all must be compatible.

Example No. 1: If the customer wishes to order a 4-wire voice grade circuit with 600 Ohms impedance, capable of data transmission, and with improved return loss, the customer might specify the following:

NC	NCI	SECNCI
LG-R	04DB2	04DA2-S

NC Code:

LG =	Voice Grade Channel Service, VG6	
-R =	Improved Return Loss	

NCI Code:

04 = Number of physical wires at CDP DB = Data stream in VF frequency band at the customer designated main terminal location 2 = 600 Ohms impedance

SECNCI (Secondary NCI Code):

- 04 = Number of physical wires at CDP
- DA = Data stream in VG frequency at the customer
- designated secondary terminal location
- 2 = 600 Ohms impedance
- S = Sealing current option for 4-wire transmission

In the above example the NCI (Network Channel Interface) code is the interface requested at the customer's POT (Point of Termination) and the SECNCI (Secondary Network Channel Interface) code represents the interface at the end office serving the End User.

15. Access Service Interfaces and Transmission Specifications (Cont'd)

15.2 Special Access Service (Cont'd)

Example No. 2: If the customer wishes to order a FX circuit to a station, with 600 Ohms impedance, loop start signaling, which is 4-wire at the CDP and 2-wire at the end-user, the customer might specify:

NC	NCI	SECNCI
LC	04L02	02LS2

NC Code: LC = Voice Grade Channel Service, VG2 -- = No Optional Features

NCI Code: 04 = Number of physical wires at CDP LO = Loop start, loop signaling - open end 2 = 600 Ohms impedance

SECNCI (Secondary NCI Code): 02 = Number of physical wires at CDP LS = Loop start signaling - closed end 2 = 600 Ohms impedance

Example No. 3: If the customer wishes to order a 1.544 Mbps Hi-cap facility with no channel options such as CO multiplexing, the customer might specify the following:

NC
HC--NCI
04DS9-15SECNCI
04DS9-15NC Code:
HC = High Capacity Channel Service, HC1
-- = No Optional FeaturesNCI, SECNCI Code:
04 = Number of physical wires at CDP
DS = Digital hierarchy interface

9 = 100 Ohms impedance 15 = 1.544 Mbps (DS1) format

15. Access Service Interfaces and Transmission Specifications (Cont'd)

15.2 Special Access Service (Cont'd)

(-)

15.2.1 Network Channel (NC) Codes

In order to determine the NC code appropriate for the service to be ordered, the type of Special Access Service the customer wishes must be identified. This identification is accomplished by a Service Designator (SD) code. The broad categories of Service Designator codes (e.g., VG, MT, TG, etc.) are set forth in Section 7. preceding.

Having determined the specific service type to be ordered and its SD code, and having used the appropriate Technical Publication, the customer should match the SD code to the NC code using the following matrices. Once the NC code has been determined, the Network Channel Interface (NCI) code may be developed using the information set forth in 15.2.2 following.

(A)	Technical	Specifications	Packages	Metallic	Service
(11)	reennrear	opeerreactons	raonagoo	HOCULTIO	0011100

	Package				
SD Code NC Code	MTC* MQ	MT1 NT	MT2 NU	-	MT3 NV
Parameter					
DC Resistance Between Conductors Loop Resistance Shunt Capacitance X	X X	Х	Х	Х	Х
Optional Features and Functions					
Three Premises Bridging Series Bridging	X X	Х	Х		Х

All parameters are available within ranges selected by the customer where technically feasible.

Issued: May 23, 2002

15. Access Service Interfaces and Transmission Specifications (Cont'd)

- 15.2 Special Access Service (Cont'd)
 - 15.2.1 Network Channel (NC) Codes (Cont'd)
 - (B) <u>Technical Specifications Packages Telegraph Grade</u> <u>Service</u>

		Package	
SD Code	TGC*	TG1_	TG2
NC Code	NQ	NW	NY
Parameter			
Telegraph Distortion	Х	Х	Х
Optional Features and Functions			
Telegraph Bridging	Х	Х	Х

* All parameters are available within ranges selected by the customer where technically feasible.

Issued: May 23, 2002

15. Access Service Interfaces and Transmission Specifications (Cont'd)

15.2 Special Access Service (Cont'd)

15.2.1 Network Channel (NC) Codes (Cont'd)

(C) Technical Specifications Packages Voice Grade Service

						Pa	ckag	e VG	;-					
SD Code NC Code	<u>C</u> * LQ	<u>1</u> LB	<u>2</u> LC	<u>3</u> LD	<u>4</u> LE	<u>5</u> LF	<u>6</u> LG	<u>7</u> LH	<u>8</u> LJ	<u>9</u> LK	<u>10</u> LN	<u>11</u> <u>LP</u>	<u>12</u> <u>LR</u>	W SE
Parameter														
Attenuation														
Distortion	Х	Х	Х	Х	Х	Х	Х	Х	Х	Х	Х	Х	Х	Х
C-Message Noise	Х	Х	Х	Х	Х	Х	Х	Х	Х	Х	Х	Х	Х	Х
Echo Control	Х	Х	Х	Х		Х		Х	Х			Х	Х	Х
Envelope Delay														
Distortion	Х						Х	Х	Х	Х	Х	Х	Х	Х
Frequency Shift	Х						Х	Х	Х	Х	Х	Х	Х	Х
Impulse Noise	Х					Х	Х	Х	Х	Х	Х	Х	Х	Х
Intermodulation														
Distortion	Х						Х	Х	Х	Х	Х	Х		Х
Loss Deviation	Х	Х	Х	Х	Х	Х	Х	Х	Х	Х	Х	Х	Х	Х
Phase Hits, Gain														
Hits, and Dropouts	Х													
Phase Jitter	Х						Х	Х	Х	Х	Х	Х		Х
Signal-to-C														
Message Noise					Х									
Signal-to-C														
Notch Noise	Х					Х	Х	Х	Х	Х	Х	Х	Х	Х

* The desired parameters are selected by the customer from the list of available parameters.

Issued: May 23, 2002

15. Access Service Interfaces and Transmission Specifications (Cont'd)

15.2 Special Access Service (Cont'd)

15.2.1 Network Channel (NC) Codes (Cont'd)

	Techni		Spec	ific	atic	ons P	acka	ges	Voic	e Gr	ade S	ervi	ce	
	(Cont	d)				D	1	110						
	<u>0</u> +	1	2	2	1		kage				1.0	1 1	1.0	7.7
SD Code NC Code	$\frac{C*}{LQ}$	<u>1</u> LB	<u>2</u> LC	<u>3</u> LD	$\frac{4}{\text{LE}}$	<u>5</u> LF	<u>6</u> LG	<u>7</u> LH	<u>8</u> LJ	<u>9</u> LK	$\frac{10}{LN}$	$\frac{11}{LP}$	$\frac{12}{LR}$	<u>w</u> SE
NC COde	цŲ	ЦВ		<u>U</u>	ഥ		ЪG	ЦЦ		꼬			LR	SE
Optional Features														
and Functions														
Central Office														
Bridging														
Capability	Х		Х			Х	Х				Х	Х	Х	
Central Office														
Multiplexing	Х						Х							
Conditioning:														
. С-Туре	Х					Х	Х	Х	Х	Х	Х			
. Improved														
Attenuation														
Distortion	Х					Х	Х	Х	Х	Х	Х			
. Improved Envelope														
Delay Distortion	n X					Х	Х	Х	Х	Х	Х			
. Sealing Current	Х						Х							
.Data Capability	Х						Х	Х			Х			
. Telephoto														
Capability	Х											Х		
Customer Specified														
Premises Receive														
Level	Х		Х	Х				Х	Х	Х				
Improved Return Loss														
for Effective														
Four-Wire														
Transmission	Х	Х	Х	Х	Х	Х	Х	Х	Х	Х	Х	Х	Х	
For Effective														
Two-Wire														
Transmission	Х		Х	Х				Х						
Improved Two-Wire														
Voice Transmission														Х
PPSN Interface										37				
Arrangement	Х									Х				
Selective Signaling	v		v			v	v				V	v	v	
Arrangement	X X	Х	X X	Х		Х	Х	Х	Х	Х	Х	Х	Х	
Signaling Capability Transfer Arrangement	X X	X X	X X	X X	Х	Х	Х	X X	X X	X X	Х	Х	Х	
TTANSTET ATTANYEMENT	Λ	Λ	Λ	Λ	Λ	Λ	Δ	Λ	Λ	Δ	Λ	Δ	Λ	

Issued: May 23, 2002

15. Access Service Interfaces and Transmission Specifications (Cont'd)

15.2 Special Access Service (Cont'd)

15.2.1 Network Channel (NC) Codes (Cont'd)

(D) <u>Technical Specifications Packages Program Audio</u> <u>Service</u>

	Pac	kage				
	SD Code	APC*	AP1	AP2	AP3	AP4
	NC Code	PQ	PE	PF	PJ	PK
Parameter						
Actual Measur	ed Loss	Х	Х	Х	Х	Х
Amplitude Tra	cking	Х				
Crosstalk		Х	Х	Х	Х	Х
Distortion Tr	acking	Х				
Gain/Frequenc	У					
Distortion		Х	Х	Х	Х	Х
Group Delay		Х				
Noise		Х	Х	Х	Х	Х
Phrase Tracki	ng	Х				
Short-Term Ga	in					
Stability		Х				
Short-Term Lo	SS	Х				
Total Distort	ion	Х	Х	Х	Х	Х
<u>Optional Feat</u> and Functio						
Central Offic	e Bridging					
Capability		Х	Х	Х	Х	Х
Gain Conditio	ning	Х	Х	Х	Х	Х
Stereo	2	Х				Х

* The desired parameters are selected by the customer from the list of available parameters.

Issued: May 23, 2002

15. Access Service Interfaces and Transmission Specifications (Cont'd)

15.2 Special Access Service (Cont'd)

15.2.1 Network Channel (NC) Codes (Cont'd)

(E) Technical Specifications Packages Video Service

Package			
SD Code	TVC*	TV1	TV2
NC Code	ΤQ	TV	TW
Video Parameters			
Insertion Gain	Х	Х	Х
Field-Time Distortion	Х	Х	Х
Line-Time Distortion	Х	Х	Х
Short-Time Distortion	Х	Х	Х
Chrominance-Luminance Gain			
Inequality	Х	Х	Х
Chrominance-Luminance Delay			
Inequality	Х	Х	Х
Amplitude/Frequency Characteristic	Х	Х	Х
Luminance Non-Linear Distortion	Х	Х	Х
Chrominance Non-Linear Gain			
Distortion	Х	Х	Х
Chrominance Non-Linear Phase			
Distortion	Х	Х	Х
Transient Synchronizing Signal			
Non-Linearty	Х	Х	Х
Dynamic Gain Distortion			
- Picture Signal	Х	Х	Х
- Synchronizing Signal	Х	Х	Х
Differential Gain	Х	Х	Х
Differential Phase	Х	Х	Х
Chrominance-Luminance Intermodulation	Х	Х	Х

* The desired parameters are selected by the customer from the list of available parameters.

- 15. Access Service Interfaces and Transmission Specifications (Cont'd)
 - 15.2 Special Access Service (Cont'd)
 - 15.2.1 Network Channel (NC) Codes (Cont'd)
 - (E) <u>Technical Specifications Packages Video Service</u> (Cont'd)

Package SD Code NC Code	$\frac{\text{TVC}^{\star}}{\text{TQ}}$	TV1 TV	TV2 TW
Audio Channel Parameters Associated with Video Service			
Insertion Gain Amplitude/Frequency Characteristic Total Harmonic Distortion & Noise Maximum Steady-State Test Levels Gain Differential Between Channels Phase Differential Between Channels	X X X X X X	X X X X X X X	X X X X
Crosstalk Audio-To-Video Time Differential	X X	X X	X X

* The desired parameters are selected by the customer from the list of available parameters.

15. Access Service Interfaces and Transmission Specifications (Cont'd)

15.2 Special Access Service (Cont'd)

15.2.1 Network Channel (NC) Codes (Cont'd)

(F) <u>Technical Specifications Packages Digital Data</u> <u>Service</u>

		Pa	acka	ge		
SD Code NC Code	DA1 XA	DA2 XB			DA5 XE	DA6 YN
Parameter/Hubbed						
Error-Free Seconds	Х	Х	Х	Х	Х	Х
Optional Features and Functions/Hubbed						
Central Office Bridging Capability X	Х	Х	Х	Х	Х	
PPSN Interface Transfer Arrangement	Х	Х	Х	Х	Х	Х
Transfer Arrangement	Х	Х	Х	Х	Х	Х

The Telephone Company will provide a channel capable of meeting a monthly average performance equal to or greater than 99.875% error-free seconds (if provided through a Digital Data hub) while the channel is in service, if it is measured through a CSU equivalent.

Optional Features and Functions/Non-Hubbed

Public Packet Data Arrangement

Х Х

15. Access Service Interfaces and Transmission Specifications (Cont'd)

- 15.2 Special Access Service (Cont'd)
 - 15.2.1 Network Channel (NC) Codes (Cont'd)
 - (G) <u>Technical Specifications Packages High Capacity</u> <u>Service</u>

			Pa	ackage	2	
SD Code NC Code	HC0 HS		HC1C HD	HC2 HE	HC3 HF	HC4 HG
Parameters						
Error-Free Seconds	Х					
Optional Features and Functions						
Automatic Loop Transfer		Х				
Central Office Multiplexing: DS4 to DS1 DS3 to DS1 DS2 to DS1				Х	Х	Х
DS1C to DS1 DS1 to Voice DS1 to DS0 DS0 to Subrate	* X	X X X				
Transfer Arrangement Clear Channel Capabil:	ity	X X				

A channel with technical specifications package HC1 will be capable of an error-free second performance of 98.75% over a continuous 24 hour period as measured at the 1.544 Mbps rate through a CSU equivalent.

* Available only on a channel of 1.544 Mbps facility to a Telephone Company Hub.

15. Access Service Interfaces and Transmission Specifications (Cont'd)

15.2 <u>Special Access Service</u> (Cont'd)

15.2.1 Network Channel (NC) Codes (Cont'd)

(H) <u>Technical Specifications Packages Synchronous</u> Optical Channel Service

			Package
SD Code NC Code	<u>OC3</u> <u>OB</u>	<u>OC12</u> <u>OD</u>	
Parameters			
Error-Free Seconds	Х	Х	
Optional Features and Functions			
Customer Premises Multiplexing: OC12 to OC3 OC12 to OC3c OC12 to DS3 OC12 to DS1 OC3 to STS-1 OC3 to DS3X OC3 to DS1X	X X X X	Х	
Central Office Multiplexing: OC12 to OC3 OC12 to OC3c OC3 to DS3 OC3 to DS1	X X X	Х	

Issued: May 23, 2002

15. Access Service Interfaces and Transmission Specifications (Cont'd)

- 15.2 Special Access Service (Cont'd)
 - 15.2.2 Network Channel Interface (NCI) Codes

The electrical interface with the Telephone Company for Special Access Services, is defined by an interface code. There are interface codes for both the customer designated premises and the point of termination. Three examples of NCI codes are found in 15.2 preceeding.

15. Access Service Interfaces and Transmission Specifications (Cont'd)

- 15.2 Special Access Service (Cont'd)
 - 15.2.2 Network Channel Interface (NCI) Codes (Cont'd)
 - (A) Parameter Codes and Options
 - Parameter

Code	<u>Option</u>	Definition
AB -		accepts 20 Hz ringing signal at customer's point of termination
AC -		accepts 20 Hz ringing signal at customer's end user's point of termination
AH -		analog high capacity interface
-	В	60 kHz to 108 kHz (12 channels)
-	С	312 kHz to 552 kHz (60 channels)
-	D	564 kHz to 3084 kHz (600 channels)
СТ -		Centrex Tie Trunk Termination
cs -		digital hierarchy interface at Digital Cross Connect
		System (DCS)
-	15	1.544 Mbps (DS1) ANSI Extended Superframe (ESF)
		Format and B8ZS Clear Channel Capability
-	15A	1.544 Mbps (DS1) Superframe (SF) format
-	15B	1.544 Mbps (DS1) Superframe (SF) format and B8ZS
		Clear Channel Capability
- 15K 1.544	Mbps (DS)	1) Extended Superframe (ESF)
DA -	-	data stream in VF frequency band at customer's end
		user's point of termination
DB -		data stream in VF frequency band at customer's point
		of termination
-	10	VF for TG1 and TG2
-	43	VF for 43 Telegraph Carrier type signals,
		TG1 and TG2
DC -		direct current or voltage
-	1	monitoring interface with series RC combination
		(McCulloh format)
-	2	Telephone Company energized alarm channel
-	3	Metallic facilities (DC continuity) for direct
		current/low frequency control signals or slow speed
		data (30 baud)
DATAPHONE Se	lect-A-St	tation (and TABS) interface at customer's point of
termination		
DATAPHONE Se	lect-A-St	cation (and TABS) interface at the customer's end
user's point		

DD -

DE -

15. Access Service Interfaces and Transmission Specifications (Cont'd)

15.2 Special Access Service (Cont'd)

15.2.2 <u>Network Channel Interface (NCI) Codes</u> (Cont'd)

(A) <u>Parameter Codes and Options</u> (Cont'd)

Parameter (Cont'd)

Code	Option	Definition
DS - - -	15 15E	digital hierarchy interface 1.544 Mbps (DS1) format per PUB 62411 plus D4 8-bit PCM encoded in one 64 kbps of the DS1 signal
-	15F	8-bit PCM encoded in two 64 kbps of the DS1 signal
-	15G	8-bit PCM encoded in three 64 kbps of the DS1 signal
-	15H	14/11-bit PCM encoded in six 64 kbps of the DS1 signal
_	15J 15K	1.544 Mbps format per PUB 62411 1.544 Mbps format per PUB 62411 plus extended framing format
- - -	15L 27 27L	1.544 Mbps (DS1) with SF signaling 274.176 Mbps (DS4) 274.176 Mbps (DS4) with SF signaling
- - -	31 31L 44	3.152 Mbps (DS1C) 3.152 Mbps (DS1C) with SF signaling 44.736 Mbps (DS3)
	44L 63 63L	44.736 Mbps (DS3) with SF signaling 6.312 Mbps (DS2) 6.312 Mbps (DS2) with SF signaling
DU - - - -	24 48 19 56 96	digital access interface 2.4 kbps 4.8 kbps 19.2 kbps 56.0 kbps 9.6 kbps
- - -	64 A B C	64.0 kbps 1.544 Mbps format per PUB 62411 1.544 Mbps format per PUB 62411 plus D4 1.544 Mbps format per PUB 62411 plus extended
_	1KN	framing format 1.544 Mbps ANSI Extended Superframe (ESF) Format
-	1SN	without line power 1.544 Mbps ANSI Extended Superframe (ESF) Format with B8ZS Clear Channel Capability and without
-	AN	line power 1.544 Mbps free-framing format without line power (only avail. to U.S. Govt. agencies)
-	BN	1.544 Mbps Superframe (SF) Format without line power
-	DN	1.544 Mbps Superframe (SF) Format with B8ZS Clear Channel Capability without line power
DX -		duplex signaling interface at customer's point of termination
DY -		duplex signaling interface at customer's end user's point of termination

15. Access Service Interfaces and Transmission Specifications (Cont'd)

- 15.2 Special Access Service (Cont'd)
 - 15.2.2 Network Channel Interface (NCI) Codes (Cont'd)

(A) Parameter Codes and Options (Cont'd)

Parameter (Cont'd)

Code	Option	Definition
EA -	E	Type I E&M Lead Signaling. Customer at POT or customer's end user at POT originates on E Lead.
EA -	М	Type I E&M Lead Signaling. Customer at POT or customer's end user at POT originates on M Lead.
EB -	E	Type II E&M Lead Signaling. Customer at POT or customer's end user at POT originates on E Lead.
EB -	M	Type II E&M Lead Signaling. Customer at POT or customer's end user at POT originates on M Lead.
EC - EX -		Type III E&M signaling at customer POT tandem channel unit signaling for loop start or ground start and customer supplies open end (dial tone, etc.) functions.
EX -	В	tandem channel unit signaling for loop start or ground start and customer supplies closed end (dial pulsing, etc.) functions.
FC -	B	Fiber Optic Interface OC3, OC3c OC12
GO -		ground start loop signaling - open end function by customer or customer's end user
GS -		ground start loop signaling - closed end function by customer or customer's end user
IA - LA -		E.I.A. (25 pin RS-232) end user loop start loop signaling - Type A OPS registered port open end
LB -		end user loop start loop signaling - Type B OPS registered port open end
LC -		end user loop start loop signaling - Type C OPS registered port open end
LO -		loop start loop signaling - open end function by customer or customer's end user
LR -		20 Hz automatic ringdown interface at customer with Telephone Company provided PLAR
LS -		loop start loop signaling - closed end function by customer or customer's end user
NO -		no signaling interface, transmission only

15. Access Service Interfaces and Transmission Specifications (Cont'd)

- 15.2 Special Access Service (Cont'd)
 - 15.2.2 Network Channel Interface (NCI) Codes (Cont'd)

(A) Parameter Codes and Options (Cont'd)

Parameter (Cont'd)

Code Option		on <u>Definition</u>
PG - - - -	1 3 5 8	program transmission - no dc signaling nominal frequency from 50 to 15000 Hz nominal frequency from 200 to 3500 Hz nominal frequency from 100 to 5000 Hz nominal frequency from 50 to 8000 Hz
PR -	0	protective relaying*
RV -	0	reverse battery signaling, one way operation, originate by customer
-	Т	reverse battery signaling, one way operation, terminate function by customer or customer's end user
SF -		single frequency signaling with VF band at either customer POT or customer's end user POT
SO -		SONET Optical
	- AB	Long Range Multilongitudinal Mode (LR1-MLM) Bidirectional Ring
	– AU	
	- BB	Bidirectional Ring
- BU	- СВ	LRI-SLM Unidirectional Ring Intermediate Range Multilongitudinal Mode (IR1- MLM) Bidirectional Ring
	- CU	IR1-MLM Unidirectional Ring
	- DB	Intermediate Range Single Longitudinal Mode(IR1- SLM) Bidirectional Ring
	– DU	IR1-SLM Unidirectional Ring
	- EB	Emitting Diode (SR-MLM/LED) Bidirectional Ring
	- EU	SR-MLM/LED Unidirectional Ring
	- FB	Short Range Multilongitudinal Mode (SR-MLM) Bidirectional Ring
	- FU	SR-MLM Unidirectional Ring

* Available only for the transmission of audio tone protective relaying signals used in the protection of electric power systems during fault conditions.

15. Access Service Interfaces and Transmission Specifications (Cont'd)

15.2 <u>Special Access Service</u> (Cont'd)

15.2.2 <u>Network Channel Interface (NCI) Codes</u> (Cont'd)

(A) Parameter Codes and Options (Cont'd)

Parameter (Cont'd)

<u>Code</u>	Code Option Definition								
ST - -	A	Synchronous Transmission Signal (STS) STS1							
TF - TT -		telephotograph interface telegraph/teletypewriter interface at either customer POT or customer's end user POT							
-	2	20.0 milliamperes							
-	3	3.0 milliamperes							
-	6	62.5 milliamperes							
TV -		television interface							
-	1	combined (diplexed) video and one audio signal							
-	2	combined (diplexed) video and two audio signals							
-	5	video plus one (or two) audio 5 kHz signal(s) or one (or two) two wire							
-	or one (or two) two wire 15 video plus one (or two) audio 15 kHz signal(s)								

15. Access Service Interfaces and Transmission Specifications (Cont'd)

- 15.2 Special Access Service (Cont'd)
 - 15.2.2 Network Channel Interface (NCI) Codes (Cont'd)
 - (B) Impedance

The nominal reference impedance with which the channel will be terminated for the purpose of evaluating transmission performance:

Value (ohms)	Code(s)
110	0
150	1
600	2
900	3+
135	5
75	6
124	7
Variable	8
100	9
Fiber	F
Radio	R

+ For those interface codes with a 4-wire transmission path at the customer designated POT, rather than a standard 900 ohm impedance the code (3) denotes a customer provided transmission equipment termination. Such terminations were provided to customers in accordance with the F.C.C. Docket No. 20099 Settlement Agreement.

Issued: May 23, 2002

15. Access Service Interfaces and Transmission Specifications (Cont'd)

- 15.2 Special Access Service (Cont'd)
 - 15.2.2 Network Channel Interface (NCI) Codes (Cont'd)
 - (C) Compatible Network Channel Interfaces

The following tables show the Network Channel Interface codes (NCIs) which are compatible:

(1) Metallic

Compatibl	le CIs
2DC8-1	2DC8-2
2DC8-3	2DC8-3
4DS8- 4DS8-	2DC8-1 2DC8-2

(2) <u>Telegraph Grade</u>

Compatible	CIS	Compatibl	e CIs
2DB2-10	10IA8 2TT2-2 4TT2-2	4DB2-10	10IA8 2TT2-2 4TT2-2
2DB2-43*	10IA8 2TT2-2 2TT2-6 4TT2-2	4DB2-43*	10IA8 2TT2-6 4TT2-2
2TT2-2	2TT2-2	4DS8-	10IA8 2TT2-2 2TT2-6
2TT2-3	2TT2-2 4TT2-2		4TT2-6 4TT2-6
2TT2-6	2TT2-6 4TT2-6	4TT2-2	4TT2-2
	1112 0	4TT2-6	2TT2-6

* Supplemental Channel Assignment information required.

15. Access Service Interfaces and Transmission Specifications (Cont'd)

15.2 Special Access Service (Cont'd)

15.2.2 <u>Network Channel Interface (NCI) Codes</u> (Cont'd)

(C) Compatible Network Channel Interfaces (Cont'd)

(3) <u>Voice Grade</u>

Compatible CIs		Compatible CIs		Compatib	Compatible CIs	
2AB2	2AC2	2DB2	2DA2	2LR2	2LR2	
2AB3	2AC2	2DB3	2DA2	2LR3	2LR2	
2CT3	2DY2 4DS8 4DX2 4DX3 4DY2	2DX3	2LA2 2LB2 2LC2 2LO3 2LS2	2LS	2GS 2LS 4GS 4LS	
	4EA2-E 4EA2-M 4SF2	2G02	2LS3 2GS2	2182	2LA2 2LB2 2LC2	
	4SF3 6DX2 6DY2 6DY3 6EA2-E	2G03	2GS3 2GS2 2GS3	2153	2LA2 2LB2 2LC2	
	6EA2-E 6EA2-M 6EB2-E 6EB2-M	2GS2GS	2LS 4GS	2NO2	2DA2 2NO2	
	6EB3-E 8EB2-E		4LS	2NO3	2NO2 2PR2	
	8EB2-M 8EC2 9DY2	2L02	2LS2 2LS3	2TF3	2TF2	
	9DY3 9EA2 9EA3	2103	2LS2 2LS3			

15. Access Service Interfaces and Transmission Specifications (Cont'd)

15.2 Special Access Service (Cont'd)

15.2.2 <u>Network Channel Interface (NCI) Codes</u> (Cont'd)

(C) <u>Compatible Network Channel Interfaces</u> (Cont'd)

(3) Voice Grade (Cont'd)

Compati	ble CIs	Compatik	ole CIs	Compatible CIs
4AB2	2AC2 4AB2 4AC2 4SF2			
4AB3	2AC2 4AC2 4SF2			
4AC2	2AC2 4AC2			
		4DS8-	2AC2 2DA2 2DY2 2GO2	4DS8-4DG2 4LR2 4LS2 4NO2
4DA2	4DA2		2G02 2G03 2GS2	4N02 4PR2 4RV2-T
4DB2	2DA2 2NO2 2PR2 4DA2 4DB2 4NO2 4PR2 6DA2		2GS3 2LA2 2LB2 2LC2 2LO2 2LO3 2LR2 2LS2 2LS3	4SF2 4SF3 4TF2 6DA2 6DY2 6DY3 6EA2-E 6EA2-M 6EB2-E
4DD3	2DE2 4DE2		2NO2 2PR2 2RV2-T 2TF2 4AC2 4DA2 4DE2 4DX2 4DX3 4DY2 4EA2-E 4EA2-M	6EB2-M 6GS2 6LS2 8EB2-E 8EB2-M 9DY2 9DY3 9EA2 9EA3

15. Access Service Interfaces and Transmission Specifications (Cont'd)

15.2 Special Access Service (Cont'd)

15.2.2 Network Channel Interface (NCI) Codes (Cont'd)

(C) Compatible Network Channel Interfaces (Cont'd)

(3) Voice Grade (Cont'd)

Compatible CIs		Compati	ble CIs	Compatible CIs	
4DX2	2DY2 2LA2 2LB2 2LC2 2LO3 2LS2 2LS3	4DX2	8EB2-E 8EB2-M 9DY2 9DY3 9EA2 9EA3	4DX3	6DY2 6DY3 6EA2-E 6EA2-M 6EB2-E 6EB2-M 6LS2
	2RV2-T 4DX2 4DY2 4EA2-E 4EA2-M 4LS2 4RV2-T	4DX3	2DY2 2LA2 2LB2 2LC2 2LO3 2LS2 2LS3		8EB2-E 8EB2-M 9DY2 9DY3 9EA2 9EA3
	4SF2 4SF3 6DY2 6DY3 6EA2-E 6EA2-M 6EB2-E 6EB2-M 6LS2		2RV2-T 4DX2 4DX3 4DY2 4EA2-E 4EA2-M 4LS2 4RV2-T 4SF2	4DY2	2DY2 4DY2

4SF3

15. Access Service Interfaces and Transmission Specifications (Cont'd)

15.2 Special Access Service (Cont'd)

15.2.2 <u>Network Channel Interface (NCI) Codes</u> (Cont'd)

(C) Compatible Network Channel Interfaces (Cont'd)

(3) Voice Grade (Cont'd)

Compatib	Compatible CIs		Compatible CIs		Compatible CIs	
4EA2-E	2DY2 4DY2 4EA2-E 4EA2-M 4SF2 6DY2 6DY3 6EB2-E	4EA3-E	2DY2 4DY2 4EA2-E 4EA2-M 4SF2 6DY2 6DY3 6EA2-E	4G02	2GO2 2GO3 2GS2 2GS3 4GS2 4SF2 6GS2	
	6EB2-M 8EB2-E 8EB2-M 9DY2 9DY3		6EA2-M 6EB2-E 6EB2-M 8EB2-E 8EB2-M 9DY2	4GO3	2GO2 2GS2 2GS3 4GS2 4SF2 6GS2	
4EA2-M	2DY2 4DY2 4EA2-M 4SF2 6DY2 6DY3 6EB2-E 6EB2-M 8EB2-E 8EB2-M 9DY2 9DY3		9DY3 9EA2 9EA3	4GS	2GS 2LS 4GS 4LS	

Issued: May 23, 2002

15. Access Service Interfaces and Transmission Specifications (Cont'd)

15.2 Special Access Service (Cont'd)

15.2.2 <u>Network Channel Interface (NCI) Codes</u> (Cont'd)

(C) <u>Compatible Network Channel Interfaces</u> (Cont'd)

(3) Voice Grade (Cont'd)

Compatik	Compatible CIs		Compatible CIs		Compatible CIs	
4LO2	2LS2 2LS3 4LS2 4SF2 6LS2	4LS3	2LA2 2LB2 2LC2 2LO2 2LO3 4SF2	4SF2	2LO3 2LR2 2LS2 2LS3 2RV2-T 4AC2	
4LO3	2LS2 2LS3 4LS2 4SF2 6LS2	4NO2	2DA2 2DE2 2NO2 4DA2 4DE2		4DY2 4LS2 4RV2-T 4SF2 6DY2 6DY3	
4LR2	2LR2 4LR2 4SF2	4532	4NO2 6DA2		6GS2 9DY2 9DY3	
4LR3	2LR2 4LR2 4SF2	4RV2-0	2RV2-T 4RV2-T 4SF2	4SF3	2DY2 2GO3 2GS2 2GS3	
4LS	2GS 2LS 4GS 4LS	4SF2	2AC2 2DY2 2GS2 2GS3 2LA2		2LA2 2LB2 2LC2 2LO3 2LR2	
4LS2	2LA2 2LB2 2LC2 2LO2 2LO3		2LB2 2LC2			

Issued: May 23, 2002

15. Access Service Interfaces and Transmission Specifications (Cont'd)

15.2 <u>Special Access Service</u> (Cont'd)

15.2.2 <u>Network Channel Interface (NCI) Codes</u> (Cont'd)

(C) <u>Compatible Network Channel Interfaces</u> (Cont'd)

(3) <u>Voice Grade</u> (Cont'd)

_	Compatib	le CIs	Compatibl	le CIs	Compatibl	e CIs
	4SF3	2LS2 2LS3 2RV2-T	6DA4DA2	61 6DA2	DY3	2DY2 4DY2 6DY2
		4DY2 4EA2-E	6DX2	2DY2 4DY2		6DY3
		4EA2-M 4GS2		4EA2-E	6EA2-E	2AC2
		4LR2		4EA2-M		2DY2
		4LS2		4SF2		2LA2
		4RV2-T		6DY2		2LB2
		4SF2		6DY3		2LC2
		4SF3		6EA2-E		2LO3
		6DY2		6EA2-M		2LS2
		6DY3		6EB2-E		2LS3
		6EB2-E		6EB2-M		2RV2-T
		6EB2-M		8EB2-E		4AC2
		6GS2		8EB2-M		4DY2
		6LS2		9DY2		4EA2-E
		9DY2		9DY3		4EA2-M
		9DY3		9EA2		4LS2
		9EA2		9EA3		4RV2-T
		9EA3		20322		4SF2
	4TF2	2TF2	6DY2	2DY2 4DY2		4SF3 6DY2
	411 E Z					
		4TF2		6DY2		6DY3
						6EA2-E

Effective: May 24, 2002

6EA2-M

15. Access Service Interfaces and Transmission Specifications (Cont'd)

15.2 Special Access Service (Cont'd)

15.2.2 <u>Network Channel Interface (NCI) Codes</u> (Cont'd)

(C) Compatible Network Channel Interfaces (Cont'd)

(3) <u>Voice Grade</u> (Cont'd)

Compatib	Compatible CIs		Compatible CIs		Compatible CIs	
6EA2-E	6EB2-E 6EB2-M 6LS2 8EB2-E 8EB2-M 9DY2 9DY3	6EA2-M	6DY2 6DY3 6EA2-M 6EB2-E 6EB2-M 6LS2 8EB2-E 8EB2-M	6EB3-E	2DY2 4DY2 4EA2-E 4EA2-M 4SF2 6DY2 6DY3 6EA2-E	
6EA2-M	2AC2 2DY2 2LA2 2LB2 2LC2 2LO3 2LS2 2LS3 2RV2-T 4AC2 4DY2 4EA2-E 4EA2-M	6EB2-E	9DY2 9DY2 9DY3 2DY2 4DY2 4SF2 6DY2 6DY3 6EB2-E 6EB2-M 9DY2 9DY3	6EX2-A	6EA2-E 6EA2-M 8EB2-E 8EB2-M 9DY2 9DY3 9EA2 9EA3 2GS2 2GS3 2LS2 2LS3 4GS2	
	4LS2 4RV2-T 4SF2 4SF3	6EB2-M	2DY2 4DY2 4SF2 6DY2 6DY3 6EB2-M 9DY2 9DY3		4LS2 4SF2 6GS2 6LS2	

15. Access Service Interfaces and Transmission Specifications (Cont'd)

15.2 Special Access Service (Cont'd)

15.2.2 <u>Network Channel Interface (NCI) Codes</u> (Cont'd)

(C) Compatible Network Channel Interfaces (Cont'd)

(3) Voice Grade (Cont'd)

Compatible CIs		Compatible CIs		Compatible CIs	
6EX2-B	2GO3 2LA2 2LB2 2LC2 2LO2 2LO3 2LR2 4LR2 4SF2	8EB2-E	2AC2 2DY2 2LA2 2LB2 2LC2 2LO3 2LS2 2LS3 2RV2-T	8EB2-M	2AC2 2DY2 2LA2 2LB2 2LC2 2LO3 2LS2 2LS3 2RV2-T
6G02	2GO2 2GS2 2GS3 4GS2 4SF2 6GS2		4AC2 4DY2 4LS2 4RV2-T 4SF2 4SF3 6DY2 6DY3		4AC2 4DY2 4LS2 4RV2-T 4SF2 4SF3 6DY2 6DY3
6LO2	2LS2 2LS3 4LS2 4SF2 6LS2		6EB2-E 6EB2-M 6LS2 8EB2-E 8EB2-M 9DY2		6EB2-E 6EB2-M 6LS2 8EB2-M 9DY2 9DY3
6LS2	2LA2 2LB2 2LC2 2LO2 2LO3 4SF2		9DY3		

15. Access Service Interfaces and Transmission Specifications (Cont'd)

15.2 Special Access Service (Cont'd)

15.2.2 <u>Network Channel Interface (NCI) Codes</u> (Cont'd)

(C) Compatible Network Channel Interfaces (Cont'd)

(3) <u>Voice Grade</u> (Cont'd)

Compatible CIs		Compatible CIs		Compatible CIs	
8EC2	2DY2 4DY2 4EA2-E 4EA2-M 4SF2 6DY2	9DY2	2DY2 4DY2 6DY2 6DY3 9DY2	9EA3	2DY2 4DY2 4EA2-E 4EA2-M 6DY2 6DY3
	6D12 6DY3 6EA2-E 6EB2-E 6EB2-M 8EB2-E 8EB2-M	9DY3	2DY2 4DY2 6DY2 6DY3 9DY2 9DY3		6EA2-E 6EA2-M 6EB2-E 6EB2-M 8EB2-E 8EB2-M 9DY2
	9DY2 9DY3 9EA2 9EA3	9EA2	2DY2 4DY2 4EA2-E 4EA2-M 6DY2 6DY3 6EA2-E 6EB2-M 8EB2-E 8EB2-M 9DY2 9DY3 9DY3		9DY3 9EA3
			9EA2 9EA3		

15. Access Service Interfaces and Transmission Specifications (Cont'd)

15.2 Special Access Service (Cont'd)

15.2.2 <u>Network Channel Interface (NCI) Codes</u> (Cont'd)

(C) <u>Compatible Network Channel Interfaces</u> (Cont'd)

(4) Program Audio

Compatible CIs		Compatible CIs			
2PG2-1	2PG1-1 2PG2-1	4DS8-15E	2PG1-3 2PG2-3		
2PG2-3	2PG1-3 2PG2-3	4DS8-15F	2PG1-5 2PG2-5		
2PG2-5	2PG1-5 2PG2-5	4DS8-15G	2PG1-8 2PG2-8		
2PG2-8	2PG1-8 2PG2-8	4DA8-15H	2PG1-1 2PG2-1		

15. Access Service Interfaces and Transmission Specifications (Cont'd)

15.2 <u>Special Access Service</u> (Cont'd)

15.2.2 <u>Network Channel Interface (NCI) Codes</u> (Cont'd)

- (C) Compatible Network Channel Interfaces (Cont'd)
 - (5) <u>Video</u>

Compatible CIs		Compatib	Compatible CIs		
2TV6-1	4TV6-15 4TV7-15	4TV7-5	4TV6-5 4TV7-5		
2TV6-2	6TV6-15 6TV7-15	4TV7-15	4TV6-15 4TV7-15		
2TV7-1	4TV6-15 4TV7-15	6TV6-5	6TV6-5 6TV7-5		
2TV7-2	6TV6-15 6TV7-15	6TV6-15	6TV6-15 6TV7-15		
4TV6-5	4TV6-5 4TV7-5	6TV7-5	6TV6-5 6TV7-5		
4TV6-15	4TV6-15 4TV7-15	6TV7-15	6TV6-15 6TV7-15		

15. Access Service Interfaces and Transmission Specifications (Cont'd)

15.2 Special Access Service (Cont'd)

15.2.2 Network Channel Interface (NCI) Codes (Cont'd)

(C) Compatible Network Channel Interfaces (Cont'd)

(6) <u>Digital Data</u>

<u>Compatible CIs</u> <u>Compatible CIs</u> <u>Compatible CIs</u>

4DS8-15	4DS8-15+ 4DU5-24	4DU5-24	4DU5-24	6DU5-24	6DU5-24
	4DU5-48 4DU5-56	4DU5-48	4DU5-48	6DU5-48	6DU5-48
	4DU5-96 6DU5-24	4DU5-96	4DU5-96	6DU5-56	6DU5-56
	6DU5-48 6DU5-96	4DU8-56	4DU5-56	6DU5-96	6DU5-96

+ Available only as a cross connect of two digital channels at appropriate digital speeds at a Telephone Company hub.

Issued: May 23, 2002

Effective: May 24, 2002

15. Access Service Interfaces and Transmission Specifications (Cont'd)

- 15.2 Special Access Service (Cont'd)
 - 15.2.2 Network Channel Interface (NCI) Codes (Cont'd)
 - (C) Compatible Network Channel Interfaces (Cont'd)

(7) High Capacity

Compati	ble CIs	Compatible CIs			
4DS0-63	4DS0-63 4DU8-A,B or C 6DU8-A,B or C	4DS8-15J	4DU8-A 6DU8-A		
4DS6-27	4DS6-27 4DU8-A,B or C 6DU8-A,B or C	4DS8-15K	4DU8-B 4DU8-C 6DU8-B 6DU8-C		
4DS6-44	4DS6-44 4DU8-A,B or C 6DU8-A,B or C	4DS8-31	4DS8-31 4DU8-A,B or C 6DU8-A,B or C		
4DS8-15	4DS8-15+ 4DU8-B 6DU8-8	4DU8-A,B or C	4DU8-A,B or C		
(8) Synchronous Optical Channel Service					

Compatik	ole CIs	Compatibl	e CIs
4DS9-1S 4DS9-1K	4DU9-1S 4DU9-1K	2SOF-A 2SOF-B 2SOF-C 2SOF-D 2SOF-E 2SOF-F	2SOF-A 2SOF-B 2SOF-C 2SOF-D 2SOF-E 2SOF-F

+ Available only as a cross connect of two individual channels of 1.544 Mbps facilities at a Telephone Company hub.

15. Access Service Interfaces and Transmission Specifications (Cont'd)

15.3 Directory Access Service

15.3.1 Interface Group and Premise Interface Codes

When Directory Access Service is combined with Feature Group B, C or D Switched Access Service, the Premises Interface Code for the combination will be the available Premises Interface Code provided for the Feature Group B, C or D Switched Access Service ordered by the customer. Premises Interface Codes are described in 15.1.1(G) preceding.

When Directory Access Service is provided as a separate trunk group (not in combination with Switched Access Service) Interface Groups 2 through 10 as set forth in 15.1.1 preceding are available. Only the following Premises Interface Codes are available when Directory Access Service is provided as a separate trunk group:

4DS9-15	6EA2-E	4RV2-0
4DS9-31	6EA2-M	4AH5-B
4DS0-63	4SF3	4AH6-C
4DS6-44		4AH6-D
4DS6-27		

15. Access Service Interfaces and Transmission Specifications (Cont'd)

- 15.3 Directory Access Service (Cont'd)
 - 15.3.2 Standard Transmission Specifications

Following is a matrix illustrating the transmission specifications available with Directory Access Service. Descriptions of the Standard Transmission Specifications, Type A and B, are set forth respectively in 15.1.2(E) and (F) preceding.

Directory Access Service Provided in	Trans Specifi	nission cations
Combination with Switched Access Service	Туре А	
- Feature Group B (Interface Groups 2 through 10)		Х
- Feature Group C		Х
- Feature Group D	Х	
Directory Access Service Not Combined with Switched Access Service		
- Routed Direct to DA location (Interface Groups 2 through 10)	Х	
- Routed via an access tandem (Interface Groups 2 through 10)	Х	

16. Public Packet Data Network

Public Packet Data Networks utilize separate data networks, comprised of switching and transmission facilities. The networks provide for the transfer of data provided by a customer in a frame format. The data is separated into discrete segments for transmission through the public packet data network.

- 16.1 Frame Relay Access Service
 - 16.1.1 General
 - (A) <u>General</u>

Frame Relay Access Service (FRAS) is a mediumspeed, connection-oriented packet-switched data service that allows for the interconnection of Local Area Networks (LANs) or other compatible customer premises equipment for the purpose of connecting to an interstate frame relay network. The terminal equipment accumulates the customer data and puts it into a frame relay format suitable for transmission over the FRAS network. This terminal equipment must conform to American National Standards Institute and Telecommunication Standardization Bureau of the International Telecommunication Union (ITU- T), formerly Committee Consultant de International Telegraphique et Telephonique (CCITT), standards.

FRAS permits customers to share network bandwidth for data transmissions.

Rates and charges for FRAS are set forth in 17.4.8.1 following. The application of rates for FRAS is described in 16.1.2 following.

In addition to the regulations and charges specified in this section, the general regulations and charges specified in other sections of this tariff apply as appropriate.

(B) Service Description

FRAS is a transport service that facilitates the exchange of variable length information units (frames) between customer connections. Frames travel a fixed path through the network with an address that specifies the permanent virtual connection. Addresses are read by the network processor and the frames are relayed to the preassigned destination.

16. <u>Public Packet Data Network</u> (Cont'd)

- 16.1 Frame Relay Access Service (Cont d)
 - 16.1.1 General (Cont'd)
 - (B) Service Description (Cont'd)

FRAS service includes: the Frame Relay Access Connection, the Frame Relay Inter-network Connection, and Permanent Virtual Connections (PVC) which have associated Committed Information Rates (CIRs).

The Frame Relay Access Connection and the Frame Relay Inter-network Connection elements provide access to a Telephone Company wire center equipped with a frame relay switch. A generic view of FRAS access is shown in 16.1.2(A) following. Frame Relay Access Service connections are available from the wire centers identified by the Telephone Company.

> The Frame Relay Access Connection combines a frame relay compatible 56.0 kbps, 64.0 kbps, 1.544 Mbps or 44.736 Mbps digital transport facility with a port on a frame relay switch. The Frame Relay Access Connection includes the Telephone Company facility between the customer designated premises and the customer's serving wire center, the interoffice transport (if applicable) between the customer's serving wire center and a wire center equipped with a frame relay switch, and the end user port. The end user port is a user-to-network interface which provides the lineside physical entry point into the Telephone Company frame relay network and permits FRAS compatible end user customer premises equipment (CPE) to originate or terminate an interstate access service. Connections between end user customer premises equipment and the Telephone Company frame relay switch are available at speeds of 56.0 kbps, 64.0 kbps, 1.544 Mbps or 44.736 Mbps. Each end user port requires the identification of a corresponding terminating port.

16. Public Packet Data Network (Cont'd)

- 16.1 Frame Relay Access Service (Cont'd)
 - 16.1.1 General (Cont'd)
 - (B) Service Description (Cont'd)
- The Frame Relay Inter-network Connection combines a frame relay compatible 1.544 Mbps or

44.736 Mbps digital transport facility with a port on a frame relay switch. The Frame Relay Inter-network Connection includes the Telephone Company facility between the customer designated premises and the customer's serving wire center, the interoffice transport (if applicable) between the customer's serving wire center and a wire center equipped with a frame relay switch, and the inter-network customer port. The inter-network customer port is a network-to-network interface which provides the trunkside physical entry point into the Telephone Company frame relay network. The inter-network customer port connects the Telephone Company frame relay switch and the access customer's network. The inter-network customer port is offered at speeds of 1.544 Mbps or 44.736 Mbps.

The Telephone Company will provide the logical circuits required within its frame relay network to connect the ports. These logical circuits, or

Permanent Virtual Connections (PVC), are software defined, end-to end, bidirectional communications paths that are established and dis-established via the access service order process. While no physical circuits are dedicated, the two network addresses (one from each port) are connected electronically to form a PVC.

> There are two types of PVCs available. The standard PVC establishes a communications path between two ports or between a port and an ADSL Access Service Connection Point within the same Telephone Company frame relay network. The extended PVC establishes a communications path between two ports or between a port and an ADSL Access Service Connection Point on two interconnected Telephone Company frame relay networks. A generic view of interconnected FRAS is shown in 16.1.2(A) following.

- 16. Public Packet Data Network (Cont'd)
 - 16.1 Frame Relay Access Service (Cont'd)
 - 16.1.1 General (Cont'd)
 - (B) Service Description (Cont'd)

At the time service is ordered the number of PVCs will be identified along with their Committed Information Rates. CIR is the bit rate at which the FRAS network commits to transfer data. Committed Information Rates provide for frame relay switch throughput at designated speeds (See 16.1.2(A)(3) following). This information is required for network routing purposes.

(C) <u>Service Provided by More than One Telephone</u> Company

> When the transport facility between the customer designated premises and a wire center equipped with a frame relay switch is provided by more than one Telephone Company, the Telephone Companies involved will provide a Special Access Service facility as set forth in Section 7 preceding, and in accordance with Sections 2.4.7 and 5.3 preceding.

Jointly-Provided FRAS service includes: the End User Port, the Inter-network Customer Port, and Permanent Virtual Connections (PVC) which have associated Committed Information Rates (CIRs). A Special Access Service facility is used to connect to the frame relay switch.

Connections are provided via Channel Termination(s) and Channel Mileage (See Section 7 Special Access Digital Data and High Capacity Services preceding). All regulations, rates and charges as specified in Section 7 will apply in addition to the rates and charges associated with FRAS. A generic view of jointly-provided FRAS is shown in 16.1.2(A) following.

16. Public Packet Data Network (Cont'd)

- 16.1 Frame Relay Access Service (Cont'd)
 - 16.1.1 General (Cont'd)
 - (C) <u>Service Provided by More than One Telephone</u> Company (Cont'd)

The Telephone Company that provides the frame relay switch will bill an End User Port charge for the end user port connection and/or an Internetwork Customer Port charge for the inter-network customer port connection.

The Special Access Service, End User Port and/or Inter-network Customer Port charge(s) will apply in lieu of the Frame Relay Access Connection or Frame Relay Inter-network Connection.

- 16. Public Packet Data Network (Cont'd)
 - 16.1 Frame Relay Access Service (Cont'd)
 - 16.1.1 General (Cont'd)
 - (D) Ordering Options and Conditions

Frame Relay Access Service is ordered under the Access Order provisions set forth in Section 5 preceding. Also included in that section are other charges which may be associated with ordering FRAS (e.g., Service Date Charge Charges, Cancellation Charges, etc.)

A minimum of two FRAS connections are required for data to be transported between customer designated premises.

(E) Acceptance Testing

At no additional charge, the Telephone Company will, at the customer s request, cooperatively test at the time of installation.

16. Public Packet Data Network (Cont'd)

- 16.1 Frame Relay Access Service (Cont'd)
 - 16.1.2 Rate Regulations

This section contains the specific regulations governing the rates and charges that apply for Frame Relay Access Service.

- Frame Relay Access Service is available at the wire centers as identified by the Telephone Company. In the case of Interconnected Frame Relay Access Service, the Telephone Company will also identify the intermediate and super intermediate wire centers.
 - (A) Rate Categories

The components of Frame Relay Access Service are combined to provide FRAS, Interconnected FRAS, and Jointly-Provided FRAS.

- 16. <u>Public Packet Data Network</u> (Cont'd)
 - 16.1 Frame Relay Access Service (Cont'd)

16.1.2 Rate Regulations (Cont'd)

(A) <u>Rate Categories</u> (Cont'd)

- 16. Public Packet Data Network (Cont'd)
 - 16.1 Frame Relay Access Service (Cont'd)
 - 16.1.2 <u>Rate Regulations</u> (Cont'd)
 - (A) <u>Rate Categories</u> (Cont'd)

16. Public Packet Data Network (Cont'd)

- 16.1 Frame Relay Access Service (Cont'd)
 - 16.1.2 Rate Regulations (Cont'd)
 - (A) Rate Categories (Cont'd)
 - (1) Frame Relay Access Connection

The Frame Relay Access Connection (FRAC) rate element recovers the costs associated with the communication path between the end user's premises and the Telephone Company wire center equipped with a frame relay switch. The FRAC includes the physical transmission facility between the customer designated premises and the customer's serving wire center, the interoffice transport (if applicable) between the customer's serving wire center and a wire center equipped with a frame relay switch, and the end user port on the Telephone Company's frame relay switch.

One FRAC charge applies per customer designated premises at which the FRAS connection is terminated. This applies even if the customer designated premises and the frame relay switch are collocated in a Telephone Company building.

(2) Frame Relay Inter-network Connection

The Frame Relay Inter-network Connection (FRIC) rate element recovers the costs associated with the communication path between the access customer's premises and the Telephone Company wire center equipped with a frame relay switch. The FRIC includes the physical transmission facility between the customer designated premises and the customer's serving wire center, the interoffice transport (if applicable) between the customer's serving wire center and a wire center equipped with a frame relay switch, and the inter-network customer port on the Telephone Company's frame relay switch.

One FRIC charge applies per customer designated premises at which the FRAS connection is terminated. This applies even if the customer designated premises and the frame relay switch are collocated in a Telephone Company building.

- 16. Public Packet Data Network (Cont'd)
 - 16.1 Frame Relay Access Service (Cont'd)
 - 16.1.2 Rate Regulations (Cont'd)
 - (A) Rate Categories (Cont'd)
 - (3) End User Port

An End User Port charge is applied as a discrete rate element in conjunction with jointly-provided Special Access Service. Refer to 7.9 and 7.10 preceding for additional applicable rates and charges.

The End User Port is the physical location in the Telephone Company switching office where the transport facility of the customer connects to the FRAS Network. It specifies how a frame relay switch sends and receives data from a frame relay end user customer s LAN or other compatible CPE devices.

The End User Port consists of either a 56.0 kbps, 64.0 kbps, 1.544 Mbps or 44.736 Mbps interface. The port connecting the transport facility to the Telephone Company frame relay switch must be ordered and provided at the same speed as the associated transport facility.

- 16. Public Packet Data Network (Cont'd)
 - 16.1 Frame Relay Access Service (Cont'd)
 - 16.1.2 Rate Regulations (Cont'd)
 - (A) <u>Rate Categories</u> (Cont'd)
 - (4) Inter-network Customer Port
- An Inter-network Customer Port Charge is applied as a discrete rate element in conjunction with jointly-provided Special Access Service. Refer to 7.10 preceding for additional applicable rates and charges.

The Inter-network Customer Port is the physical location in the Telephone Company switching office where the access customer stransport facility connects to the Telephone Company's FRAS network. It specifies how a frame relay switch sends and receives data from a frame relay access customer's network.

The Inter-network Customer Port is offered at speeds of 1.544 Mbps or 44.736 Mbps. The port connecting the transport facility to the Telephone Company frame relay switch must be ordered and provided at the same speed as the associated transport facility.

- 16. Public Packet Data Network (Cont'd)
 - 16.1 Frame Relay Access Service (Cont'd)
 - 16.1.2 Rate Regulations (Cont'd)
 - (A) Rate Categories (Cont'd)
 - (5) Permanent Virtual Connection (PVC)

A PVC is a software defined communications path between two port connections or between a port connection and an ADSL Access Service Connection Point.

Each PVC is provisioned with a customer selected Committed Information Rate. The CIR is a transmission speed specified by the customer. CIRs range from 8 kbps to 768 kbps. The Telephone Company will provide switch capacity to permit the customer to transmit information with guaranteed delivery at the specified CIR. The Telephone Company will permit customers to attempt to transmit at speeds up to two times the CIR with no guarantee of completion. Attempted transmissions at above two times the CIR will not be permitted.

Customers will be permitted to order multiple PVCs on a given port subject to switch limitations. Customers anticipating nonsimultaneous transmission may order CIRs assigned to these multiple PVCs, the sum of which may theoretically exceed the actual throughput of the port. However, when simultaneous transmission of multiple PVCs occurs, the total of the transmission rate (CIRs) may not exceed the actual throughput of the port.

There are two types of PVCs available. The standard PVC establishes a communications path between two ports or between a port and an ADSL Access Service Connection Point within the same Telephone Company frame relay network. The extended PVC establishes a communications path between two ports or between a port and an ADSL Access Service Connection Point on two interconnected Telephone Company frame relay networks.

16. Public Packet Data Network (Cont'd)

- 16.1 Frame Relay Access Service (Cont'd)
 - 16.1.2 Rate Regulations (Cont'd)
 - (B) Types of Rates and Charges

There are two types of rates and charges. They are monthly rates and nonrecurring charges. The rates and charges are described as follows:

(1) Monthly Rates

Monthly rates are recurring rates that apply each month or fraction thereof that a FRAS is provided. For billing purposes, each month is considered to have 30 days.

(2) Nonrecurring Charges

Nonrecurring charges are one-time charges that apply for specific work activity (i.e., installation or change to an existing service). The types of nonrecurring charges that apply for FRAS are: installation of service and service rearrangements. These charges are in addition to the Access Order Charge as specified in 17.4.1 following:

(a) Installation of Service

Nonrecurring charges apply for the installation of Frame Relay Access Connections (FRAC), Frame Relay Internetwork Connections (FRIC), and Permanent Virtual Connections (PVC).

A nonrecurring charge applies per FRAC or FRIC installed and is based on the speed of the connection.

A nonrecurring charge applies per PVC installed.

- 16. Public Packet Data Network (Cont'd)
 - 16.1 Frame Relay Access Service (Cont'd)
 - 16.1.2 Rate Regulations (Cont'd)
 - (B) Types of Rates and Charges (Cont'd)
 - (2) Nonrecurring Charges (Cont'd)
 - (b) Service Rearrangements

Service Rearrangements are changes to existing (installed) services.

A PVC Rearrangement Charge will be applied whenever a change is made to the CIR of an existing PVC after initial port installation and/or a change is made to the terminating port destination of the PVC.

Administrative changes will be made without charge(s) to the customer. Administrative changes are as follows:

- Change of customer name,
- Change of customer or customer's end user premises address when the change of address is not a result of physical relocation of equipment,
- Change in billing data (name, address, or contact name or telephone number),
- Change of agency authorization,
- Change of customer circuit
- identification,
- Change of billing account number,
- Change of customer or customer's end user contact name or telephone number, and
- Change of jurisdiction.

(c) Moves

A move involves a change in the physical location of one of the following:

- The Point of Termination at the customer's premises
- The customer's premises

- 16. Public Packet Data Network (Cont'd)
 - 16.1 Frame Relay Access Service (Cont'd)
 - 16.1.2 Rate Regulations (Cont'd)
 - (c) Moves (Cont'd)

The charges for the move are dependent on whether the move is to a new location within the same building or to a different building.

(i) Moves Within the Same Building

When the move is to a new location within the same building, the charge for the move will be an amount equal to one half of the nonrecurring (i.e., installation) charge for the service termination affected. There will be no change in the minimum period requirements. This charge is in addition to the Access Order Charge as specified in 17.4.1 following.

(ii) Moves To a Different Building

Moves to a different building will be treated as a discontinuance and start of service and all associated nonrecurring charges will apply. New minimum period requirements will be established for the new services. The customer will also remain responsible for satisfying all outstanding minimum period charges for the discontinued service.

(C) <u>Minimum Period</u>

The minimum period for FRAS is one month and the full monthly rate will apply to the first month. Adjustments for quantities of services established or discontinued in any billing period beyond the minimum period are as set forth in 2.4.1(F) preceding.

The minimum period for discounted FRAS is twelve months as set forth in 2.4.2 and 5.5.1 preceding.

16. Public Packet Data Network (Cont'd)

- 16.1 Frame Relay Access Service (Cont'd)
 - 16.1.3 Optional Rate Plans

A Term Discount plan is available for Frame Relay Access Service (FRAS). The Term Discount applies to the Frame Relay Access Connection and Frame Relay Inter-network Connection charges. The End User Port and Inter-network Customer Port charges are eligible for term discounts where the associated Special Access Service facility is eligible for a Special Access Service Term Discount. The conditions under which End User Port and Internetwork Customer Port Term Discounts apply are specified in 7.2.8(A)(1) preceding while the Term Discount percentage is as set forth in 17.4.8(A)(5) following. The Permanent Virtual Connections (PVC) are not eligible for a Term Discount. Under the Term Discount plan, the current monthly rates for eligible services are reduced by a fixed percentage. The amount of the discount percentage differs based on the length of the service commitment period selected by the customer. The Term Discount percentages for FRAS are as set forth in 17.4.8(A)(5) following.

Discounts for the Term Discount plan are only applied to FRAS provided to a customer within the same state and LATA by the same Telephone Company.

The minimum service period on a month-to-month basis is one month. Under an Optional Rate Plan, the minimum service period is twelve months.

(A) Term Discounts

FRAS may be ordered at the customer's option on a month-to-month basis or for Term Discount periods of 36 months (3 years) or 60 months (5 years).

The minimum service period for all Term Discount plans is twelve months. The customer must specify the length of the service commitment period at the time the service is ordered.

For customers that subscribe to the Term Discount plan for 36 or 60 months, the Term Discount percentage as set forth in 17.4.8(A)(5) following will be frozen from Company initiated decreases for the entire discount period at the percent in effect at the beginning of the Term Discount period.

- 16. Public Packet Data Network (Cont'd)
 - 16.1 Frame Relay Access Service (Cont'd)
 - 16.1.3 Optional Rate Plans (Cont'd)
 - (A) Term Discounts (Cont'd)

If a Term Discount Percentage increase occurs during the term of an existing Term Discount plan, the increased percentage will be applied automatically to the remainder of the current Term Discount period.

At the end of the Term Discount period, the customer may convert to month-to-month service or subscribe to a new Term Discount plan. If the customer does not make a choice by the end of the discount period, the rates will automatically convert to month-to-month service rates.

To be included in a Term Discount plan, all eligible FRAS rate elements must be ordered for the same commitment term (i.e., all 36 months or all 60 months) and with the same service date. When additional capacity is subsequently added, it will be available only on a month-to-month basis unless the discount period of the entire service is upgraded.

Eligible FRAS rate elements are those provided to a customer within the same state and LATA by the same Telephone Company. As long as the number of FRAS connections included in a Term Discount plan remains constant, customer requests to install and disconnect FRAS connections, including changes affecting different wire centers and/or customer designated premises, will not change the current Term Discount period or the minimum service period, and Discontinuance of Service charges as set forth in (3) following will not apply.

(1) Upgrades in Term Discounts

Services provided under month-to-month rates or Term Discount rates may be upgraded to a Term Discount plan at any time without incurring FRAS nonrecurring charges or discontinuance charges for existing services. The new Term Discount plan must meet or exceed the service term of the plan being upgraded. For example, a service with a 36 month commitment period may be upgraded to a new 36 month or 60 month service period. The monthly rates will be those that are in effect at the time the service is upgraded. A new minimum service period applies to all FRAS that is upgraded.

- 16. Public Packet Data Network (Cont'd)
 - 16.1 Frame Relay Access Service (Cont'd)
 - 16.1.3 Optional Rate Plans (Cont'd)
 - (A) Term Discounts (Cont'd)
 - (2) Upgrades in Capacity

If the customer chooses to upgrade a service under the Term Discount plan to a higher capacity (e.g., from 56.0 kbps to 64.0 kbps or from 56.0 kbps or 64.0 kbps to 1.544 Mbps), discontinuance charges will not apply, provided all the following conditions are met:

- the customer's order for the disconnect of the existing service and the installation of the new service are received at the same time and specifically reference the application of upgrade in capacity,
- the customer's disconnect order for the existing service must reference the service installation order,
- the new service has a total capacity greater than the total capacity of the service being discontinued and,
- the new Term Discount period meets or exceeds the Term Discount period being discontinued.

A new minimum service period applies to all upgrades. A Frame Relay Access Connection nonrecurring charge for an equivalent capacity of the existing services being upgraded to the higher speed service will not be assessed. FRAC nonrecurring charges will not apply to the upgraded lower speed services placed on the higher speed service if requested at the same time as the upgrade request. Nonrecurring charges will apply for capacity that exceeds the existing equivalent capacity.

- 16. Public Packet Data Network (Cont'd)
 - 16.1 Frame Relay Access Service (Cont'd)
 - 16.1.3 Optional Rate Plans (Cont'd)
 - (A) Term Discounts (Cont'd)
 - (2) Upgrades in Capacity (Cont'd)

Discontinuance charges will not apply should the customer choose to upgrade either a portion of or the entire FRAS under the Term Discount plan and move the service to a new customer location(s) within the same state and LATA where service is provided by the same Telephone Company.

(3) Discontinuance of Service

If the customer chooses to disconnect all or a portion of the service prior to the expiration of the Term Discount period, discontinuance charges will apply to the portion of the service being discontinued.

Should the customer choose to discontinue a Term Discount plan prior to the completion of the minimum service period, discontinuance charges will apply. Discontinuance charges equal to one-hundred percent of the total undiscounted monthly rates, less any amounts previously paid, will apply for the minimum service period. Additionally, discontinuance charges of fifteen percent of the total undiscounted monthly charges will apply to the remaining portion of the discount service term.

Should the customer choose to discontinue service ordered under a Term Discount plan after the minimum service period but before the completion of the discount period, discontinuance charges will apply. Discontinuance charges of fifteen percent of the total undiscounted monthly charges will apply to the remaining portion of the discount period. For example, a customer has a 1.544 Mbps Frame Relay Access Connection which it chooses to discontinue after 33 months into a 60-month service term. The discontinuance charge would be 0.15 times 27 months times the undiscounted monthly rates for that service.

Rate

ACCESS SERVICE

17. Rates and Charges

- 17.1 <u>Carrier Common Line Access Service and Federal Universal Service</u> <u>Charge</u>
 - 17.1.1 Carrier Common Line Access Service

Regulations concerning Carrier Common Line Access are set forth in Section 3. preceding.

Premium Access

- Terminating Per Access Minute \$.0000
- Originating Per Access Minute \$.0000

Non Premium Access

- Terminating Per Access Minute \$.0000
- Originating Per Access Minute \$.0000

17.1.2 End User Access Service

Regulations concerning End User Access Service are set forth in 4. preceding.

(A) End User Common Line (EUCL) -

Residence

- Individual line or trunk, each \$5.00
- (B) <u>End User Common Line (EUCL)</u> -Single Line Business
 - Individual line or trunk, each \$5.00

Month

ACCESS SERVICE

17. Rates and Charges (Cont'd)

17.1	Common	Line	Access	Service	and	Federal	Universal	Service	Charge
	(Cont'	d)							
								Ra	ate
	17.1.2	2 E:	nd User	Access	Servi	Lce (Con	t ' d)	Pe	er

(C) <u>End User Common Line (EUCL)</u> -Multiline Business including Centrex CO and CO-Like.

- Individual line or trunk, each \$5.00

17. Rates and Charges (Cont'd)

- 17.1 Common Line Access Service and Federal Universal Service Charge (Cont'd)
 - 17.1.3 Federal Universal Service Charge (FUSC)

Regulations concerning the Federal Universal Service Charge are set forth in Section 3.9 preceding.

The rates and charges of the Telephone Company (C,I) for Federal Universal Service charges will be the same as those in Section 17.1.3 of the National Exchange Carrier Association Tariff F.C.C. No. 5. (C,I)

17. Rates and Charges (Cont'd)

- 17.1 Common Line Access Service (Cont'd)
 - 17.1.3 RESERVED FOR FUTURE USE

- 17. Rates and Charges (Cont'd)
 - 17.1 Common Line Access Service (Cont'd)
 - 17.1.3 RESERVED FOR FUTURE USE

- 17. Rates and Charges (Cont'd)
 - 17.1 Common Line Access Service
 - 17.1.3 RESERVED FOR FUTURE USE

- 17. Rates and Charges (Cont'd)
 - 17.1 Common Line Access Service (Cont'd)
 - 17.1.3 RESERVED FOR FUTURE USE

- 17. Rates and Charges (Cont'd)
 - 17.2 Common Line Access Service (Cont'd)
 - 17.1.3 RESERVED FOR FUTURE USE

- 17. Rates and Charges (Cont'd)
 - 17.1 Common Line Access Service (Cont'd)
 - 17.1.3 RESERVED FOR FUTURE USE

17. <u>Rates and Charges</u> (Cont'd)

17.2 Switched Access Service

Switchec	a Acce	ess Service		-
17.2.1	Noni	recurring Charges	Rate	Tariff Section Reference
	(A)	Local Transport - Installation Per Entrance Facility		6.4.1(B)(1)
		 Voice Grade Two-Wire Voice Grade Four-Wire High Capacity DS1 High Capacity DS3 Synchronous Optical Channel OC3 Synchronous Optical Channel OC12 	\$230.00 \$230.00 \$251.00 \$251.00 \$614.00 \$614.00	
	(C)	Interim NXX Translation Per Order		
		Per LATA or Market Area	\$ 136.00	6.4.1(B)(2)
	(D)	FGC and FGD Conversion of Multifrequency Address Signaling to SS7 Signaling or SS7 Signaling to Multifrequency Address Signaling		
		 Per 24 Trunks Converted or Fraction thereof on a Per Order Basis 	\$321.00	6.4.1(B)(3)
	(E)	Trunk Activation		Per Order
		- Per 24 Trunks Activated or Fraction thereof, on a Per Order Basis	\$310.00	6.4.1(B)(1)
	(F)	RESERVED FOR FUTURE USE		
	(G)	Flexible Automatic Number Identification (Flex ANI)		
		- Per End Office, Per CIC	None	6.10.1(AA)

17. Rates and Charges (Cont'd)

- 17.2 Switched Access Service (Cont'd)
 - 17.2.2 Local Transport

The rates and charges of the Telephone Company for (C,I) Local Transport will be the same as those in Section 17.2.2 of the National Exchange Carrier Association Tariff F.C.C. No. 5. (C,I)

- 17. Rates and Charges (Cont'd)
 - 17.2 Switched Access Service (Cont'd)
 - 17.2.2 Local Transport (Cont'd)

RESERVED FOR FUTURE USE

(C**,**I)

- 17. Rates and Charges (Cont'd)
 - 17.2 <u>Switched Access Service</u> (Cont'd)
 - 17.2.2 <u>Local Transport</u> (Cont'd)

RESERVED FOR FUTURE USE

(C,I)

17. Rates and Charges (Cont'd)

- 17.2 Switched Access Service (Cont'd)
 - 17.2.2 <u>Local Transport</u> (Cont'd)

RESERVED FOR FUTURE USE

(C**,**I)

17. Rates and Charges (Cont'd)

17.2 Switched Access Service (Cont'd)

17.2.3 End Office

The rates and charges of the Telephone Company for (C,R) End Office will be the same as those in Section 17.2.3 of the National Exchange Carrier Association Tariff F.C.C. No. 5. To the extent that banded rates may apply, the Telephone Company will employ Rate Band 8 for Local switching charges. (C,R)

- 17. Rates and Charges (Cont'd)
 - 17.3 Switched Access Service (Cont'd)
 - 17.2.4 RESERVED FOR FUTURE USE

17.	Rates	and Cha	rges	(Cont'o	1)		
	17.2	Switche	d Acc	ess Sei	cvice (Cont'd)	Tariff	Section
		17.2.5	Dire	ctory 2	Assistance Service	Rate	Reference
	9.4.2		(A)	Direc	tory Assistance Service	\$1.01	
				Charg	ectory Assistance Service e applies for each call to tory Assistance Service.		
			(B)	RESER	VED FOR FUTURE USE		
			(C)	<u>Credi</u>	t Allowance for Uncompleted DA Cal	ls	
				for D and D respe prece allow Servi LATA	dition to the credit allowances irectory Assistance Service Call irectory Transport as set forth ctively in 9.4.8(A) and (B) ding, there is also a credit ance for the Switched Access ce portion in the originating of such DA call. The credit be as set forth following:		
				(1)	Credit per call when Switched Access Service is billed using nonpremium per minute rates	\$0.0260	9.4.8
				(2)	Credit per call when Feature Group A or B Switched Access Service is billed using premium per minute rates	\$0.0514	9.4.8
				(3)	Credit per call when Feature Group C or D Switched Access Service is billed using premium per minute rates	\$0.0514	9.4.8

17.	Rates	and Cha	rges	(Cont'd)		
	17.2	Switche	d Acc	ess Service (Cont'd) Assumed		
		17.2.6	Assi	umed Minutes of Use	Per Line	-
			(A)	Feature Group A, Two Way Calling (1510 Originating, 2685 Terminating)	4195	6.5.4
			(B)	Feature Group A, Originating Only	1510	6.5.4
			(C)	Feature Group A, Terminating Only	2685	6.5.4
			(D)	Feature Group B, Two Way Calling (3132 Originating, 5568 Terminating)	8700	6.6.4
			(E)	Feature Group B, Originating Only	3132	6.6.4
			(F)	Feature Group B, Terminating Only	5568	6.6.4
		17.2.7	<u>Ope</u> ı	rator Transfer Service	Rate	
			Per	Call Transferred	\$0.4588	6.10

17. <u>Rates and Charges</u> (Cont'd)

17.3 Special Access Service

17.3.1 Surcharge for Special Access Service

7.3.1	Suicharge for Special Access Service	Monthly <u>Rate</u>	Tariff Section <u>Reference</u>
	- Per Voice Grade Equivalent	\$25.00	7.3

17. Rates and Charges (Cont'd)

- 17.3 Special Access Service (Cont'd)
 - 17.3.2 Metallic Service

Regulations concerning Metallic Service are set forth in 7.4 preceding.

					Monthly <u>Rate</u>	Nonrecurring <u>Charge</u>
(A)		nnel I Termi		nation on	\$24.58	\$230.00
(B)	Char	nnel M	Milea	ge		
	(1)	Chan Per		lileage Facility	\$35	.37
	(2)			lileage Termination nation	\$ 2	.47
	(C)		onal tions	Features and		
		(1)	Bric	lging		
			(a)	Three Premises Bridging Per Port	\$ 6	.50
			(b)	Series Bridging Per Port	\$ 6	.50
		(2)	DSL	Access Service Con	nection	
			(a)	Per 10BASE-T	\$ 180.0	\$170.00

(b) Per 100BASE-T \$1,250.00 \$555.00

17.	Rates a	nd Char	ges	(Con	z'd)				
	17.3 <u>s</u>	7.3 <u>Special Access Service</u> (Cont'd)							
	1	7.3.3	Reg	ulat	ph Grade Service ions concerning Telegraph Grad n 7.5 preceding.	e Service a	re set		
						Monthly <u>Rate</u>	Nonrecurring <u>Charge</u>		
			(A)		nnel Termination Termination				
				-	Two-Wire	\$24.58	\$230.00		
				-	Four-Wire	\$49.17	\$230.00		
			(B)	Char	nnel Mileage				
				(1)	Channel Mileage Facility Per Mile	\$ 2.94			
				(2)	Channel Mileage Termination Per Termination	\$29.56			
			(C)	Opti	onal Features and Functions				
				(1)	Telegraph Bridging Per Port				
					- Two-Wire	\$ 6.50			
					- Four-Wire	\$ 6.50			

17.	Rates	and Char	ges	(Con	t'd)				
	17.3 <u>Special Access Service</u> (Cont'd)								
		17.3.4	Reg	ulat	<u>rade Service</u> ions concerning Voice Grade Se preceding.	ervice are s	set forth		
						Monthly <u>Rate</u>	Nonrecurring <u>Charge</u>		
			(A)		nnel Termination Termination				
				-	Two-Wire	\$41.29	\$230.00		
				-	Four-Wire	\$66.07	\$230.00		
			(B)	Char	nnel Mileage				
				(1)	Channel Mileage Facility Per Mile	\$ 2.94			
				(2)	Channel Mileage Termination Per Termination	\$29.56			
			(C)	Opti	ional Features and Functions				
				(1)	Bridging				
					(a) <u>Voice Bridging</u> Per Port				
					- Two-Wire	\$ 6.50			

- Four-Wire \$ 6.50

17. Rates and Charges (Cont'd)

17.3 Special Access Service (Cont'd)

17.3.4 <u>Voice Grade Service</u> (Cont'd) Monthly

- (C) Optional Features and Functions (Cont'd)
 - (1) Bridging (Cont'd)
 - (b) Data Bridging per port
 - Two-Wire \$ 6.50
 - Four-Wire \$ 6.50
 - (c) Telephoto Bridging per port
 - Two-Wire \$ 6.50
 - Four-Wire \$ 6.50
 - (d) DATAPHONE Select-A-Station Bridging

Sequential Arrangement, Ports Per channel connected

- Two-wire \$ 22.19
- Four-wire \$117.70

Addressable Arrangement, Ports Per channel connected

- Two-wire \$ 23.75
- Four-wire \$102.80
- (e) Telemetry and Alarm Bridging

Active Bridging Channel Connections Per channel connected

- Split Band \$ 8.89
- Summation \$ 3.47

Passive Bridging Channel Connections Per channel connected \$ 0.24

17.	Rates and Charges (Cont'd)						
	17.3 Special Access Service (Cont'd)						
		17.3.4	Void	ce Grad	de Service (Cont'd)	Mc	nthly Rate
			(C)		nal Features and ions (Cont'd)		
				(2)	Conditioning Per Termination		
					- С-Туре	\$	7.20
					- Improved Attenuation Distortion*		None
					- Improved Envelope Delay Distortion*		None
					- Data Capability	\$	4.95
					- Telephoto Capability	\$	9.02
					- Sealing Current		None
				(3)	Improved Return Loss for Effective Two-Wire or Four-Wire Transmission Per Termination		
					- Two-Wire	\$	12.80
					- Four-Wire	\$	12.80
				(4)	Customer Specified Receive Level per two-wire termination	\$	8.80

Improved Attenuation Distortion and Improved Envelope Delay Distortion will continue to be provided to all customers who were provided with either or both of these optional features in conjunction with C-Type Conditioning prior to May 4, 1988.

Issued: May 23, 2002

٠

17. Rates and Charges (Cont'd)

- 17.3 Special Access Service (Cont'd)
 - 17.3.4 Voice Grade Service (Cont'd)

Monthly __Rate

(C) Optional Features and Functions (Cont'd) Multiplexing Per arrangement (5) Voice to Telegraph Grade \$226.19 Signaling Capability (6) Per termination \$ 12.95 Selective Signaling Arrangement (7) \$ 6.50 Per arrangement Transfer Arrangement (8) (key activated* or Dial-Up**) - Per four port arrangement including control channel termination*** \$ 3.13 - Per five port arrangement including control channel termination*** \$ 7.14 (9) Public Packet Switching Network (PPSN) Interface Arrangement Per arrangement ICB

ICB rates and charges are filed in 17.3.9 following.

* The key activated control channel is rated as a Metallic Channel Termination and Channel Mileage, if applicable.

- ** The Dial-Up option requires the customer to purchase the Controller Arrangement from 13.3.4 preceding.
- *** An additional Channel Termination charge will apply whenever a spare channel is configured as a leg to the customer designated premises. Additional channel mileage charges will also apply when the transfer arrangement is not located in the customer designated premises serving wire center.

17. Rates and Charges (Cont'd)

- 17.3 Special Access Service (Cont'd)
 - 17.3.5 Program Audio Service

Regulations concerning Program Audio Service are set forth in 7.7 preceding.

		Monthly	Daily*	Nonrec	curring Charge
		Rate	Rate	Monthly	Daily
(A)	Channel Termi Per Terminati				
- 100 - 50	to 3500 Hz 5 to 5000 Hz to 8000 Hz to 15000 Hz	76.20	\$4.38 7.62 7.62 7.62	\$230.00 230.00 230.00 230.00	\$230.00 230.00 230.00 230.00
(B)	Channel Milea	ge			
	(1) Channel Per Mil	Mileage Fa	acility	Monthly <u>Rate</u>	Daily* <u>Rate</u>
	- 100 t - 50 t	o 3500 Hz o 5000 Hz o 8000 Hz o 15000 Hz		\$ 2.94 5.89 8.83 11.77	\$0.29 0.59 0.88 1.18
	(2) Channel M: Per Ter	ileage Tern mination	nination		
		o 3500 Hz o 5000 Hz o 8000 Hz		\$29.56 59.11 88.67	\$2.96 5.91 8.87

- 50 to 15000 Hz 118.22 11.82

• Daily rates will be topped and maximum rates derived as set forth in 7.2.2(B) preceding.

Issued: May 23, 2002

Effective: May 24, 2002

17. Rates and Charges (Cont'd)

17.3 Special Access Service (Cont'd)

17.3.5 Program Audio Service (Cont'd)

			Monthly Rate	Daily* <u>Rate</u>
(C)	Opti	onal Features and Functions		
	(1)	Bridging, Distribution Amplifier Per Port	\$19.97	\$2.00
	(2)	Gain Conditioning per service	\$12.90	\$1.29
	(3)	Stereo per service	\$22.15	\$2.22

• Daily rates will be topped and maximum rates derived as set forth in 7.2.2(B) preceding.

17. Rates and Charges (Cont'd)

17.3 Special Access Service (Cont'd)

17.3.6 <u>Video Service</u> Regulations concerning Video Service are set forth in 7.8 preceding.

					Nonre	ecurring
			Monthly	-		Charge
			Rate	Rate	Monthly	Daily
(A)		nel Termin Perminatio				
	- 41 - 61	7-1 or 2 27-5 27-5 7-15	\$452.16 452.16 452.16 452.16	\$248.69 248.69 248.69 248.69	\$251.00 251.00 251.00 251.00	\$251.00 251.00 251.00 251.00
(B)	Chanr	nel Mileag	е		Monthly Rate	Daily* Rate
	(1)	Channel Per Mile	Mileage Fac	ility		
		- All			\$384.86	\$211.67
	(2)	Channel Per Term	Mileage Ter ination	mination		
		- All			\$410.05	\$225.53

* Daily rates will be topped and maximum rates derived as set forth in 7.2.2(B) preceding.

Issued: May 23, 2002

Effective: May 24, 2002

17. Rates and Charges (Cont'd)

- 17.3 Special Access Service (Cont'd)
 - 17.3.7 Digital Data Service

Regulations concerning Digital DataMonthlyNonrecurringService are set forth in 7.9 preceding.RateCharge

(A) Channel Termination Per termination

- 2.4 kbps	\$76.20	\$240.00
- 4.8 kbps	76.20	240.00
- 9.6 kbps	76.20	240.00
- 19.2 kbps	76.20	240.00
- 56.0 kbps	76.20	240.00
- 64.0 kbps	76.20	240.00

(B) Channel Mileage

(1) Channel Mileage Facility Per Mile

- 2.4 kbps	\$ 2.80
- 4.8 kbps	2.80
- 9.6 kbps	2.80
- 19.2 kbps	2.80
- 56.0 kbps	3.96
- 64.0 kbps	3.96

(2) Channel Mileage Termination Per Termination

-	2.4 kbps	\$28.08
-	4.8 kbps	28.08
-	9.6 kbps	28.08
-	19.2 kbps	28.08
-	56.0 kbps	39.79
-	64.0 kbps	39.79

17. Rates and Charges (Cont'd)

- 17.3 Special Access Service (Cont'd)
 - 17.3.7 Digital Data Service (Cont'd)

Monthly Rate (C) Optional Features and Functions Bridging Per port \$ 7.85 (1)\$ 6.21 (2) Loop Transfer Arrangement Per four port arrangement* Key activated** or Dial-Up*** Public Packet Switching (3) Network Interface Arrangement - Per 9.6 kbps arrangement ICB - Per 56.0 kbps arrangement ICB (D) Channel Service Unit Per Termination**** - 2.4 kbps \$31.05 - 4.8 kbps 31.05 - 9.6 kbps 31.05 - 56.0 kbps 31.05

- * An additional Channel Termination charge will apply whenever a spare channel is configured as a leg to the customer designated premises. Additional Channel Mileage charges will also apply when the transfer arrangement is not located in the customer designated premises serving wire center.
- ICB Rates and Charges are filed in 17.3.9 following.
- ** The key activated control channel is rated as a Metallic Channel Termination and Channel Mileage, if applicable.
- *** The Dial-Up option requires the customer to purchase the Controller Arrangement from 13.3.4 preceding.
- **** Channel Service Units will only be provided under tariff if they existed in the Telephone Company's inventory as of November 18, 1983.

17.	Rates	and Chai	rges (C	ont'd)			
	17.3	Special	Access Service (Cont'd)				
		17.3.8	Regul	<u>Capacity Service</u> ations concerning High Capacity Serv in 7.10 preceding.	Monthly	Nonrecurring	
			(A)	Channel Termination Per Termination	<u>Rate</u>	<u>Charge</u>	
				- DS1 1.544 Mbps - DS1C 3.152 Mbps - DS2 6.312 Mbps	\$176.82 ICB ICB	\$251.00 ICB ICB	
				 Capacity of 1 DS3 44.736 Mbps Interface per DS3 Channel Installed 	2,051.19	251.00	
				 Capacity of 3 DS3 44.736 Mbps Interface per DS3 Channel Installed 	1,569.16 1,220.46	251.00	
				 Capacity of 6 DS3 44.736 Mbps Interface per DS3 Channel Installed 	2,953.72 1,148.67	251.00	
				 Capacity of 12 DS3 44.736 Mbps Interface per DS3 Channel Installed 	4,799.79 933.29	251.00	
				- DS4 274.176 Mbps	ICB	ICB	
			(B)	Channel Mileage (1) Channel Mileage Facility Per Mile - 64 kbps* - 1.544 Mbps - 3.152 Mbps - 6.312 Mbps - 44.736 Mbps - 274.176 Mbps	\$ 3	.14	

* Applies to through connections of 2.4, 4.8, 9.6, 56.0 and 64 kbps. ICB rates and charges are filed in 17.3.9 following.

17.	. <u>Rates and Charges</u> (Cont'd)					
	17.3 <u>Special Access Service</u> (Cont'd)					
	17.3.8 High Capacity Service (Cont'd)					
			(B)	Chanr	nel Mileage (Cont'd)	
				(2)	Channel Mileage Termination Per Termination - 64 kbps* - 1.544 Mbps - 3.152 Mbps - 6.312 Mbps - 44.736 Mbps - 274.176 Mbps	<u>Monthly Rate</u> \$ 39.79 94.38 ICB ICB 525.64 ICB
			(C)	Term	Discounts DS1 and DS3 services 36 months 60 months	Percentage 10% 20%
			(D)	Optic	onal Features and Functions	Monthly Rate
				(1)	Multiplexing, per arrangement	
					DS4 to DS1	ICB
					DS3 to DS1	\$474.31
					DS2 to DS1	ICB
					DS1C to DS1	ICB
					DS1 to Voice **	\$183.12
					DS1 to DS0	\$183.12
					DS0 to Subrates	
					 Up to 20 2.4 kbps services Up to 10 4.8 kbps services Up to 5 9.6 kbps services 	\$390.00 265.00 235.00

- * Applies to through connections of 2.4, 4.8, 9.6, 56.0 and 64 kbps. ICB rates and charges are filed in 17.3.9 following.
- ** A channel of this DS1 to the Hub can be used for Digital Data service. ICB rates and charges are filed in 17.3.9 following.

17. Rates and Charges (Cont'd)

- 17.3 Special Access Service (Cont'd)
 - 17.3.8 High Capacity Service (Cont'd)
 - (D) Optional Features and Functions (Cont'd)

			Monthly Rate	Nonrecurring Charge
	(2)	Automatic Loop Transfer Per arrangement*	\$ 158.00	
	(3)	Transfer Arrangement (key activated** or Dial-Up***) Per four port arrangement including control channel termination**** Clear Channel Capability - per 1.544 Mbps	\$ 172.20	
		transmission path	None	
	(5)	Shared SONET Ring Interoff Transport - per DS3 Channel Mileage Facility	ice None	
(E)	Equip: - 1.5	rk Channel Terminating ment (NCTE) Per termination 44 Mbps omatic Loop Transfer	\$ 89.60 360.00	
(F)	- per	ccess Service Connection 1.544 Mbps 44.736 Mbps	\$ 180.00 1,250.00	\$170.00 555.00

- * An additional Channel Termination charge will apply whenever the spare line is provided as a leg to the customer designated premises.
- ** The key activated control channel is rated as a Metallic Channel Termination and Channel Mileage, if applicable.
- *** The Dial-Up option requires the customer to purchase the Controller Arrangement from 13.3.4 preceding.
- **** An additional Channel Termination charge will apply whenever a spare channel is configured as a leg to the customer designated premises. Additional channel mileage charges will also apply when the transfer arrangement is not located in the customer designated premises serving wire center.

- 17. Rates and Charges (Cont'd)
 - 17.3 <u>Special Access Service</u> (Cont'd)
 - 17.3.9 RESERVED FOR FUTURE USE

- 17. Rates and Charges (Cont'd)
 - 17.3 Special Access Service (Cont'd)
 - 17.3.9 RESERVED FOR FUTURE USE

- 17. Rates and Charges (Cont'd)
 - 17.3 Special Access Service (Cont'd)
 - 17.3.9 RESERVED FOR FUTURE USE

- 17. Rates and Charges (Cont'd)
 - 17.3 <u>Special Access Service</u> (Cont'd)
 - 17.3.9 RESERVED FOR FUTURE USE

- 17. Rates and Charges (Cont'd)
 - 17.3 <u>Special Access Service</u> (Con't)
 - 17.3.9 RESERVED FOR FUTURE USE

- 17. Rates and Charges (Cont'd)
 - 17.3 Special Access Service (Cont'd)
 - 17.3.9 RESERVED FOR FUTURE USE

- 17. Rates and Charges (Cont'd)
 - 17.3 <u>Special Access Service</u> (Cont'd)
 - 17.3.9 RESERVED FOR FUTURE USE

- 17. Rates and Charges (Cont'd)
 - 17.3 <u>Special Access Service</u> (Cont'd)
 - 17.3.9 RESERVED FOR FUTURE USE

- 17. Rates and Charges (Cont'd)
 - 17.3 <u>Special Access Service</u> (Cont'd)
 - 17.3.9 RESERVED FOR FUTURE USE

- 17. Rates and Charges (Cont'd)
 - 17.3 <u>Special Access Service</u> (Cont'd)
 - 17.3.10 RESERVED FOR FUTURE USE

- 17. Rates and Charges (Cont'd)
 - 17.3 Special Access Service (Cont'd)
 - 17.3.10 RESERVED FOR FUTURE USE

- 17. <u>Rates and Charges</u> (Cont'd)
 - 17.3 Special Access Service (Cont'd)
 - 17.3.10 RESERVED FOR FUTURE USE

17. Rates and Charges (Cont'd)

- 17.3 Special Access Service (Cont'd)
 - 17.3.11 <u>Synchronous Optical Channel Service</u> Regulations concerning Synchronous Optical Channel Service are set forth in 7.11 preceding.

(A)	Channel Termination	Monthly Rate	Nonrecurring <u>Charge</u>
	Per Termination		
	- OC3/OC3c 155.52 M - OC12 622.08 M	1 ,	\$614.00 614.00
(B)	Channel Mileage Facility Per Mile		
	- OC3/OC3c 155.52 M - OC12 622.08 M	bps \$ 140.00 bps 280.00	
(C)	Channel Mileage Terminati Per Termination	lon	
	- 0C3/0C3c 155.52 M - 0C12 622.08 M	1	
(D)	Term Discounts OC3/OC3c and OC12 Service	Percentage	2
	36 months 60 months	10% 20%	

17. <u>Rates and Charges</u> (Cont'd)

17.3 Special Access Service (Cont'd)

17.3.11 Synchronous Optical Channel Service (Cont'd)

(E) Optional Features and Functions

		Monthly Rate	Nonrecurring Charge
(1)	Customer Node Per Node		
	- OC3/OC3c 155.52 Mk - OC12 622.08 Mk		
	Customer Premises Port Per Port		
	- OC3/OC3c 155.52 M - STS-1 51.84 M - DS3 44.736 M - DS1 1.544 M	Abps 195.00 Abps 195.00	213.00
(2)	Add/Drop Multiplexing Central Office Port Per Port		
	- OC3/OC3c 155.52 M - DS3 44.736 M - DS1 1.544 M	-	
(3)	Shared SONET Ring Interoffice Transport Per Channel Mileage Facility		
	- 0C3/0C3c - 0C12	None None	
(4)	DSL Access Service Connection - Per OC3/OC3c	\$2,190.00	\$1,145.00

17. Rates and Charges (Cont'd)

- 17.4 Other Services
 - 17.4.1 Access Ordering

		Charge	Tariff Section <u>Reference</u>
(A)	Access Order Charge		
	Per order	\$136.00	5.4.1
(B)	Service Date Change Charge		
	A Service Date Change Charge will apply, on a per order per occurrence basis, for each service date changed. The Access Order Charge as specified in 17.4.1(A) preceding does not apply. The applicable charge is	5:	
	Service Date Change Charge, per order	\$53.00	5.4.3
(C)	Design Change Charge		
	The Design Change Charge will apply on a per order per occurrence basis, for each order requiring design change. The applicable charge is:		
	Design Change Charge, per order	\$53.00	5.4.3
(D)	Miscellaneous Service Order Charge		
	Per Occurrence	\$53.00	5.4.2

17. Rates and Charges (Cont'd)

17.4 Other Services (Cont'd)

17.4.2 Additional Engineering

Addi	tional Engineering Periods	Each Half Hour or Fraction <u>Thereof</u>	Tariff Section <u>Reference</u>
(A)	Basic Time per engineer normally scheduled working hours	\$25.35	13.1
(B)	Overtime per engineer outside of normally scheduled working hours	\$38.02	13.1
(C)	Premium Time outside of scheduled work day, per engineer	\$50.69	13.1

17. Rates and Charges (Cont'd)

17.4 Other Services (Cont'd)

17.4.3 Additional Labor

		Each Half Hour or	Tariff
Add	litional Labor	Fraction	Section
_	Periods	Thereof	Reference
(A)	Installation or Repair		
	- Overtime, outside of normally scheduled working hours on a scheduled work day, per technician	\$33.03*	13.2.1 & 13.2.2
	- Premium Time, outside of scheduled work day, per technician	\$44.04*	13.2.1 & 13.2.2
(B)	Stand by		
	- Basic time, normally scheduled working hours, per technician	\$22.92*	13.2.3
	- Overtime, outside of normally scheduled working hours on a scheduled work day, per technician	\$34.37*	13.2.3
	- Premium Time, outside of scheduled work day, per technician	\$45.83*	13.2.3

* A call out of a Telephone Company employee at a time not consecutive with the employee's scheduled work period is subject to a minimum charge of four hours.

17. Rates and Charges (Cont'd)

17.4 Other Services (Cont'd)

17.4.3 Additional Labor (Cont'd)

	Additional Labor Periods	Each Half Hour or Fraction Thereof		
		Installation and Repair Technician	Maintenance	Tariff Section <u>Reference</u>
(C)	Testing and Maintenance with other Telephone Companies, or Other Labor			
	- Basic Time per technician normally scheduled working hours	\$22.02	\$23.33	13.2.4 & 13.2.5
	 Overtime per technician outside of normally scheduled working hours on a scheduled work day, 	\$33.03*	\$34.99*	13.2.4 & 13.2.5
	- Premium Time per technician outside of scheduled work day	\$44.04*	\$46.65*	13.2.4 & 13.2.5

* A call out of a Telephone Company employee at a time not consecutive with the employee's scheduled work period is subject to a minimum charge of four hours.

Issued: May 23, 2002

17. Rates and Charges (Cont'd)

- 17.4 Other Services (Cont'd)
 - 17.4.4 Miscellaneous Services
 - (A) Additional Cooperative Acceptance Testing Switched Access

Testing Periods	Each Half Hour or Fraction Thereof	Tariff Section <u>Reference</u>
Basic Time, Overtime* and Premium Time*	See the rates for Additional Labor as set forth in 17.4.3 (C) preceding.	13.3.1(A)(1)

(B) Additional Automatic Testing - Switched Access

To First Point of Switching

Additional Tests

Additional Tests	Per Test Per Transmission Path	
Gain-Slope Tests	\$2.89	13.3.1(A)(2)
C-Notched Noise Test	s \$2.89	13.3.1(A)(2)
1004 Hz Loss**	\$2.89	13.3.1(A)(2)
C-Message Noise**	\$2.89	13.3.1(A)(2)
Balance (return loss)** \$2.89	13.3.1(A)(2)

- * A call out of a Telephone Company employee at a time not consecutive with the employee's scheduled work period is subject to a minimum charge of four hours.
- ** 1004 Hz Loss, C-Message Noise and Balance are non-chargeable routine tests, however, they may be requested on an as needed or more than routine scheduled basis, in which case the charges herein apply.

- 17. Rates and Charges (Cont'd)
 - 17.4 Other Services (Cont'd)
 - 17.4.4 Miscellaneous Services (Cont'd)
 - (C) Additional Manual Testing Switched Access

To First Point of Switching

Additional Tests

Gain-Slope,	Each Half Hour or Fraction Thereof	Tariff Section Reference
C-Notched Noise and any other agreed to tests, per technician	See the rates for Additional Labor as set forth in 17.4.3(C) preceding	13.3.1(A)(3)

(D) Additional Cooperative Acceptance Testing - Special Access

Testing Periods	Each Half Hour or Fraction Thereof	Tariff Section <u>Reference</u>
Basic Time, Overtime* and Premium Time*	See the rates for Additional Labor as set forth in 17.4.3 (C preceding.	13.3.1(B)(1)

* A call out of a Telephone Company employee at a time not consecutive with the employee's scheduled work period is subject to a minimum charge of four hours.

17. Rates and Charges (Cont'd)

17.4 Other Services (Cont'd)

17.4.4 Miscellaneous Services (Cont'd)

(E) Additional Manual Testing - Special Access

	Testing Periods	Each Half Hour or Fraction Thereof	Tariff Section Reference
	Basic Time, Overtime* and Premium Time*	See the rates for Additional Labor as set forth in 17.4.3 (C) preceding.	13.3.1(B)(2)
(F)	Maintenance of Service		
	Maintenance of Service Periods	Each Half Hour or Fraction Thereof	Tariff Section Reference
	Basic Time, Overtime* and Premium Time*	See the rates for Additional Labor as set forth in 17.4.3 (C) preceding	13.3.2

* A call out of a Telephone Company employee at a time not consecutive with the employee's scheduled work period is subject to a minimum charge of four hours.

17. Rates and Charges (Cont'd)

17.4 Other Services (Cont'd)

- 17.4.4 Miscellaneous Services (Cont'd)
 - (G) Telecommunications Service Priority

		Nonrecurring Charge	Tariff Section <u>Reference</u>
	Per service arranged	\$54.63	13.3.3
(H)	Controller Arrangement	Monthly _Rate	
	Per Arrangement	\$100.00	13.3.4(A)
(I)	Presubscription	Nonrecurring Charge	
	Per Telephone Exchange Service line or trunk*	\$5.00	13.4
(J)	Unauthorized PIC Change		
	- Residence/Business Per Telephone Exchange Service line or trunk	\$35.65	13.6
	- Per Pay Telephone Exchange Service line or trunk	\$57.57	13.6

* This charge is generally billed to the end user who is the subscriber to the Telephone Exchange Service. In those instances where the IC both requests the presubscription change, and requests the associated charge be billed to it, the Telephone Company will bill the IC. In the event an end user is incorrectly presubscribed due to misassignment on the part of the Telephone Company, no charge shall apply. In the event an end user is incorrectly presubscribed due to misassignment on the part of the IC, and the IC is unable to document such an assignment, the Telephone Company will apply the charge to the IC responsible for the misassignment of the end user and assign the end user to an IC of the end user's choice.

Issued: May 23, 2002

17. Rates and Charges (Cont'd)

17.4 Other Services (Cont'd)

17.4.4 Miscellaneous Services (Cont'd)

(K) Blocking Service*

		Nonrecurring Charge	
	 Per exchange service line, or trunk and/ or per Feature Group A Switched Access Line 	\$11.20	13.8
(L)	Billing Name and Address Se	ervice	
	- Per BNA Order	\$50.94	13.9.4(A)
	- Per BNA Record	\$ 0.33	13.9.4(A)
	- Optional Magnetic Tape Charge-Per Magnetic Tape	\$91.44	13.9.4(B)
	 Optional Format Programming Charge Per each half hour or fraction thereof 	\$37.20	13.9.4(C)
(M)	Originating Line Screening (OLS) Service		
	- Per exchange service line	\$ 7.95	13.10
(N)	Coin Supervision Additive Service	Monthly <u>Rate</u>	
	- Per exchange service line	\$ 2.21	13.12

* Blocking access to 900 Service is offered to all subscribers at no charge

- (a) from November 1, 1993 through December 31, 1993 and
- (b) at the time telephone service is established at a new number and for 60 days thereafter.

Issued: May 23, 2002

- 17. Rates and Charges (Cont'd)
 - 17.4 Other Services (Cont'd)
 - 17.4.4 Miscellaneous Services (Cont'd)

17. <u>Rates and Charges</u> (Cont'd)

17.4 Other Services (Cont'd)

17.4.5 Special Federal Government Access Services

(A)	Voice Grade Secure Communications	Monthly Nonrecurring Termination <u>Rates</u> <u>Charges</u> <u>Charges</u>
	Type I, each T-3 Conditioning,	ICB rates and charges apply
	Additional Conditioning, per service termination	ICB rates and charges apply
	Type II, each G-1 Conditioning,	ICB rates and charges apply
	Type III, each G-2 Conditioning,	ICB rates and charges apply
	Additional Conditioning, per service termination	ICB rates and charges apply
	Type IV, each G-3 Conditioning,	ICB rates and charges apply
	Additional Conditioning, per service termination	ICB rates and charges apply
(B)	Wideband Digital Special 2	Access Service
	Wideband Coguro	Monthly Nonroquering Morringtion

Wideband Secure _Communications_	Monthly Rates	Nonrecurring Charges	Termination Charges
Type I, each	ICB rate	es and charges	apply
Type II, each	ICB rate	es and charges	apply
Type III, each	ICB rate	es and charges	apply

17. Rates and Charges (Cont'd)

- 17.4 Other Services (Cont'd)
 - 17.4.6 Special Facilities Routing of Access Services
 - (A) Diversity

For each service provided in accordance with 11.1.1 preceding, the rates and charges will be developed on an individual case basis.

(Reserved for future use.)

(B) Avoidance

For each service provided in accordance with 11.1.2 preceding, the rates and charges will be developed on an individual case basis.

(Reserved for future use.)

(C) Diversity and Avoidance Combined

For each service provided in accordance with 11.1.1 and 11.1.2 preceding, combined, the rates and charges will be developed on an individual case basis.

(Reserved for future use.)

(D) Cable-Only Facilities

For each service provided in accordance with 11.1.4 preceding, the rates and charges will be developed on an individual case basis.

(Reserved for future use.)

17. <u>Rates and Charges</u> (Cont'd)

17.4 Other Services (Cont'd)

17.4.7 Specialized Service or Arrangements

Specialized Service or Arrangements are provided on an individual case basis as set forth following:

(A) 3-DS3 Self-Healing Ring for COMDATA

			Rate Per Month	Tariff Section <u>Reference</u>
	(1)	3-DS3 Self-Healing Ring A dedicated, high capacity, network designed to provide increased reliability and functionality via a self- healing ring between customer designated locations and Telephone Company Central Offices.	\$7,165.00	12.2.1
	(2)	DS3 Channel Interface Provides DS3 electrical channelization at the customer designated premises and/or a central office located on the 3-DS3 ring. Applies for every DS3 that originates or terminates at the customer designated premises and/or central office location.	\$120.00	12.2.1
	(3)	DS1 Channel Interface Provides DS1 electrical channelization at the customer designated premises and/or a central office located on the 3-DS3 ring. Applies for every DS1 that originates or terminates at the customer designated premises and/or central office location.	\$25.00	12.2.1
(B)	<u>1-DS3</u>	Self-Healing Shared Ring		
	desig relia via a heali desig	red, high capacity, network ned to provide increased bility and functionality jointly provided self- ng ring between customer nated locations and the		10.0.0
	Laver	gne wire center per DS3.	\$2,965.00	12.2.2

17. <u>Rates and Charges</u> (Cont'd)

17.4 Other Services (Cont'd)

- 17.4.8 Public Packet Data Network (Cont'd)
 - (A) Frame Relay Access Service

Regulations concerning Frame Relay Access Service are set forth in 16.1 preceding.

		Monthly Rate	Nonrecurring <u>Charge</u>
Conr	nections		
(1)	Frame Relay Access Connection (FRAC) (per FRAC)		
	56.0 kbps 64.0 kbps 1.544 Mbps 44.736 Mbps	\$135.00 \$135.00 \$340.00 \$2,710.00	\$240.00 \$240.00 \$251.00 \$251.00
(2)	Frame Relay Inter-net Connection (FRIC) (per FRIC)	work_	
	1.544 Mbps 44.736 Mbps	\$340.00 \$2,710.00	\$251.00 \$251.00
(3)	End User Port (per port)		
	56.0 kbps 64.0 kbps 1.544 Mbps 44.736 Mbps	\$ 70.00 \$ 70.00 \$163.00 \$1,140.00	
(4)	Inter-network Custome (per port)	er Port	
	1.544 Mbps 44.736 Mbps	\$163.00 \$1,140.00	
(5)	Term Discounts		Percentage
	36 months 60 months		10% 20%

17. Rates and Charges (Cont🗆d)

17.4 Other Services (Cont'd)

17.4.8 Public Packet Data Network (Cont'd)

(A) Frame Relay Access Service (Cont'd)

(6) Permanent Virtual Connections (PVCs)

(a)	Standard	Monthly
	CIR	Rate
	 8 kbps 16 kbps 28 kbps 32 kbps 56 kbps 64 kbps 128 kbps 192 kbps 256 kbps 384 kbps 512 kbps 768 kbps 	\$ 5.00 \$ 5.00 \$ 6.00 \$ 6.00 \$ 7.00 \$ 7.00 \$ 7.00 \$ 9.00 \$ 12.00 \$ 14.00 \$ 20.00 \$ 28.00 \$ 36.00
(b)	Extended	Monthly
	CIR	Rate
	 8 kbps 16 kbps 28 kbps 32 kbps 56 kbps 64 kbps 128 kbps 192 kbps 256 kbps 384 kbps 512 kbps 768 kbps 	\$ 6.00 \$ 6.00 \$ 7.00 \$ 7.00 \$ 8.00 \$ 8.00 \$ 15.00 \$ 25.00 \$ 30.00 \$ 45.00 \$ 60.00

(b)

768 kbps

Nonrecurring
Charge

\$ 90.00

50.00

(8)	PVC	Rearrangement	Charge	\$25.00

17. Rates and Charges (Cont'd)

- 17.4 Other Services (Cont'd)
 - 17.4.9.1 Digital Subscriber Line Access Services
 - (A) Asymmetric Digital Subscriber Line Access Service

Regulations concerning Asymmetric Digital Subscriber Line Access Service are set forth in Setion 8.1, preceding.

ADSL Line Charge	Monthly Rate	Nonrecurring <u>Charge</u>
- Per local exchange Telephone service Line	\$35.95	\$95.00

(B) Symmetric Digital Subscriber Line Access Service

Regulations concerning Symmetric Digital Subscriber Line Access Service are set forth in Section 8.2, preceding.

SDSL Line Charge	Monthly Rate	Nonrecurring <u>Charge</u>
- Per Voice-Data Option - 768 kbps	\$35.95	\$95.00
- Per Data-Only Option - 144 kbps - 768 kbps	\$67.00 \$99.00	\$251.00 \$251.00

17. Rates and Charges (Cont'd)

- 17.4 Other Services (Cont'd)
 - 17.4.9.2 Digital Subscriber Line Access Services (Cont'd)
 - (C) DSL Access Services Discount Pricing Arrangement

Regulations concerning the DSL Access Services Discount pricing Arrangement Monthly Plan or Term plan are set forth in 8.3, preceding.

		Monthly Rate	Nonrecurring Charge
(1)	Monthly Plan		
	ADSL Line Charge - Per local exchange Telephone service line SDSL Line Charge	\$33.95 e	\$95.00
	- Per Voice-Data Option 768 kbps	- \$33.95	\$95.00
	- Per Data-Only Option - 144 kbps	- \$64.00	\$251.00
	- Per Data-Only Option - 768 kbps	- \$95.00	\$251.00
(2)	Term Plan		
	(a) Term Dlan Change		

(a) Term Plan Charge

-	Pe	er Serving Wire			
	Се	enter included in			
	а	Term Plan			
	-	Pricing Option	1	\$150.00	None
	_	Pricing Option	2	\$350.00	None

Original Page 17-42.1.2 Effective: May 24, 2002

Issued: May 23, 2002

17. Rates and Charges (Cont'd)

- 17.4 Other Services (Cont'd)
 - 17.4.9 Digital Subscriber Line Access Services (Cont'd)
 - (C) DSL Access Services Discount Pricing Arrangement (Cont'd)
 - (2) <u>Term Plan</u> (Cont'd)
 - (b) Term Plan Line Charges

	1 Year <u>Option 1</u>	3 Year Option 1	1 Year <u>Option 2</u>	3 Year Option 2	Non- recurring All
ADSL	\$30.95	\$27.95	\$27.95	\$24.95	\$95.00
SDSL Voice-Data Optic - 768 kbps Data-Only Option	n \$30.95	\$27.95	\$27.95	\$24.95	\$95.00
- 144 kbps - 768 kbps	\$60.00 \$90.00	\$56.00 \$85.00	\$56.00 \$85.00	\$54.00 \$83.00	\$251.00 \$251.00

D) DSL Network Reconfiguration

Regulations concerning DSL Network Reconfigurations are set forth in Sections 8.1.5(E) and 8.2.5(E), preceding.

DSL Network Reconfiguration	Monthly Rate	Nonrecurring <u>Charge</u>
- Per DSL Access Service Line, per request	None	\$27.00

Original Page 17-42.1.3

17. Rates and Charges (Cont'd)

17.4 Other Services (Cont'd)

- 17.4.9 Digital Subscriber Line Access Services (Cont'd)
 - (F) DSL Extended Transport #

Regulations concerning DSL Extended Transport are set forth in Section 8.1.5(D) and 8.2.5(D), preceding.

Per 1.544 Mbps Path, Per Mile	Monthly <u>Rate</u>
First 25 miles	¢0_00

First 25 miles		Ş0.00
Each mile over	25 miles	\$15.31

The monthly rate will not apply during the transition period of June 1, 2001 through August 31, 2001. Access Order Charges will not apply to any orders for DSL Extended Transport placed between June 1, 2001 and August 31, 2001. If a TSP customer with an existing service arrangement on June 1, 2001 that connects Special Access Service with ADSL and/or SDSL Access Service fails to place an order for DSL Extended Transport by August 31, 2001, then the Telephone Company will reconfigure its network to provide one DSL Extended Transport virtual circuit path between the DSL Transport Hub and associated DSL Access Service Connection Point for each service arrangement.

Original Page 17-42.2

ACCESS SERVICE

Issued: May 23, 2002

Effective: May 24, 2002

BORDERLAND COMMUNICATIONS, LLC

- 17. Rates and Charges (Cont'd)
 - 17.4 Other Services (Cont'd)
 - 17.4.9 Digital Subscriber Line Access Services (Con't)
 - (E) DSL Access Services Promotional Offerings
 - (1) Nonrecurring Charge Waiver

Telephone Companies will waive the Nonrecurring Charge for each new ADSL Access Line and/or SDSL Voice-Data Option Access Line ordered between February 1, 2001 and January 31, 2002 when the customer commits to retain the ADSL Access Line and/or SDSL Voice-Data Option Access Line in service for a minimum period of 12 months following installation of service. If the ADSL Access Line and/or SDSL Voice-Data Option Access Line is disconnected for any reason prior to the end of the 12-month minimum commitment period, the Telephone Company will bill the customer an amount equal to the waived Nonrecurring Charge.

INTRASTATE ACCESS SERVICES

GENERAL

This part applies to the provision of Intrastate Access Services.

Regulations, Rates and Charges applying to the provision of Access Services for Connection to Intrastate Communications Facilities for Intrastate Customers within the operating territory of Borderland Communications, LLC in the State of Michigan are as specified in the Borderland Communications, LLC Tariff F.C.C. No 1, Access Services, as it now exists, and as it may be revised, added to or supplemented.

Borderland Communications, LLC in providing Intrastate IntraLATA and Intrastate InterLATA communications retains Dial - 1+, and 0-Message Telecommunications Services (MTS).

Any rules and regulations relating to deposits, billing and payments, as specified elsewhere in this tariff, are subject to modification by M.P.S.C.

In those cases where the customer is unable, or does not, provide Percentage of Intrastate IntraLATA Use (PILU) as specified herein, the Telephone Company shall compute the PILU as a residual of the Percentage of Interstate Use (PIU) and Percentage of Intrastate InterLATA use (PIU) reported by the customer.

Access Services are provided by means of wire, fiber optics, radio or any other suitable technology or a combination thereof.



ssued: November 15, 2001

Effective: December 1, 2001

Issued under the authority of the Michigan Public Service Commission Order dated April 11, 2000, in Case No. U-12265.

INTRASTATE ACCESS SERVICES

GENERAL

EXCEPTIONS TO BORDERLAND COMMUNICATIONS, LLC TARIFF F.F.C. NO. 1

- Section 1 No Exceptions
- Section 2 No Exceptions

Section 3

- Federal Universal Service Charges, as applied to Residential, Business, Centrex CO, ISDN PRI, ISDN BRI, and End User Special Access Service Intrastate customers.

Section 4

- End User Access Service Charges, as applied to Residential, Business, and Centrex CO Service Intrastate customers.
- Section 5 No Exceptions Section 6 No Exceptions Section 7 No Exceptions Section 8 No Exceptions Section 9 No Exceptions Section 10 No Exceptions Section 11 No Exceptions Section 12 No Exceptions Section 13 No Exceptions Section 14 No Exceptions Section 15 No Exceptions Section 16 No Exceptions Section 17
- Federal Universal Service Charges, as applied to Residential, Business, Centrex CO, ISDNPRI, ISDN BRI, and End User Special Access Service Intrastate customers.
- End User Access Service Charges, as applied to Residential, Business, and Centrex CO Service Intrastate customers.



Issued: November 15, 2001

Effective: December 1, 2001

Issued under the authority of the Michigan Public Service Commission Order dated April 11, 2000, in Case No. U-12265.

By: Bruce C. Reuber, Vice President

Niagara, Wisconsin

EXCEPTIONS TO BORDERLAND COMMUNICATIONS, LLC F.C.C. NO. 1 - SECTION 3

- 3. Carrier Common Line Access Service and Federal Universal Service Charge
 - 3.9 Federal Universal Service Charge
 - 3.9.1 Rate Application

Federal Universal Service Charges (FUSC) are zero rated in the Intrastate jurisdiction.



Issued: November 15, 2001

Effective: December 1, 2001

Issued under the authority of the Michigan Public Service Commission Order dated April 11, 2000, in Case No. U-12265.

By: Bruce C. Reuber, Vice President

EXCEPTIONS TO BORDERLAND COMMUNICATIONS, LLC TARIFF F.C.C. NO. 1 - SECTION 4

- 4. End User Access Service
 - 4.1 General Description
 - 4.2 Limitations
 - (A) Exclusions
 - (B) Lifeline Service
 - 4.3 Undertaking of the Telephone Company
 - 4.4 Obligations of Radio Common Carriers
 - 4.5 Payment Arrangements and Credit Allowances
 - 4.5.1 Minimum Period
 - 4.5.2 Cancellation of Orders
 - 4.5.3 Changes to Orders
 - 4.5.4 Allowance for Interruptions
 - 4.5.5 Temporary Suspension of Service

4.6 Rate Regulations

- 4.6.1 Who is Billed
- 4.6.2 Multiparty Service
- 4.6.3 Pay Telephone Service
- 4.6.4 Business Service
 - (A) Single Line Service
 - (B) Multiline Service
 - (C) Centrex CO and Centrex CO-like Services
- 4.6.5 Radio Common Carriers
- 4.6.6 Remote Call Forwarding
- 4.6.7 Residence Services
 - (A) Single Line and Multiline Service
 - (B) Reserved for Future Use

End User Access Service Charges are zero rated in the Intrastate jurisdiction.



Issued: November 15, 2001

Effective: December 1, 2001

Issued under the authority of the Michigan Public Service Commission Order dated April 11, 2000, in Case No. U-12265.

By: Bruce C. Reuber, Vice President

EXCEPTIONS TO BORDERLAND COMMUNICATIONS, LLC TARIFF F.C.C. NO. 1 - SECTION 17

17. Rates and Charges

17.1 Carrier Common Line Access Service and Federal Universal Service Charge

17.1.2 End User Access Service Regulations concerning End User Access Service are set forth in 4. Preceding. (A) End User Common Line (EUCL) -Residence

- Individual line or trunk, each \$0.00
 (B) End User Common Line (EUCL) -Single Line Business
 Individual line or trunk, each \$0.00
 (C) End User Common Line (EUCL) -Multiline Business including Centrex CO and CO-Like.
 - Individual line or trunk, each



Issued: November 15, 2001

Effective: December 1, 2001

Issued under the authority of the Michigan Public Service Commission Order dated April 11, 2000, in Case No. U-12265.

\$0.00

EXCEPTIONS TO BORDERLAND COMMUNICATIONS, LLC TARIFF F.C.C. NO. 1 - SECTION 17

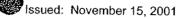
17. Rates and Charges (Cont'd)

17.1 <u>Common Line Access Service and Federal Universal Service Charge</u> (Cont'd)

17.1.3 Federal Universal Service Charge (FUSC)

Regulations concerning the Federal Universal Service Charge are set forth In Section 3.9 preceding. The following rates are effective August 1, 2001.

(A)	Business Centrex Rate - per business Centrex CO	
	and Centrex-CO like line	\$0.00
(B)	ISDN PRI Rate	
	- per arrangement	\$0.00
(C)	Basic Rate	
	- per line, per trunk or	
	per ISDN BRI arrangement	\$0.00
(D)	Special Access Services Revenue Surcharge Factor	Percentage 0.0000%



Effective: December 1, 2001

Issued under the authority of the Michigan Public Service Commission Order dated April 11, 2000, in Case No. U-12265.

By: Bruce C. Reuber, Vice President